AltiVec[™] Technology Programming Interface Manual







DigitalDNA and Mfax are trademarks of Motorola, Inc.

The PowerPC name and the PowerPC logotype are trademarks of International Business Machines Corporation used by Motorola under license from International Business Machines Corporation.

This document contains information on a new product under development. Motorola reserves the right to change or discontinue this product without notice. Information in this document is provided solely to enable system and software implementers to use PowerPC microprocessors. There are no express or implied copyright licenses granted hereunder to design or fabricate PowerPC integrated circuits or integrated circuits based on the information in this document.

Motorola reserves the right to make changes without further notice to any products herein. Motorola makes no warranty, representation or guarantee regarding the suitability of its products for any particular purpose, nor does Motorola assume any liability arising out of the application or use of any product or circuit, and specifically disclaims any and all liability, including without limitation consequential or incidental damages. "Typical" parameters can and do vary in different applications. All operating parameters, including "Typicals" must be validated for each customer application by customer's technical experts. Motorola does not convey any license under its patent rights nor the rights of others. Motorola products are not designed, intended, or authorized for use as components in systems intended for surgical implant into the body, or other applications intended to support or sustain life, or for any other application in which the failure of the Motorola product could create a situation where personal injury or death may occur. Should Buyer purchase or use Motorola products for any such unintended or unauthorized application, Buyer shall indemnify and hold Motorola and its officers, employees, subsidiaries, affiliates, and distributors harmless against all claims, costs, damages, and expenses, and reasonable attorney fees arising out of, directly or indirectly, any claim of personal injury or death associated with such unintended or unauthorized use, even if such claim alleges that Motorola was negligent regarding the design or manufacture of the part. Motorola and Marier are registered trademarks of Motorola, Inc. Motorola, Inc. is an Equal Opportunity/

Motorola Literature Distribution Centers:

USA/EUROPE: Motorola Literature Distribution; P.O. Box 5405; Denver, Colorado 80217; Tel.: 1-800-441-2447 or 1-303-675-2140/
JAPAN: Nippon Motorola Ltd SPD, Strategic Planning Office 4-32-1, Nishi-Gotanda Shinagawa-ku, Tokyo 141, Japan Tel.: 81-3-5487-8488
ASIA/PACIFC: Motorola Semiconductors H.K. Ltd.; 8B Tai Ping Industrial Park, 51 Ting Kok Road, Tai Po, N.T., Hong Kong; Tel.: 852-26629298

Mfax™: RMFAX0@email.sps.mot.com; TOUCHTONE 1-602-244-6609; US & Canada ONLY (800) 774-1848;

World Wide Web Address: http://sps.motorola.com/mfax

INTERNET: http://motorola.com/sps

Technical Information: Motorola Inc. SPS Customer Support Center 1-800-521-6274; electronic mail address: crc@wmkmail.sps.mot.com.

Document Comments: FAX (512) 895-2638, Attn: RISC Applications Engineering.

World Wide Web Addresses: http://www.mot.com/PowerPC

http://www.mot.com/netcomm http://www.mot.com/HPESD

2

High-Level Language Interface

3

Application Binary Interface

1

AltiVec Operations and Predicates

AltiVec Instruction Set/Operations/Predicates Cross-Reference

Glossary of Terms and Abbreviations GLO

Index IND

- 4 Overview
- 2 High-Level Language Interface
- 3 Application Binary Interface
- 4 AltiVec Operations and Predicates
 - AltiVec Instruction Set/Operations/Predicates Cross-Reference
- **GLO** Glossary of Terms and Abbreviations
- IND Index

CONTENTS

Paragraph Number	Title	Page Number
	Audience	xvi
	Organization	xvi
	Suggested Reading	xvii
	PowerPC Documentation	
	General Information	xviii
	Chapter 1 Overview	
1.1	High-Level Language Interface	1-1
1.2	Application Binary Interface (ABI)	
	Chapter 2	
	High-Level Language Interface	
2.1	Data Types	2-1
2.2	New Keywords	
2.2.1	The Keyword and Predefine Method	
2.2.2	The Context Sensitive Keyword Method	
2.3	Alignment	
2.3.1	Alignment of Vector Types	
2.3.2	Alignment of Non-Vector Types	
2.3.3	Alignment of Aggregates and Unions Containing Vector Types	
2.4	Extensions of C/C++ Operators for the New Types	
2.4.1	sizeof()	
2.4.2	Assignment	
2.4.3	Address Operator	
2.4.4	Pointer Arithmetic	
2.4.5	Pointer Dereferencing	
2.4.6 2.5	Type Casting	
2.5.1	New Operators	
2.5.2	Vector Literals and Casts	
2.5.3	Value for Adjusting Pointers	
2.5.4	New Operators Representing AltiVec Operations	
2.6	Programming Interface	
	Chapter 3	
	Application Binary Interface (ABI)	
3.1	Data Representation	
3.2	Register Usage Conventions	3-1

CONTENTS

Paragraph Number	Title	Page Number
3.3	The Stack Frame	3-2
3.3.1	SVR4 ABI and EABI Stack Frame	3-3
3.3.2	Apple Macintosh ABI and AIX ABI Stack Frame	3-5
3.3.3	Vector Register Saving and Restoring Functions	3-7
3.4	Function Calls	3-9
3.4.1	SVR4 ABI and EABI Parameter Passing and Varargs	3-9
3.4.2	Apple Macintosh ABI and AIX ABI Parameter Passing without Va	rargs 3-9
3.4.3	Apple Macintosh ABI and AIX ABI Parameter Passing with Varary	gs 3-10
3.5	malloc(), vec_malloc(), and new	3-10
3.6	setjmp() and longjmp()	3-11
3.7	Debugging Information	
3.8	printf() and scanf() Control Strings	3-12
3.8.1	Output Conversion Specifications	3-12
3.8.2	Input Conversion Specifications	3-14
	Chapter 4	
	AltiVec Operations and Predicates	
4.1	Vector Status and Control Register	4-1
4.2	Byte Ordering	4-3
4.3	Notation and Conventions	4-4
4.4	Generic and Specific AltiVec Operations	4-7
45	AltiVec Predicates	4_133

Appendix A AltiVec Instruction Set/Operation/Predicate Cross-Reference

Glossary of Terms and Abbreviations

Index

Figure Numbe	Title Title	Page Number
3-1	SVR4 ABI and EABI Stack Frame	
3-2	Apple Macintosh ABI and AIX ABI Stack Frame	3-5
4-1	Vector Status and Control Register (VSCR)	4-1
4-2	VSCR Moved to a Vector Register	
4-3	Big-Endian Byte Ordering for a Vector Register	
4-4	Operation Description Format	
4-5	Absolute Value of Sixteen Integer Elements (8-bit)	
4-6	Absolute Value of Eight Integer Elements (16-bit)	
4-7	Absolute Value of Four Integer Elements (32-bit)	4-9
4-8	Absolute Value of Four Floating-Point Elements (32-bit)	
4-9	Saturated Absolute Value of Sixteen Integer Elements (8-bit)	
4-10	Saturated Absolute Value of Eight Integer Elements (16-bit)	
4-11	Saturated Absolute Value of Four Integer Elements (32-bit)	
4-12	Add Sixteen Integer Elements (8-bit)	
4-13	Add Eight Integer Elements (16-bit)	
4-14	Add Four Integer Elements (32-bit)	4-13
4-15	Add Four Floating-Point Elements (32-bit)	
4-16	Carryout of Four Unsigned Integer Adds (32-bit)	
4-17	Add Saturating Sixteen Integer Elements (8-bit)	
4-18	Add Saturating Eight Integer Elements (16-bit)	
4-19	Add Saturating Four Integer Elements (32-bit)	4-17
4-20	Logical Bit-Wise AND	
4-21	Logical Bit-Wise AND with Complement	
4-22	Average Sixteen Integer Elements (8-bit)	
4-23	Average Eight Integer Elements (16-bit)	
4-24	Average Four Integer Elements (32-bit)	
4-25	Round to Plus Infinity of Four Floating-Point Integer Elements (32-Bit)	
4-26	Compare Bounds of Four Floating-Point Elements (32-Bit)	
4-27	Compare Equal of Sixteen Integer Elements (8-bits)	
4-28	Compare Equal of Eight Integer Elements (16-Bit)	
4-29	Compare Equal of Four Integer Elements (32-Bit)	
4-30	Compare Equal of Four Floating-Point Elements (32-Bit)	
4-31	$Compare\ Greater-Than-or-Equal\ of\ Four\ Floating-Point\ Elements\ (32-Bit).$	
4-32	Compare Greater-Than of Sixteen Integer Elements (8-bits)	
4-33	Compare Greater-Than of Eight Integer Elements (16-Bit)	
4-34	Compare Greater-Than of Four Integer Elements (32-Bit)	
4-35	Compare Greater-Than of Four Floating-Point Elements (32-Bit)	
4-36	Compare Less-Than-or-Equal of Four Floating-Point Elements (32-Bit)	
4-37	Compare Less-Than of Sixteen Integer Elements (8-bits)	
4-38	Compare Less-Than of Eight Integer Elements (16-Bit)	
4-39	Compare Less-Than of Four Integer Elements (32-Bit)	
4-40	Compare Less-Than of Four Floating-Point Elements (32-Bit)	
4-41	$Convert\ Four\ Integer\ Elements\ to\ Four\ Floating-Point\ Elements\ (32-Bit)\dots$	4-33

Figure Number	r Title	Page Number
4-42	Convert Four Floating-Point Elements to Four Saturated Signed Integer	
	Elements (32-Bit)	4-34
4-43	Convert Four Floating-Point Elements to Four Saturated Unsigned Integer	
	Elements (32-Bit)	4-35
4-44	Format of b Type (32-bit)	4-38
4-45	Format of b Type (64-bit)	4-38
4-46	Format of b Type (32-bit)	4-40
4-47	Format of b Type (64-bit)	4-40
4-48	Format of b Type (32-bit)	4-42
4-49	Format of b Type (64-bit)	4-42
4-50	Format of b Type (32-bit)	4-44
4-51	Format of b Type (64-bit)	4-44
4-52	2 Raised to the Exponent Estimate Floating-Point for Four Floating-Point	
	Elements (32-Bit)	4-46
4-53	Round to Minus Infinity of Four Floating-Point Integer Elements (32-Bit)	4-47
4-54	Vector Load Indexed Operation	4-48
4-55	Vector Load Element Indexed Operation	4-50
4-56	Vector Load Indexed LRU Operation	4-51
4-57	Log2 Estimate Floating-Point for Four Floating-Point Elements (32-Bit)	4-53
4-58	Multiply-Add Four Floating-Point Elements (32-Bit)	4-56
4-59	Multiply-Add Four Floating-Point Elements (32-Bit)	4-57
4-60	Maximum of Sixteen Integer Elements (8-Bit)	4-58
4-61	Maximum of Eight Integer Elements (16-bit)	4-59
4-62	Maximum of Four Integer Elements (32-bit)	4-59
4-63	Maximum of Four Floating-Point Elements (32-bit)	4-60
4-64	Merge Eight High-Order Elements (8-Bit)	4-61
4-65	Merge Four High-Order Elements (16-bit)	4-62
4-66	Merge Two High-Order Elements (32-bit)	4-62
4-67	Merge Eight Low-Order Elements (8-Bit)	4-63
4-68	Merge Four Low-Order Elements (16-bit)	4-64
4-69	Merge Two Low-Order Elements (32-bit)	4-64
4-70	Vector Move from VSCR	4-65
4-71	Minimum of Sixteen Integer Elements (8-Bit)	4-66
4-72	Minimum of Eight Integer Elements (16-bit)	4-67
4-73	Minimum of Four Integer Elements (32-bit)	4-67
4-74	Minimum of Four Floating-Point Elements (32-bit)	4-68
4-75	Multiply-Add of Eight Integer Elements (16-Bit)	4-69
4-76	Multiply-Add of Eight Integer Elements (16-Bit)	4-70
4-77	Multiply Sum of Sixteen Integer Elements (8-Bit)	
4-78	Multiply Sum of Eight Integer Elements (16-Bit)	
4-79	Multiply-Sum of Integer Elements (16-Bit to 32-Bit)	4-73
4-80	Vector Move to VSCR	
4-81	Even Multiply of Eight Integer Elements (8-Bit)	4-75

Figure Numbe	r Title	Page Number
4-82	Even Multiply of Four Integer Elements (16-Bit)	4-75
4-83	Odd Multiply of Eight Integer Elements (8-Bit)	
4-84	Odd Multiply of Four Integer Elements (16-Bit)	4-76
4-85	Negative Multiply-Subtract of Four Floating-Point Elements (32-Bit)	4-77
4-86	Logical Bit-Wise NOR	4-78
4-87	Logical Bit-Wise OR	
4-88	Pack Sixteen Unsigned Integer Elements (16-Bit) to Sixteen Unsigned Integer Elements (8-Bit)	
4-89	Pack Eight Unsigned Integer Elements (32-Bit) to Eight Unsigned Integer	
4.00	Elements (16-Bit)	
4-90	Pack Eight Pixel Elements (32-Bit) to Eight Elements (16-Bit)	
4-91	Pack Sixteen Integer Elements (16-Bit) to Sixteen Integer Elements (8-Bit)	
4-92	Pack Eight Integer Elements (32-Bit) to Eight Integer Elements (16-Bit)	4-82
4-93	Pack Sixteen Integer Elements (16-Bit) to Sixteen Unsigned Integer Elements (8-Bit)	4-83
4-94	Pack Eight Integer Elements (32-Bit) to Eight Unsigned Integer	
	Elements (16-Bit)	
4-95	Permute Sixteen Integer Elements (8-Bit)	
4-96	Reciprocal Estimate of Four Floating-Point Elements (32-Bit)	
4-97	Left Rotate of Sixteen Integer Elements (8-Bit)	
4-98	Left Rotate of Eight Integer Elements (16-bit)	
4-99	Left Rotate of Four Integer Elements (32-bit)	
4-100	Round to Nearest of Four Floating-Point Integer Elements (32-Bit)	
4-101	Reciprocal Square Root Estimate of Four Floating-Point Elements (32-Bit)	
4-102	Bit-Wise Conditional Select of Vector Contents (128-bit)	
4-103	Shift Bits Left in Sixteen Integer Elements (8-Bit)	
4-104	Shift Bits Left in Eight Integer Elements (16-bit)	4-92
4-105	Shift Bits Left in Four Integer Elements (32-Bit)	
4-106	Bit-Wise Conditional Select of Vector Contents (128-bit)	
4-107	Shift Bits Left in Vector (128-Bit)	
4-108	Left Byte Shift of Vector (128-Bit)	
4-109	Copy Contents to Sixteen Integer Elements (8-Bit)	
4-110	Copy Contents to Eight Elements (16-bit)	
4-111	Copy Contents to Four Integer Elements (32-Bit)	
4-112	Copy Value into Sixteen Signed Integer Elements (8-Bit)	
4-113	Copy Value into Eight Signed Integer Elements (16-Bit)	
4-114	Copy Value into Four Signed Integer Elements (32-Bit)	
4-115	Copy Value into Sixteen Signed Integer Elements (8-Bit)	
4-116	Copy Value into Eight Signed Integer Elements (16-Bit)	
4-117	Copy Value into Four Signed Integer Elements (32-Bit)	
4-118	Shift Bits Right in Sixteen Integer Elements (8-Bit)	
4-119	Shift Bits Right in Eight Integer Elements (16-bit)	
4-120	Shift Bits Right in Four Integer Elements (32-Bit)	4-106

Figure Number	Title	Page Number
4-121	Shift Bits Right in Sixteen Integer Elements (8-Bit)	
4-122	Shift Bits Right in Eight Integer Elements (16-bit)	
4-123	Shift Bits Right in Four Integer Elements (32-Bit)	
4-124	Shift Bits Right in Vector (128-Bit)	
4-125	Right Byte Shift of Vector (128-Bit)	
4-126	Vector Store Indexed	
4-127	Vector Store Element	
4-128	Vector Store Indexed LRU	
4-129	Subtract Sixteen Integer Elements (8-bit)	
4-130	Subtract Eight Integer Elements (16-bit)	
4-131	Subtract Four Integer Elements (32-bit)	
4-132	Subtract Four Floating-Point Elements (32-bit)	
4-133	Carryout of Four Unsigned Integer Subtracts (32-bit)	
4-134	Subtract Saturating Sixteen Integer Elements (8-bit)	
4-135	Subtract Saturating Eight Integer Elements (16-bit)	
4-136	Subtract Saturating Four Integer Elements (32-bit)	
4-137	Four Sums in the Integer Elements (32-Bit)	
4-138	Four Sums in the Integer Elements (32-Bit)	
4-139	Two Saturated Sums in the Four Signed Integer Elements (32-Bit)	
4-140	Saturated Sum of Five Signed Integer Elements (32-Bit)	
4-141	Round-to-Zero of Four Floating-Point Integer Elements (32-Bit)	
4-142	Unpack High-Order Elements (8-Bit) to Elements (16-Bit)	
4-143	Unpack High-Order Pixel Elements (16-Bit) to Elements (32-Bit)	4-129
4-144	Unpack High-Order Signed Integer Elements (16-Bit) to Signed Integer Elements (32-Bit)	
4-145	Unpack Low-Order Elements (8-Bit) to Elements (16-Bit)	4-130
4-146	Unpack Low-Order Pixel Elements (16-Bit) to Elements (32-Bit)	
4-147	Unpack Low-Order Signed Integer Elements (16-Bit) to Signed Integer	
	Elements (32-Bit)	
	Logical Bit-Wise XOR	
4-149	All Equal of Sixteen Integer Elements (8-bits)	
4-150	All Equal of Eight Integer Elements (16-Bit)	4-135
4-151	All Equal of Four Integer Elements (32-Bit)	
4-152	All Equal of Four Floating-Point Elements (32-Bit)	
4-153	All Greater Than or Equal of Sixteen Integer Elements (8-bits)	
4-154	All Greater Than or Equal of Eight Integer Elements (16-Bit)	
4-155	All Greater Than or Equal of Four Integer Elements (32-Bit)	
4-156	All Greater Than or Equal of Four Floating-Point Elements (32-Bit)	
4-157	All Greater Than of Sixteen Integer Elements (8-bits)	
4-158	All Greater Than of Eight Integer Elements (16-Bit)	
4-159	All Greater Than of Four Integer Elements (32-Bit)	4-141
4-160	All Greater Than of Four Floating-Point Elements (32-Bit)	
4-161	All in Bounds of Four Floating-Point Elements (32-Bit)	4-143

Figure Number	Title	Page Number
4-162	All Less Than or Equal of Sixteen Integer Elements (8-bits)	4-144
4-163	All Less Than or Equal of Eight Integer Elements (16-Bit)	
4-164	All Less Than or Equal of Four Integer Elements (32-Bit)	4-145
4-165	All Less Than or Equal of Four Floating-Point Elements (32-Bit)	4-146
4-166	All Less Than of Sixteen Integer Elements (8-bits)	4-147
4-167	All Less Than of Eight Integer Elements (16-Bit)	4-148
4-168	All Less Than of Four Integer Elements (32-Bit)	
4-169	All Less Than of Four Floating-Point Elements (32-Bit)	4-149
4-170	All NaN of Four Floating-Point Elements (32-Bit)	
4-171	All Not Equal of Sixteen Integer Elements (8-bits)	
4-172	All Not Equal of Eight Integer Elements (16-Bit)	
4-173	All Not Equal of Four Integer Elements (32-Bit)	
4-174	All Not Equal of Four Floating-Point Elements (32-Bit)	
4-175	All Not Greater Than or Equal of Four Floating-Point Elements (32-Bit)	
4-176	All Not Greater Than of Four Floating-Point Elements (32-Bit)	
4-177	All Not Less Than or Equal of Four Floating-Point Elements (32-Bit)	
4-178	All Not Less Than of Four Floating-Point Elements (32-Bit)	
4-179	All Numeric of Four Floating-Point Elements (32-Bit)	
4-180	Any Equal of Sixteen Integer Elements (8-bits)	
4-181	Any Equal of Eight Integer Elements (16-Bit)	
4-182	Any Equal of Four Integer Elements (32-Bit)	
4-183	Any Equal of Four Floating-Point Elements (32-Bit)	
4-184	Any Greater Than or Equal of Sixteen Integer Elements (8-bits)	4-162
4-185	Any Greater Than or Equal of Eight Integer Elements (16-Bit)	
4-186	Any Greater Than or Equal of Four Integer Elements (32-Bit)	
4-187	Any Greater Than or Equal of Four Floating-Point Elements (32-Bit)	
4-188	Any Greater Than of Sixteen Integer Elements (8-bits)	
4-189	Any Greater Than of Eight Integer Elements (16-Bit)	
4-190	Any Greater Than of Four Integer Elements (32-Bit)	
4-191	Any Greater Than of Four Floating-Point Elements (32-Bit)	
4-192	Any Less Than or Equal of Sixteen Integer Elements (8-bits)	
4-193	Any Less Than or Equal of Eight Integer Elements (16-Bit)	
4-194	Any Less Than or Equal of Four Integer Elements (32-Bit)	
4-195	Any Less Than or Equal of Four Floating-Point Elements (32-Bit)	
4-196	Any Less Than of Sixteen Integer Elements (8-bits)	
4-197	Any Less Than of Eight Integer Elements (16-Bit)	
4-198	Any Less Than of Four Integer Elements (32-Bit)	
4-199	Any Less Than of Four Floating-Point Elements (32-Bit)	
4-200	Any NaN of Four Floating-Point Elements (32-Bit)	
4-201	Any Not Equal of Sixteen Integer Elements (8-bits)	
4-202	Any Not Equal of Eight Integer Elements (16-Bit)	
4-203	Any Not Equal of Four Floring Point Florence (32-Bit)	4-1/6
4-204	Any Not Equal of Four Floating-Point Elements (32-Bit)	4-17/

Figure Number	r Title	Page Number
4-205	Any Not Greater Than or Equal of Four Floating-Point Elements	
	(32-Bit)	4-178
4-206	Any Not Greater Than of Four Floating-Point Elements (32-Bit)	4-179
4-207	Any Not Less Than or Equal of Four Floating-Point Elements (32-Bit)	4-180
4-208	Any Not Less Than of Four Floating-Point Elements (32-Bit)	4-181
4-209	Any Numeric of Four Floating-Point Elements (32-Bit)	4-182
4-210	Any Out of Bounds of Four Floating-Point Elements (32-Bit)	4-183

TABLES

Table Numb	er Title	Page Number
2-1	AltiVec Data Types	2-1
2-2	Vector Literal Format and Description	2-7
2-3	Increment Value for vec_step by Data Type	2-8
3-1	AltiVec Registers	3-1
3-2	Vector Registers Valid Tag Format	3-3
3-3	ABI Specifications for setjmp() and longjmp()	3-11
4-1	VSCR Field Descriptions	
4-2	Notation and Conventions	4-4
4-3	Precedence Rules	4-6
4-4	vec_dss—Vector Data Stream Stop Argument Types	4-36
4-5	vec_dst—Vector Data Stream Touch Argument Types	4-39
4-6	vec_dstst—Vector Data Stream for Touch Store Argument Types	4-41
4-7	vec_dststt-Vector Data Stream Touch for Store Transient Argument Types	s 4-43
4-8	vec_dstt-Vector Data Stream Touch Transient Argument Types	4-45
4-9	vec_ld—Load Vector Indexed Argument Types	4-49
4-10	vec_lde(a,b)—Vector Load Element Indexed Argument Types	4-50
4-11	vec_ldl—Vector Load Indexed LRU Argument Types	4-52
4-12	vec_lvsl—Load Vector for Shift Left Argument Types	4-54
4-13	vec_lvsr—Vector Load for Shift Right Argument Types	
4-14	Vector Move from Vector Status and Control Registers Argument Type and	l
	Mapping	
4-15	vec_mtvscr-Vector Move to Vector Status and Control Register Argumen	t Types 4-74
4-16	Special Value Results of Reciprocal Estimates	4-85
4-17	Special Value Results of Reciprocal Square Root Estimates	4-89
4-18	vec_st—Vector Store Indexed Argument Types	
4-19	vec_stl—Vector Store Index Argument Types	
A-1	Instructions to Operations/Predicates Cross-Reference	
A-2	Operations to Instructions Cross-Reference	A-7
A-3	Predicate to Instruction Cross-Reference	A-14

TABLES

Table Page Number Title Number

About This Book

The primary objective of this manual is to help programmers to provide software that is compatible across the family of PowerPCTM processors using AltiVecTM technology.

To locate any published errata or updates for this document, refer to the website at http://www.mot.com/SPS/PowerPC/.

This book is one of two that discuss the AltiVec architecture, the two books are:

- AltiVec: The Programming Interface Manual (AltiVec PIM) is used as a reference guide for high-level programmers. The AltiVec PIM provides a mechanism for programmers to access AltiVec functionality from programming languages such as C and C++. The AltiVec PIM defines a programming model for use with the AltiVec instruction set extension to the PowerPC architecture.
- AltiVec: The Programming Environments Manual (AltiVec PEM) is used as a reference guide for assembler programmers. The AltiVec PEM provides a description for each instruction that includes the instruction format, an individualized legend that provides such information as the level(s) of the PowerPC architecture in which the instruction may be found, the privilege level of the instruction, and figures to help in understanding how the instruction works.

It is beyond the scope of this manual to describe individual AltiVec technology implementations on PowerPC processors. It must be kept in mind that each PowerPC processor is unique in its implementation of the AltiVec technology.

The information in this book is subject to change without notice, as described in the disclaimers on the title page of this book. As with any technical documentation, it is the readers' responsibility to be sure they are using the most recent version of the documentation. For more information, contact your sales representative or visit our website at: http://www.mot.com/SPS/PowerPC/.

MOTOROLA About This Book xv

Audience

This manual is intended for system software and application programmers who want to develop products using the AltiVec technology extension to the PowerPC processors in general. It is assumed that the reader understands operating systems, microprocessor system design, the basic principles of RISC processing, and the AltiVec Instruction Set.

Organization

Following is a summary and a brief description of the major sections of this manual:

- Chapter 1, "Overview," is useful for those who want a general understanding of what the programming model defines in the AltiVec technology.
- Chapter 2, "High-Level Language Interface," is useful for software engineers who need to understand how to access AltiVec functionality from high level languages such as C and C++.
- Chapter 3, "Application Binary Interface (ABI)," describes AltiVec extensions for System V Application Binary Interface PowerPC Processor Supplement (SVR4 ABI), the PowerPC Embedded Application Binary Interface (EABI), Appendix A of The PowerPC Compiler Writer's Guide (AIX ABI), and the Apple Macintosh ABI.
- Chapter 4, "AltiVec Operations and Predicates," alphabetically defines the AltiVec operations and predicates. Each AltiVec operation and predicate description includes a pseudocode functional description and figures illustrating that function, a valid set of argument types for that AltiVec operation or predicate, the result type for that set of argument types, and the specific AltiVec instruction generated for that set of arguments.
- Appendix A, "AltiVec Instruction Set/Operation/Predicate Cross-Reference," cross-references the AltiVec instruction set, operations, and predicates by functionality.
- This manual also includes a glossary and an index.

Suggested Reading

This section lists additional reading that provides background for the information in this manual as well as general information about the AltiVec technology and PowerPC architecture.

PowerPC Documentation

The PowerPC documentation is organized in the following types of documents:

- User's manuals—These books provide details about individual PowerPC implementations and are intended to be used in conjunction with *PowerPC Microprocessor Family: The Programming Environments Manual.*
- PowerPC Microprocessor Family: The Programming Environments, Rev. 1 provides information about resources defined by the PowerPC architecture that are common to PowerPC processors. This document describes both the 64- and 32-bit portions of the architecture.
 - MPCFPE/AD (Motorola order #)
- Implementation Variances Relative to Rev. 1 of The Programming Environments
 Manual is available via the world-wide web at http://www.mot.com/SPS/PowerPC/.
- Addenda/errata to user's manuals—Because some processors have follow-on parts
 an addendum is provided that describes the additional features and changes to
 functionality of the follow-on part. These addenda are intended for use with the
 corresponding user's manuals.
- Hardware specifications—Hardware specifications provide specific data regarding bus timing, signal behavior, and AC, DC, and thermal characteristics, as well as other design considerations for each PowerPC implementation.
- Technical Summaries—Each PowerPC implementation has a technical summary that provides an overview of its features. This document is roughly the equivalent to the overview (Chapter 1) of an implementation's user's manual.
- PowerPC Microprocessor Family: The Programmer's Reference Guide: MPCPRG/D (Motorola order #) is a concise reference that includes the register summary, memory control model, exception vectors, and the PowerPC instruction set.
- PowerPC Microprocessor Family: The Programmer's Pocket Reference Guide: MPCPRGREF/D (Motorola order #): This foldout card provides an overview of the PowerPC registers, instructions, and exceptions for 32-bit implementations.
- Application notes—These short documents contain useful information about specific design issues useful to programmers and engineers working with PowerPC processors (available via the worldwide web at http://www.mot.com/SPS/PowerPC/).
- Documentation for support chips

MOTOROLA About This Book xviii

Additional literature on AltiVec technology and PowerPC implementations is being released as new processors become available. For a current list of AltiVec technology and PowerPC documentation, refer to the website at http://www.mot.com/SPS/PowerPC/.

General Information

The following documentation provides useful information about the PowerPC architecture and computer architecture in general:

- The following books are available from the Morgan-Kaufmann Publishers, 340 Pine Street, Sixth Floor, San Francisco, CA 94104; Tel. (800) 745-7323 (U.S.A.), (415) 392-2665 (International); internet address: mkp@mkp.com.
 - The PowerPC Architecture: A Specification for a New Family of RISC Processors, Second Edition, by International Business Machines, Inc.
 - Updates to the architecture specification are accessible via the world-wide web at http://www.austin.ibm.com/tech/ppc-chg.html.
 - PowerPC Microprocessor Common Hardware Reference Platform: A System Architecture, by Apple Computer, Inc., International Business Machines, Inc., and Motorola, Inc.
 - Macintosh Technology in the Common Hardware Reference Platform, by Apple Computer, Inc.
 - Computer Organization and Design, by David A. Patterson and John L. Hennessy.
 - Computer Architecture: A Quantitative Approach, Second Edition, by John L. Hennessy and David A. Patterson.
- *PowerPC Programming for Intel Programmers*, by Kip McClanahan; IDG Books Worldwide, Inc., 919 East Hillsdale Boulevard, Suite 400, Foster City, CA, 94404; Tel. (800) 434-3422 (U.S.A.), (415) 655-3022 (International).

Chapter 1 Overview

This document defines a programming model for use with the AltiVec instruction set extension to the PowerPC architecture. There are three types of programming interfaces described in this document:

- A high-level language interface, intended for use within programming languages such as C or C++
- An application binary interface (ABI) defining low-level coding conventions
- An assembly language interface

Although a higher-level application programming interface (API) such as mediaLib is intended for use with AltiVec, such a specification is not addressed by this document. For further details on mediaLib see the AltiVec website at: http://www.mot.com/SPS/PowerPC/AltiVec.

An AltiVec-enabled compiler implementing the model described in this document predefines the value __vec__ as the decimal integer 10205.

1.1 High-Level Language Interface

The high-level language interface for AltiVec is a way for programmer to be able to use the AltiVec technology from programming languages such as C and C++. It describes fundamental data type for the AltiVec programming model. Details of this interface are described in Chapter 2, "High-Level Language Interface."

1.2 Application Binary Interface (ABI)

The AltiVec Programming Model extends the existing PowerPC ABIs and the extension is independent of the endian mode. The ABI reviews what the data types are and what the register usage conventions are for vector register files. The ABI also discusses how to set up the stack frame. The vector register save and restore functions are included in the ABI section to advocate uniformity among compilers on the method used in saving and restoring vector registers.

The Programming Interface Manual provides the valid set of argument types for specific AltiVec operations and predicates as well as the specific AltiVec instruction(s) generated for that set of arguments. The AltiVec operations and predicates are organized alphabetically in Chapter 4, "AltiVec Operations and Predicates."

Chapter 2 High-Level Language Interface

The AltiVec high-level language interface:

- Provides an efficient and expressive mechanism for programmers to access AltiVec functionality from programming languages such as C and C++.
 - Note: Access to AltiVec functionality from Java applications is not currently addressed by this specification, but will likely be addressed through a higher level API such as mediaLib.
- Defines a minimal set of language extensions that clearly describes the intent of the programmer while minimizing the impact on existing PowerPC compilers and development tools.
- Defines a minimal set of library extensions needed to support AltiVec functionality.

2.1 Data Types

The AltiVec programming model introduces a set of fundamental data types, as described in Table 2-1

Table 2-1. AltiVec Data Types

New C/C++ Type	Interpretation of Contents	Components Represent Values
vector unsigned char	16 unsigned char	0255
vector signed char	16 signed char	-128127
vector bool char	16 unsigned char	0(F), 255 (T)
vector unsigned short	8 unsigned short	065536
vector unsigned short int	o unsigned short	003330
vector signed short	8 signed short	-3276832767
vector signed short int	o signed short	-3210032101
vector bool short	8 unsigned short	0 (F), 65535 (T)
vector bool short int	o unagned anort	0 (1), 03333 (1)
vector unsigned int		
vector unsigned long*	4 unsigned int	02 ³² - 1
vector unsigned long int*		

New C/C++ Type Interpretation of Contents **Components Represent Values** vector signed int -2³¹ 2³¹-1 vector signed long* 4 signed int vector signed long int* vector bool int 0 (F), 2³² - 1 (T) vector bool long* 4 unsigned int vector bool long int* vector float 4 float IEEE-754 values vector pixel 8 unsigned short 1/5/5/5 pixel

Table 2-1. AltiVec Data Types (Continued)

In illustrations where an algorithm could apply to multiple types, vec_data represents any one of these types. Introducing fundamental types permits the compiler to provide stronger type checking and supports overloaded operations on vector types.

2.2 New Keywords

The model introduces new uses for the following five identifiers:

- · vector
- · vector
- · pixel
- · pixel
- bool

as simple type specifier keywords. Among the type specifiers used in a declaration, the vector type specifier must occur first. As in C and C++, the remaining type specifiers may be freely intermixed in any order, possibly with other declaration specifiers. The syntax does not allow the use of a typedef name as a type specifier. For example, the following is not allowed:

```
typedef signed short int16;
vector int16 data;
```

These new uses may conflict with their existing use in C and C++. There are two methods that may be used to deal with this conflict. An implementation of the AltiVec programming model may choose either method.

2.2.1 The Keyword and Predefine Method

In this method, __vector, __pixel, and bool are added as keywords while vector and pixel are predefined macros. bool is already a keyword in C++. To allow its use in C as a keyword, it is treated the same as it is in C++. This means that the C language is extended to allow bool alone as a set of type specifiers. Typically, this type will map to int. To

^{*}The vector types with the long keyword are deprecated and will be eliminated in a future version of this document.

accommodate a conflict with other uses of the identifiers vector and pixel, the user can either #undef or use a command line option to remove the predefines.

2.2.2 The Context Sensitive Keyword Method

In this method, __vector and __pixel are added as keywords without regard to context while the new uses of vector, pixel, and bool are keywords only in the context of a type. Since vector must be first among the type specifiers, it can be recognized as a type specifier when a type identifier is being scanned. The new uses of pixel and bool occur after vector has been recognized. In all other contexts, vector, pixel, and bool are not reserved. This avoids conflicts such as class vector, typedef int bool, and allows the use of vector, pixel, and bool as identifiers for other uses.

2.3 Alignment

The following paragraphs described AltiVec alignment requirements. When working with vector data, the programmer must be aware of these alignment issues. Because the AltiVec technology does not generate exceptions, the programmer must determine whether and when vector data becomes unaligned.

2.3.1 Alignment of Vector Types

A defined data item of any vector data type in memory is always aligned on a 16-byte boundary. A pointer to any vector data type always points to a 16-byte boundary. The compiler is responsible for aligning vector data types on 16-byte boundaries. Given that vector data is correctly aligned, a program is incorrect if it attempts to dereference a pointer to a vector type if the pointer does not contain a 16-byte aligned address. In the AltiVec architecture, an unaligned load/store does not cause an alignment exception that might lead to (slow) loading of the bytes at the given address. Instead, the low-order bits of the address are quietly ignored.

2.3.2 Alignment of Non-Vector Types

An array of components to be loaded into vector registers need not be aligned, but will have to be accessed with attention to its alignment. Typically, this is accomplished using either the Load Vector for Shift Right, vec_lvsr(), or Load Vector for Shift Left, vec_lvsl(), operation and the Vector Permute, vec_perm(), operation.

2.3.3 Alignment of Aggregates and Unions Containing Vector Types

Aggregates (structures and arrays) and unions containing vector types must be aligned on 16-byte boundaries and their internal organization padded, if necessary, so that each internal vector type is aligned on a 16-byte boundary. This is an extension to all ABIs (AIX, Apple, SVR4, and EABI).

2.4 Extensions of C/C++ Operators for the New Types

Most C/C++ operators do not permit any of their arguments to be one of the new types. Let a and b be vector types and p be a pointer to a vector type. The normal C/C++ operators are extended to include the following operations.

2.4.1 sizeof()

The operations sizeof(a) and sizeof(*p) return 16.

2.4.2 Assignment

If either the left hand side or right hand side of an expression has a vector type, then both sides of the expression must be of the same vector type. Thus, the expression $\mathbf{a} = \mathbf{b}$ is valid and represents assignment if \mathbf{a} and \mathbf{b} are of the same vector type (or if neither is a vector type). Otherwise, the expression is invalid and must be signaled as an error by the compiler.

2.4.3 Address Operator

The operation &a is valid if a is a vector type. The result of the operation is a pointer to a.

2.4.4 Pointer Arithmetic

The usual pointer arithmetic can be performed on p. In particular, p+1 is a pointer to the next vector after p.

2.4.5 Pointer Dereferencing

If p is a pointer to a vector type, *p implies either a 128-bit vector load from the address obtained by clearing the low order bits of p, equivalent to the instruction vec_ld(0, p) or a 128-bit vector store to that address equivalent to the instruction vec_st(0, p). If it is desired to mark the data accessed as least-recently-used (LRU), the explicit instruction vec_ldl(0,p) or vec_stl(0, p) must be used.

Dereferencing a pointer to a non-vector type produces the standard behavior of either a load or a copy of the corresponding type.

```
Accessing of unaligned memory must be carried out explicitly by a vec_ld(int, type *) operation, a vec_ldl(int, type *) operation, a vec_st(int, type *) operation.
```

2.4.6 Type Casting

Pointers to old and new types may be cast back and forth to each other. Casting a pointer to a new type represents an unchecked assertion that the address is 16-byte aligned. Some new operators are provided to provide the equivalence of casts and data initialization.

Casts from one vector type to another are provided by normal C casts. These should not be needed frequently if the overloaded forms of operators are used. None of the casts performs a conversion; the bit pattern of the result is the same as the bit pattern of the argument that is cast.

- · (vector signed char) vec data
- · (vector signed short) vec_data
- · (vector signed int) vec data
- · (vector unsigned char) vec data
- · (vector unsigned short) vec data
- · (vector unsigned int) vec data
- · (vector bool char) vec data
- · (vector bool short) vec data
- · (vector bool int) vec data
- · (vector float) vec data
- · (vector pixel) vec_data

Casts between vector types and scalar types are illegal. To copy data between these types, us the vec_lde() or vec_ste() operations. An alternative is to use a union consisting of a vector type and an equivalent array of the scalar type and copy the data using the union.

2.5 New Operators

New operators are introduced to construct vector literals, adjust pointers, and allow full access to the functionality provided by the AltiVec architecture.

2.5.1 Vector Literals

A vector literal is written as a parenthesized vector type followed by a parenthesized set of constant expressions. Vector literals may be used either in initialization statements or as constants in executable statements. Table 2-2 lists the formats and descriptions of the vector literals. For each, the compiler generates code that either computes or loads the values into the register.

Table 2-2. Vector Literal Format and Description

Notation	Represents
(vector unsigned char) (unsigned int)	A set of 16 unsigned 8-bit quantities which all have the value specified by the integer.
(vector unsigned char) (unsigned int,, unsigned int)	A set of 16 unsigned 8-bit quantities specified by the 16 integers.
(vector signed char) (int)	A set of 16 signed 8-bit quantities that all have the value specified by the integer.
(vector signed char) (int,, int)	A set of 16 signed 8-bit quantities specified by the 16 integers.
(vector unsigned short) (unsigned int)	A set of eight unsigned 16-bit quantities which all have the value specified by the unsigned integer.
(vector unsigned short) (unsigned int,, unsigned int)	A set of eight unsigned 16-bit quantities specified by the eight unsigned integers.
(vector signed short) (int)	A set of eight signed 16-bit quantities which all have the value specified by the integer.
(vector signed short) (int,, int)	A set of eight signed 16-bit quantities specified by the eight integers.
(vector unsigned int) (unsigned int)	A set of four unsigned 32-bit quantities which all have the value specified by the unsigned integer.
(vector unsigned int) (unsigned int,, unsigned int)	A set of four unsigned 32-bit quantities specified by the four unsigned integers.
(vector signed int) (int)	A set of four signed 32-bit quantities which all have the value specified by the integer.
(vector signed int) (int,, int)	A set of four signed 32-bit quantities specified by the 4 integers.
(vector float) (float)	A set of four floating-point quantities which all have the value specified by the floating-point value.
(vector float) (float,, float)	A set of four floating-point quantities which all have the value specified by the four floating-point values.

2.5.2 Vector Literals and Casts

The combination of vector casts and vector literals can complicate some parsers. An implementation is not required to support the cast to a vector type of a vector cast or vector literal when the operand of the cast is not a parenthesized expression. For example, the programmer may write the following:

```
(vector unsigned char)((vector unsigned int)(1, 2, 3, 4))
(vector signed char)((vector unsigned short) variable)
```

The similar expressions below without the parenthesized expression may not be used in a conforming application

```
(vector unsigned char)(vector unsigned int)(1, 2, 3, 4) (vector signed char)(vector unsigned short) variable
```

2.5.3 Value for Adjusting Pointers

At compile time, the vec_step(vec_data) produces the integer value representing the amount by which a pointer to a component of an AltiVec data should increment to cause a pointer increment to increment by 16 bytes. For example, a vector unsigned short data type is considered to contain eight unsigned 2-byte values. A pointer to unsigned 2-byte values used to stream through an array of unsigned 2-byte values by a full vector at a time should increment by vec_step(vector unsigned short) = 8. Table 2-3 provides a summary of the values by data type.

Table 2-3. Increment Value for vec_step by Data Type

vec_step Expression	Value
vec_step(vector unsigned char) vec_step(vector signed char) vec_step(vector bool char)	16
vec_step(vector unsigned short) vec_step(vector signed short) vec_step(vector bool short)	8
vec_step(vector unsigned int) vec_step(vector signed int) vec_step(vector bool int)	4
vec_step(vector pixel)	8
vec_step(vector float)	4

2.5.4 New Operators Representing AltiVec Operations

New operators are introduced to allow full access to the functionality provided by the AltiVec architecture. The new operators are represented in the programming language by language structures that parse like function calls. The names associated with these operations are all prefixed with vec_. The appearance of one of these forms can indicate the following:

- A generic AltiVec operation, like vec_add()
- A specific AltiVec operation, like vec_addubm()
- A predicate computed from a AltiVec operation like $vec_all_eq()$
- Loading of a vector of components, as discussed in Section 2.5.1, "Vector Literals"

Each AltiVec operator takes a list of arguments that represent the input operands. The order of the operands is prescribed in the architecture specification and includes a returned result (possibly void).

The programming model restricts the operand types permitted for each AltiVec operation, whether specific or generic. The programmer may override this constraint by explicitly casting arguments to permissible types.

Programming Interface

For a specific operation, the operand types determine whether the operation is acceptable within the programming model and the type of the result. For example, vec_vaddubm(vector signed char, vector signed char) is acceptable in the programming model because it represents a reasonable way to do modular addition with signed bytes, while vec_vaddubs(vector signed char, vector signed char) and vec_vaddubh(vector signed char, vector signed char) are not acceptable. If permitted, the former operation would produce a result in which saturation treats the operands as unsigned; the latter operation would produce a result in which adjacent pairs of signed bytes are treated as signed halfwords.

For a generic operation, the operand types are used to determine whether the operation is acceptable, to select a particular operation according to the types of the arguments, and to determine the type of the result. For example, vec_add(vector signed char, vector signed char) will map onto vec_vaddubm() and return a result of type vector signed char, while vec_add(vector unsigned short, vector unsigned short) maps onto vec vadduhm() and return a result of type vector unsigned short.

The AltiVec operations that set condition register CR6 (i.e., the compare dot instructions) are treated somewhat differently in the programming model. The programmer can not access specific register names. Instead of directly specifying a compare dot instruction, the programmer makes reference to a predicate that returns an integer value derived from the result of a compare dot instruction. As in C, this value may be used directly as a value (1 is true, 0 is false) or as a condition for branching. It is expected that the compiler will produce the minimum code needed to use the condition. Predicates begin with vec all or vec any. Either the true or false state of any bit that can be set by a compare dot instruction has a predicate. For example, vec all gt(x,y) tests the true value of bit 24 of the CR after executing some vempqt. instruction. To complete the coverage by predicates, additional predicates exercise compare dot instructions with reversed or duplicated arguments. As examples, vec all lt(x,y) performs a vcmpqtx.(y,x), vec all nan(x) is mapped onto vcmpeqfp. (x,x). If the programmer wishes to have both the result of the compare dot instruction as returned in the vector register and the value of CR6, the programmer specifies two operations. The compiler's job is to determine that these can be merged. The AltiVec operations and predicates are listed in Chapter 4, "AltiVec Operations and Predicates".

2.6 Programming Interface

This document does not prohibit or require an implementation to provide any set of include files or #pragma preprocessor commands. If an implementation requires that an include file be used prior to the use of the syntax described in this document, it is suggested that the include file be named <altivec.h>. If an implementation supports #pragma preprocessor commands, it is suggested that it provide __ALTIVEC__ as a predefined macro with a nonzero value. A suggested preprocessor command set includes the following:

#pragma altivec codegen on | off

When this pragma is on, the compiler may use AltiVec instructions. When you set this pragma off, the altivec model pragma is also set to off.

#pragma altivec_model on | off

When this pragma is on, the compiler accepts the syntax specified in this document, and the altivec codegen pragma is also set to on.

#pragma altivec vrsave on | off | allon

When this pragma is on, the compiler maintains the VRSAVE register. With allon selected, the compiler changes the VRSAVE register to have all bits set. It is combined with #pragma altivec_vrsave off by having a parent function do the work once of setting the value of the VRSAVE register with #pragma altivec_vrsave allon and the function it calls uses the setting #pragma altivec vrsave off.

Programming Interface

Chapter 3 Application Binary Interface (ABI)

Note: The ABI extensions described herein for embedded applications are still under review by the PowerPC EABI industry working group, and may be subject to change. Modifications, if any, will be highlighted in future revisions of this document.

The AltiVec programming model extends the existing PowerPC ABIs. This chapter specifies extensions to the System V Application Binary Interface PowerPC Processor Supplement (SVR4 ABI), the PowerPC Embedded Application Binary Interface (EABI), Appendix A of The PowerPC Compiler Writer's Guide (AIX ABI), and the Apple Macintosh ABI. The SVR4 ABI and EABI specifications define both a Big-Endian ABI and a Little-Endian ABI. This extension is independent of the endian mode.

3.1 Data Representation

The vector data types are 16-bytes long and 16-byte aligned. All ABIs are extended similarly. Aggregates (structures and arrays) and unions containing vector types must be aligned on 16-byte boundaries and their internal organization padded, if necessary, so that each internal vector type is aligned on a 16-byte boundary. The Apple ABI and AIX ABI specify a maximum alignment for aggregates and unions of 4-bytes; the EABI specifies a maximum alignment of 8-bytes. Increasing the alignment to 16-bytes creates the opportunity for padding or holes in the parameter lists involving these aggregates described in Section 3.4.2, "Apple Macintosh ABI and AIX ABI Parameter Passing without Varargs."

3.2 Register Usage Conventions

The register usage conventions for the vector register file are defined as follows:

Register	Intended use	Behavior across call sites
v0–v1	General use	Volatile (Caller save)
v2-v13	Parameters, general	Volatile (Caller save)
v14–v19	General	Volatile (Caller save)
v20-v31	General	Non-volatile (Callee save)

Table 3-1. AltiVec Registers

Table 3-1. AltiVec Registers

Register	Intended use	Behavior across call sites
VRSAVE	Special, see Section 3.3, "The Stack Frame	Non-volatile (Callee save)

The VRSAVE special purpose register (SPR256, named vrsave in assembly instructions) is used to inform the operating system which vector registers (VRs) need to be saved and reloaded across context switches. Bit n of this register is set to 1 if vector register vn needs to be saved and restored across a context switch. Otherwise, the operating system may return that register with any value that does not violate security after a context switch. The most significant bit in the 32-bit word is bit 0.

The EABI does not use VRSAVE for any special purpose, but VRSAVE is a non-volatile register.

3.3 The Stack Frame

The stack pointer maintains 16-byte alignment in the SVR4 ABI and the AIX ABI and 8-byte alignment in the EABI and the Apple Macintosh ABI and AIX ABI. It is not necessary to align the stack dynamically in either the SVR4 ABI or the AIX ABI, however, the alignment padding space is specified for both. The additions to the stack frame are the vector register save area, the vrsave word, and the alignment padding space to dynamically align the stack to a quadword boundary.

The following additional requirements apply to the stack frame:

- Before a function changes the value of vrsave, it shall save the value of VRSAVE at the time of entry to the function in the vrsave word.
- The alignment padding space shall be either 0, 4, 8, or 12 bytes long so that the address of the vector register save area (and subsequent stack locations) are quadword aligned.
- If the code establishing the stack frame dynamically aligns the stack pointer, it shall update the stack pointer atomically with an stwux instruction. The code may assume the stack pointer on entry is aligned on an 8-byte boundary.
- Before a function changes the value in any non-volatile vector register, vn, it shall save the value in vn in the word in the vector register save area 16*(32–n) bytes before the low-addressed end of the alignment padding space.
- Local variables of a vector data type which need to be saved to memory will be placed on the stack frame on a 16-byte alignment boundary in the same stack frame region used for local variables of other types.

SP in the figures denotes the stack pointer (general purpose register r1) of the called function after it has executed code establishing its stack frame.

3.3.1 SVR4 ABI and EABI Stack Frame

The size of the vector register save area and the presence of the VRSAVE word may vary within a function and are determined by a new registers valid tag. Note: In the SVR4 ABI, the registers valid tag is the most general way to describe a stack frame. It is associated with a frame or frame valid tag. Figure 3-1 shows an SVR4 and EABI stack frame.

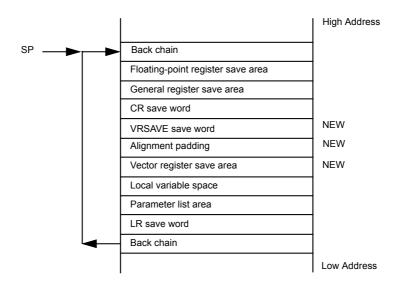


Figure 3-1. SVR4 ABI and EABI Stack Frame

Table 3-2. Vector Registers Valid Tag Format

Word	Bits	Name	Description
1	0–17	RESERVED	0
1	18–29	START_OFFSET	The number of words between the BASE of the nearest preceding Frame or Frame Valid tag and the first instruction to which this tag applies.
1	30–31	TYPE	2
2	0–11	VECTOR_REGS	One bit for each non-volatile vector register, bit 0 for v31,, bit 11 for v20, with a 1 signifying that the register is saved in the vector register save area.
2	12	VRSAVE_AREA ¹	1 if and only if the VRSAVE word is allocated in the register save area.

^{1.}If more than one Vector Registers Valid Tag applies to the same Frame or Frame Valid tag, they shall all have the same values for VRSAVE_AREA and VR.

radio o 🗕 rocco rogiono rama ragino comar			
Word	Bits	Name	Description
2	13-17	VR ¹	Size in quadwords of the vector register save area.
2	18-29	RANGE	The number of words between the first and the last instruction to which this tag applies.
2	30	VRSAVE_REG	1 if and only if VRSAVE is saved in the VRSAVE word.
2	31	SUBTYPE	1

Table 3-2. Vector Registers Valid Tag Format

The code example below shows sample prologue and epilogue code with full saves of all the non-volatile floating-point (FPRs), general (GPRs), and VRs for a stack frame of less than 32 Kbytes. The example aligns the stack pointer dynamically, addresses incoming arguments via r30, uses volatile VRs v0–v10, maintains VRSAVE, does not alter the non-volatile fields of the CR and does no dynamic stack allocation. Saving and restoring the VRs and updating vrsave can occur in either order. A function that does not need to address incoming arguments but does align the stack pointer dynamically can recover the address of the original stack pointer with an instruction such as lwz r11,0(sp). The computation of len in the example and whether to use subfic or addi to align the stack dynamically is based on the size of the components of the frame. Starting with the components at higher addresses, the value of len is computed by adding the size of the FPR save area, the GPR save area, the CR save word, and the VRSAVE word.

The size of the alignment padding space is then computed as the smallest number of bytes needed to make 1en a multiple of 16. In the example below, the alignment padding space is 4 bytes. Consequently, subfic is used to dynamically align the stack by increasing the size of the alignment padding space by either 0 or 8 bytes. Had the alignment padding space been 8 or 12 bytes, addi would be used to align the stack dynamically by decreasing the size of the alignment padding space by either 0 or 8 bytes. Continuing, the value of 1en is updated by adding the size of the vector register save area, the local variable space, the outgoing parameter list area, and the LR save word. The size of the local variable space is adjusted so that the overall value of 1en is a multiple of 16. The following is SVR4 ABI and EABI prologue and epilogue sample code.

```
function: mflr
                    r0
                                       # Save return address ...
                    r0,4(sp)
                                       # ... in caller's frame.
          stw
          ori
                    r11,sp,0
                                       # Save end of fpr save area
                    r12,sp,0,28,28
                                       # 0 or 8 based on SP alignment
          rlwinm
          subfic
                    r12,r12,-len
                                       # Add in stack length
                                       # Establish new aligned frame
          stwux
                    sp,sp,r12
          bl
                    savefpr 14
                                       # Save floating-point registers
          addi
                    r11,r11,-144
                                       # Compute end of gpr save area
                    _savegpr_14 q
          b1
                                       # Save gprs and fetch GOT ptr
                                       # Place GOT ptr in r31
          mflr
                    r31
                                       # Save CR here if necessary
          addi
                    r30,r11,144
                                       # Save pointer to incoming
```

^{1.}If more than one Vector Registers Valid Tag applies to the same Frame or Frame Valid tag, they shall all have the same values for VRSAVE_AREA and VR.

```
arguments
mfspr
          r0, vrsave
                            # Save VRSAVE ...
                            # ... in caller's frame.
stw
          r0,-220(r30)
oris
          r0,r0,0xff70
                            # Use v0-v10 and ...
          r0,r0,0x0fff
                            # v20-v31 (for example)
ori
          vrsave,r0
                            # Update VRSAVE
mtspr
                             # Compute end of vr save area
addi
          r0,sp,len-224
bl
                            # Save VRs
          savevr20
                            # Body of function
addi
                            # Address of vr save area to r0
          r0,sp,len-224
bl
          restvr20
                            # Restore VRs
          r0,-220(r30)
                            # Fetch prior value of VRSAVE
lwz
          vrsave,r0
                            # Restore VRSAVE
mtspr
          r11,r30,-144
                            # Address of gpr save area to r11
addi
          _restgpr_14
r11,r11,144
                            # Restore gprs
addi
                            # Address of fpr save area to r11
bl
          restfpr 14 x
                            # Restore fprs and return
```

3.3.2 Apple Macintosh ABI and AIX ABI Stack Frame

Figure 3-2 shows how the Apple Macintosh ABI and AIX ABI stack frame is set up.

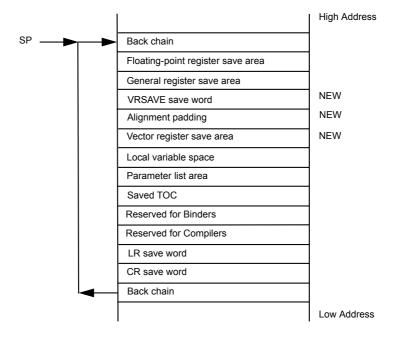


Figure 3-2. Apple Macintosh ABI and AIX ABI Stack Frame

The Apple Macintosh ABI and AIX ABI stack frame allow the use of a 220-byte area at a negative offset from the stack pointer. This area can be used to save non-volatile registers before the stack pointer has been updated. This size of this area is not changed. Depending

The Stack Frame

on the number of non-volatile registers saved, it may be necessary to update the stack pointer before saving the VRs. However, it remains unnecessary to update the stack pointer before saving the GPRs or FPRs.

The size of the VR save area and the presence of the VRSAVE word are determined by a traceback table entry. The spare3 2-bit field in the fixed portion of the traceback table is changed to the following:

has vec info This 1-bit field is set if the procedure saves non-volatile VRs in the

vector register save area, saves vrsave in the VRSAVE word, specifies the number of vector parameters, or uses AltiVec

instructions.

spare4 Reserved 1-bit field.

When the has_vec_info bit is set, all the following optional fields of the traceback table are present following the position of the alloca reg field.

vr saved This 6-bit field represents the number of non-volatile VRs saved by

this procedure. Because the last register saved is always v31, a value

of 2 in vr saved indicates that v30 and v31 are saved.

saves_vrsave If this routine saves vrsave, this 1-bit field is set. If so, the VRSAVE

word in the register save area must be used to restore the prior value

before returning from this procedure.

has_varargs If this function has a variable argument list, this 1-bit field is set.

Otherwise, it is set to 0.

vectorparms This 7-bit field records the number of vector parameters. The field

may be set to a non-zero value for a procedure with vector

parameters that does not have a variable argument list. Otherwise,

parmsonstk must be set.

vec present This 1-bit field is set if AltiVec instructions are performed within the

procedure.

The following code shows sample prologue and epilogue code with full saves of all the non-volatile floating-point, general, and VRs for a stack frame of less than 32 Kbytes. The code example dynamically aligns the stack pointer, addresses incoming arguments via r31, uses volatile VRs v0–v10, maintains VRSAVE, does not alter the non-volatile fields of the CR and does no dynamic stack allocation. Saving and restoring the VRs and updating the vrsave register can occur in either order. A function that does not need to address incoming arguments but does align the stack pointer dynamically can recover the address of the original stack pointer with an instruction such as lwz r11,0(sp).

The computation of len in the example and whether to use subfic or addi to align the stack dynamically are based on the size of the components of the frame. Starting with the components at higher addresses, the value of len is computed by adding the size of the floating-point register save area, the general register save area, and the VRSAVE word. The size of the alignment padding space is then computed as the smallest number of bytes

needed to make len a multiple of 16. In the example below, the alignment padding space is 0 bytes. Consequently, subfic is used to align the stack dynamically by increasing the size of the alignment padding space by either 0 or 8 bytes. Had the alignment padding space been 8 or 12 bytes, addi is used to align the stack dynamically by decreasing the size of the alignment padding space by either 0 or 8 bytes. Continuing, the value of len is updated by adding the size of the vector register save area, the local variable space, the outgoing parameter list area, and 24 for the size of the link area. The size of the local variable space is adjusted so that the overall value of len is a multiple of 16.

The following is Apple Macintosh ABI and AIX ABI prologue and epilogue sample code.

```
function: mflr
                                     # Save return address ...
                   r0
         stw
                   r0,8(sp)
                                     # ... in the caller's frame.
         bl
                                     # Save floating-point registers.
                   savef14
         stmw
                   r13,-220(sp)
                                     # Save gprs in gpr save area
                                     # Save CR here if necessary
                   r31,sp,0
                                     # Save pointer to incoming
         ori
                                            arguments
         rlwinm
                   r12,sp,0,28,28
                                     # 0 or 8 based on SP alignment
         subfic
                   r12,r12,-len
                                     # Add in stack length
         stwux
                   sp,sp,r12
                                     # Establish new aligned frame
         mfspr
                  r0, vrsave
                                    # Save VRSAVE ...
         stw
                   r0,-224(r31)
                                   # ... in caller's frame.
                                   # Use v0-v10 v20-v31 and ...
         oris
                  r0,r0,0xff70
                   r0,r0,0x0fff
                                    # v20-v31 (for example)
         ori
         mtspr
                   vrsave,r0
                                     # Update VRSAVE
                                     # Compute end of VRSAVE area
         addi
                   r0,sp,len-224
                   savev20
         bl
                                     # Save VRs
                                     # Body of function
                                   # Address of VRSAVE area to r0
         addi
                  r0,sp,len-224
         bl
                   restv20
                                     # Restore VRs
                   r0,-224(r31)
                                    # Fetch prior value of VRSAVE
         lwz
         mtspr
                   vrsave,r0
                                     # Restore Vrsave
                                     # Restore SP
         ori
                   sp,r31
         1mw
                   r13,-220(sp)
                                   # Restore gprs
                   r0,8(sp)
                                    # Restore return address ...
         1wz
         mtlr
                   r0
                                     # ... and return from restf14
                   _restf14
                                     # Restore fprs and return
```

3.3.3 Vector Register Saving and Restoring Functions

The vector register saving and restoring functions described in this section are not part of the ABI. They are defined here only to encourage uniformity among compilers in the code used to save and restore VRs.

On entry to the functions described in this section, r0 contains the address of the word just beyond the end of the vector register save area, and they leave r0 undisturbed. They modify the value of r12. The following code is an example of saving a vector register.

The Stack Frame

	stvx	v21,r12,r0	# save v21
_savev22:	addi	r12,r0,-160	
	stvx	v22,r12,r0	# save v22
_savev23:	addi	r12,r0,-144	
	stvx	v23,r12,r0	# save v23
_savev24:	addi	r12,r0,-128	
	stvx	v24,r12,r0	# save v24
_savev25:	addi	r12,r0,-112	
	stvx	v25,r12,r0	# save v25
_savev26:	addi	r12,r0,-96	
	stvx	v26,r12,r0	# save v26
_savev27:	addi	r12,r0,-80	
	stvx	v27,r12,r0	# save v27
_savev28:	addi	r12,r0,-64	
	stvx	v28,r12,r0	# save v28
_savev29:	addi	r12,r0,-48	
	stvx	v29,r12,r0	# save v29
_savev30:	addi	r12,r0,-32	
	stvx	v30,r12,r0	# save v30
_savev31:	addi	r12,r0,-16	
	stvx	v31,r12,r0	# save v31
	blr		<pre># return to prologue</pre>

The following code shows how to restore a vector register.

_restv20:	addi	r12,r0,-192	
	lvx	v20,r12,r0	# restore v20
_restv21:	addi	r12,r0,-176	
	lvx	v21,r12,r0	# restore v21
_restv22:	addi	r12,r0,-160	
	lvx	v22,r12,r0	# restore v22
_restv23:	addi	r12,r0,-144	
	lvx	v23,r12,r0	# restore v23
_restv24:	addi	r12,r0,-128	
	lvx	v24,r12,r0	# restore v24
_restv25:	addi	r12,r0,-112	
	lvx	v25,r12,r0	# restore v25
_restv26:	addi	r12,r0,-96	
	lvx	v26,r12,r0	# restore v26
_restv27:	addi	r12,r0,-80	
	lvx	v27,r12,r0	# restore v27
_restv28:	addi	r12,r0,-64	
	lvx	v28,r12,r0	# restore v28
_restv29:	addi	r12,r0,-48	
	lvx	v29,r12,r0	# restore v29
_restv30:	addi	r12,r0,-32	
	lvx	v30,r12,r0	# restore v30
_restv31:	addi	r12,r0,-16	
	lvx	v31,r12,r0	# restore v31
	blr		<pre># return to prologue</pre>

3.4 Function Calls

This section applies to all user functions. Note that the intrinsic AltiVec operations are not treated as function calls, so these comments don't apply to those operations.

The first twelve vector parameters are placed in VRs v2–v13. If fewer (or no) vector type arguments are passed, the unneeded registers are not loaded and contain undefined values upon entry to the called function.

Functions that declare a vector data type as a return value place that return value in v2.

Any function that returns a vector type or has a vector parameter requires a prototype. This requirement enables the compiler to avoid shadowing VRs in GPRs.

3.4.1 SVR4 ABI and EABI Parameter Passing and Varargs

The SVR4 ABI algorithm for passing parameters considers the arguments as ordered from left (first argument) to right, although the order of evaluation of the arguments is unspecified. The vector arguments maintain their ordering. The algorithm is modified to add vr to contain the number of the next available vector register. In the INITIALIZE step, set vr=2. In the SCAN loop, add a case for the next argument VECTOR ARG as follows:

- If the next argument is in the variable portion of a parameter list, set vr=14. This leaves the fixed portion of a variable argument list in VRs and places the variable portion in memory.
- If vr>13 (that is, there are no more available VRs), go to OTHER. Otherwise, load the argument value into vector register vr, set vr to vr+1, and go to SCAN.

The OTHER case is modified only to understand that vector arguments have 16-byte size and alignment.

Aggregates are passed by reference (i.e., converted to a pointer to the object), so no change is needed to deal with 16-byte aligned aggregates.

The va_list type is unchanged, but an additional va_arg_type value of 4 named arg_VECTOR is defined for the __va_arg() interface. Since vector parameters in the variable portion of a parameter list are passed in memory, the __va_arg() routine can access the vector value from the overflow arg area value in the va_list type.

3.4.2 Apple Macintosh ABI and AIX ABI Parameter Passing without Varargs

If the function does not take a variable argument list, the non-vector parameters are passed in the same registers and stack locations as they would be if the vector parameters were not present. The only change is that aggregates and unions may be 16-byte aligned instead of 4-byte aligned. This can result in words in the parameter list being skipped for alignment (padding) and left with undefined value.

The first twelve vector parameters are placed in v2–v13. These parameters are not shadowed in GPRs. They are not allocated space in the memory argument list. Any additional vector parameters are passed through memory on the program stack. They appear together, 16-byte aligned, and after any non-vector parameters.

3.4.3 Apple Macintosh ABI and AIX ABI Parameter Passing with Varargs

The va_list type continues to be a pointer to the memory location of the next parameter. If va_arg() accesses a vector type, the va_list value must first be aligned to a 16-byte boundary.

A function that takes a variable argument list has all parameters, including vector parameters, mapped in the argument area as ordered and aligned according to their type. The first 8 words of the argument area are shadowed in the GPRs only if they correspond to the variable portion of the parameter list. The first parameter word is named PW0 and is at stack offset 0x24. A vector parameter must be aligned on a 16-byte boundary. This means there are two cases where vector parameters are passed in GPRs. If a vector parameter is passed in PW2:PW5 (stack offset 0x32), its value is placed in GPR5–GPR8. If a vector parameter is passed in PW6:PW9 (stack offset 0x48), its value PW6:PW7 is placed in GPR9 and GPR10 and the value PW8:PW9 is placed on the stack. All parameters after the first 8 words of the argument area that correspond to the variable portion of the parameter list are passed in memory.

In the fixed portion of the parameter list, vector parameters are placed in v2–v13, but are provided a stack location corresponding to their position in the parameter list.

3.5 malloc(), vec_malloc(), and new

In the interest of saving space, malloc(), calloc(), and realloc() are not required to return a 16-byte aligned address. Instead, a new set of memory management functions is introduced that return a 16-byte aligned address. The new functions are named vec_malloc(), vec_calloc(), vec_realloc(), and vec_free(). The two sets of memory management functions may not be interchanged: memory allocated with malloc(), calloc(), or realloc() may only be freed with free() and reallocated with realloc(); memory allocated with vec_alloc(), vec_calloc(), or vec_realloc() may only be freed with vec free() and reallocated with vec realloc().

The user must use the appropriate set of functions based on the alignment requirement of the type involved. In the case of the C++ operator new, the implementation of new is required to use the appropriate set of functions based on the alignment requirement of the type.

3.6 setjmp() and longjmp()

The context required to be saved and restored by setjmp(), longjmp(), and related functions now includes the 12 non-volatile VRs and vrsave. The user types sigjmp_buf and jmp_buf are extended by 48 words. An unused word in the existing jmp_buf is used to save VRSAVE.

	•	,	
ABI	jmp_buf Size	VRSAVE Offset	v20-v31 Offset
AIX ABI	448	100	256
Apple Macintosh ABI	448	16	256
SVR4 ABI and EABI	448	248	256

Table 3-3. ABI Specifications for setimp() and longimp()

There are complications in implementing setjmp() and longjmp():

- The user types must be enlarged. Existing applications that use these interfaces will have to be recompiled even though they make no use of the AltiVec instruction set.
- The implementation that saves and restores the VRs can only assume that the v20–v31 offset is aligned on a 4-byte boundary. A method where the VRs are saved at the first aligned location in the jmp_buf was rejected because the user types are only 4-byte aligned and may be copied by value to a location with different alignment.
- The implementation that saves and restores the VRs and vrsave uses instructions that do not exist on a non-AltiVec enabled PowerPC implementation. The method for testing whether the AltiVec instructions operate is privileged. One solution is to define an O/S interface that saves and restores the VRs and vrsave if and only if the AltiVec instructions exist and are enabled.

A simple solution to these complications is to define <code>setjmp()</code>, <code>longjmp()</code> and the user types <code>sigjmp_buf</code> and <code>jmp_buf</code> differently when compiled with an AltiVec-enabled compiler (i.e., when <code>__vec_</code> is defined). These bindings result in a larger <code>jmp_buf</code> with 16-byte alignment. The bindings for <code>setjmp()</code> and <code>longjmp()</code> unconditionally save and restore the vector state. Such an implementation does not save and restore the vector state when these interfaces are compiled without an AltiVec-enabled compiler. The application must ensure that these two sets of bindings are not mixed.

3.7 Debugging Information

Extensions to the debugging information format are required to describe vector types and vector register locations. While vector types can be described as fixed length arrays of existing C types, the implementation should describe these as new fundamental types. Doing so allows a debugger to provide mechanisms to display vector values, assign vector values, and create vector literals.

printf() and scanf() Control Strings

This section is subject to change. It is intended to describe the extensions to the standard debugging formats: xcoff stabstrings, DWARF version 1.1.0, and DWARF version 2.0.0.

Xcoff stabstrings used in the AIX ABI and adopted by the Apple Macintosh ABI support the location of objects in GPRs and FPRs. The stabstring code "R" describes a parameter passed by value in the given GPR; "r" describes a local variable residing in the given GPR. The stabstring code "X" describes a parameter passed by value in the given vector register; "x" describes a local variable residing in the given vector register.

DWARF 2.0 debugging DIEs support the location of objects in any machine register. The SVR4 ABI specifies the DWARF register number mapping. The VRs v0–v31 are assigned register numbers 1124–1155. The VRSAVE SPR is SPR256 and is assigned the register number 356.

3.8 printf() and scanf() Control Strings

The conversion specifications in control strings for input functions (fscanf, scanf, sscanf) and output functions (fprintf, printf, sprintf, vfprintf, vprintf, vsprintf) are extended to support vector types.

3.8.1 Output Conversion Specifications

The output conversion specifications have the following general form:

```
{[\flags>][\width>][\precision>][\size>]<\conversion>}  where.
```

```
::=<flag-char> | <flags><flag-char>
<flags>
<flag-char> ::=<std-flag-char> | <c-sep>
<std-flag-char> ::= '-' | '+' | '0' | '#' | ' '
<c-sep>
                ::= ',' | ';' | ':' | '_'
<width>
                ::=
                       <decimal-integer> | '*'
cision>
               ::= '.' <width>
                ::= '11' | 'L' | '1' | 'h' | <vector-size>
<vector-size> ::= 'vl' | 'vh' | 'lv' | 'hv' | 'v'
<conversion> ::= <char-conv> | <str-conv> | <fp-</pre>
                ::= <char-conv> | <str-conv> | <fp-conv> |
                       <int-conv> | <misc-conv>
<char-conv>
                ::=
                       'c'
                       's' | 'P'
<str-conv>
                 ::=
                       'e' | 'E' | 'f' | 'g' | 'G'
<fp-conv>
                 ::=
                       'd' | 'i' | 'u' | 'o' | 'p' | 'x' | 'X'
<int-conv>
                 ::=
                 ::=
                       'n' | '%'
<misc-conv>
```

The extensions to the output conversion specification for vector types are shown in bold.

The <vector-size> indicates that a single vector value is to be converted. The vector value is displayed in the following general form:

```
\mathtt{value}_1 \ \mathtt{C} \ \mathtt{value}_2 \ \mathtt{C} \ \ldots \ \mathtt{C} \ \mathtt{value}_n
```

where C is a separator character defined by <c-sep> and there are 4, 8, or 16 output values depending on the <vector-size> each formatted according to the <conversion>, as follows:

- A <vector-size> of 'vl' or 'lv' consumes one argument and modifies the <int-conv> conversion; it should be of type vector signed int, vector unsigned int, or vector bool int; it is treated as a series of four 4-byte components.
- A <vector-size> of 'vh' or 'hv' consumes one argument and modifies the <int-conv> conversion; it should be of type vector signed short, vector unsigned short, vector bool short, or vector pixel; it is treated as a series of eight 2-byte components.
- A <vector-size> of 'v' with <int-conv> or <char-conv> consumes one argument; it should be of type vector signed char, vector unsigned char, or vector bool char; it is treated as a series of sixteen 1-byte components.
- A <vector-size> of 'v' with <fp-conv> consumes one argument; it should be of type vector float; it is treated as a series of four 4-byte floating-point components.
- All other combinations of <vector-size> and <conversion> are undefined.

The default value for the separator character is a space unless the 'c' conversion is being used. For the 'c' conversion the default separator character is null. Only one separator character may be specified in <flags>.

Examples:

This code produces the following output:

```
s8 = ab defghijklm,op
s8 = a,b, ,d,e,f,g,h,i,j,k,l,m,,,o,p
u16 = 1 2 3 4 5 6 7 8
s32 = 1, 2, 3,99
f32 = 1.10 ,2.20 ,3.30 ,4.40
```

3.8.2 Input Conversion Specifications

The input conversion specifications have the following general form:

f(size)=(size)=(size)=(size) where,

```
<flags>
                ::=
                             '*' | <c-sep> ['*'] | ['*'] <c-sep>
                         ',' | ';' | ':' | '_'

<decimal-integer>
'11' | 'L' | '1' | 'h' | <vector-size>
'vl' | 'vh' | 'lv' | 'hv' | 'v'

<char-conv> | <str-conv> | <fp-conv> |
<c-sep>
<width>
<size>
                ::=
                ::=
                ::=
<vector-size> ::=
                             <char-conv> | <str-conv> | <fp-conv> |
<conversion> ::=
                             <int-conv> | <misc-conv>
<char-conv> ::=
                          'C'
's' | 'P'
<str-conv> ::=
<fp-conv> ::=
<int-conv> ::=
                             'e' | 'E' | 'f' | 'g' | 'G'
                             'd' | 'i' | 'u' | 'o' | 'p' | 'x' | 'X'
<misc-conv> ::=
                             'n' | '%' | '['
```

The extensions to the input conversion specification for vector types are shown in bold.

The <vector-size> indicates that a single vector value is to be scanned and converted. The vector value to be scanned is in the following general form:

```
value<sub>1</sub> C value<sub>2</sub> C ... C value<sub>n</sub>
```

where C is a separator sequence defined by <c-sep> (the separator character optionally preceded by whitespace characters) and 4, 8, or 16 values are scanned depending on the <vector-size> each value scanned according to the <conversion>, as follows:

- A <vector-size> of 'vl' or 'lv' consumes one argument and modifies the <int-conv> conversion; it should be of type vector signed int * or vector unsigned int * depending on the <int-conv> specification; four values are scanned.
- A <vector-size> of 'vh' or 'hv' consumes one argument and modifies the <int-conv> conversion; it should be of type vector signed * or vector unsigned short * depending on the <int-conv> specification; 8 values are scanned.
- A <vector-size> of 'v' with <int-conv> or <char-conv> consumes one
 argument; it should be of type vector signed char * or vector unsigned
 char * depending on the <int-conv> or <char-conv> specification; 16 values are
 scanned
- A <vector-size> of 'v' with <fp-conv> consumes one argument; it should be of type vector float *; four floating-point values are scanned.
- All other combinations of <vector-size> and <conversion> are undefined.

For the 'c' conversion the default separator character is null, and the separator sequence does not include whitespace characters preceding the separator character. For other than the

'c' conversions, the default separator character is a space, and the separator sequence does include whitespace characters preceding the separator character.

If the input stream reaches end-of-file or there is a conflict between the control string and a character read from the input stream, the input functions return EOF and do not assign to their vector argument.

When a conflict occurs, the character causing the conflict remains unread and is processed by the next input operation.

Examples:

```
sscanf("ab defghijklm,op", "%vc", &s8);
sscanf("a,b, ,d,e,f,g,h,i,j,k,l,m,,,o,p", "%,vc", &s8);
sscanf("1 2 3 4 5 6 7 8", "%vhu", &u16);
sscanf("1, 2, 3,99", "%,2lvd", &s32);
sscanf("1.10 ,2.20 ,3.30 ,4.40" ,"%,5vf" ,&f32);
```

This is equivalent to:

```
vector signed char s8 = vector signed char('a','b',' ','d','e','f', 'g','h','i','j','k','l', 'm',',','o','p'); vector unsigned short u16 = vector unsigned short(1,2,3,4,5,6,7,8); vector signed int s32 = vector signed int(1, 2, 3, 99); vector float f32 = vector float(1.1, 2.2, 3.3, 4.4);
```



Chapter 4 AltiVec Operations and Predicates

The following three subsections provide some background information that is helpful in understanding the descriptions provided for each operation and predicate. This is followed by a detailed listing of AltiVec operations followed by a separate section describing the AltiVec predicates. The final subsection contains compiler notes for handling predicates.

4.1 Vector Status and Control Register

The vector status and control register (VSCR) is a special 32-bit vector register shown in Figure 4-1.

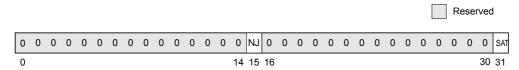


Figure 4-1. Vector Status and Control Register (VSCR)

The VSCR has two defined bits, the AltiVec non-Java mode (NJ) bit (VSCR[15]) and the AltiVec saturation (SAT) bit (VSCR[31]); the remaining bits are reserved. The vec_mfvscr operation moves the VSCR to a vector register. When moved, the 32-bit VSCR is right-justified in the 128-bit vector register, and the upper 96 bits VRx[0–95] of the vector register are cleared, so the VSCR in a vector register looks as shown in Figure 4-2.

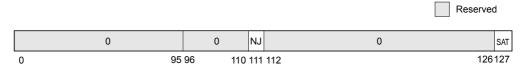


Figure 4-2. VSCR Moved to a Vector Register

VSCR bit settings are shown in Table 4-1.

Table 4-1. VSCR Field Descriptions

Bits	Name	Description
0–14	_	Reserved. Software is permitted to write any value to such a bit. A subsequent reading of the bit returns 0 if the value last written to the bit was 0 and returns an undefined value (0 or 1) otherwise.
15	NJ	Non-Java. A mode control bit that determines whether AltiVec floating-point operations will be performed in a Java-IEEE-C9X–compliant mode or a possibly faster non-Java/non-IEEE mode. O The Java-IEEE-C9X–compliant mode is selected. Denormalized values are handled as specified by Java, IEEE, and C9X standard. The non-Java/non-IEEE–compliant mode is selected. If an element in a source vector register contains a denormalized value, the value 0 is used instead. If an instruction causes an underflow exception, the corresponding element in the target VR is cleared to 0. In both cases the 0 has the same sign as the denormalized or underflowing value. This mode is described in detail in the AltiVec Programming Environments Manual.
16–30	_	Reserved. Software is permitted to write any value to such a bit. A subsequent reading of the bit returns 0 if the value last written to the bit was 0 and returns an undefined value (0 or 1) otherwise.
31	SAT	Saturation. A sticky status bit indicating that some field in a saturating instruction saturated since the last time SAT was cleared. In other words, when SAT = 1 it remains set until it is cleared by an explicit instruction. O Indicates no saturation occurred, an instruction can explicitly clear this bit. The AltiVec saturate instruction implicitly sets the SAT field when saturation has occurred on the results one of the AltiVec instructions or vector operations having saturate in its name.

After vec_mfvscr executes, the result in the target vector register is architecturally precise. That is, it reflects all updates to the SAT bit that could have been made by vector instructions logically preceding it in the program flow, and further, it does not reflect any SAT updates that may be made to it by vector instructions logically following it in the program flow. Reading the VSCR can be much slower than typical AltiVec instructions, and therefore care must be taken in reading it to avoid performance problems.

The first six 16-bit elements of the result are 0. The seventh element of the result contains the high-order 16 bits of the VSCR (including NJ). The eighth element of the result contains the low-order 16 bits of the VSCR (including SAT).

The setting of the Non-Java mode (NJ) bit (VSCR[15]) affects some vector floating-point operations. The other special bit (VSCR[31]) is the AltiVec Saturation (SAT) bit that is set when an operation generates a saturated result. Saturation is defined with respect to the type of resulting element The result d of saturating a value x with respect to a type t means:

```
d = max (minimum(t), min(maximum(t), x))
```

where minimum(t) is the algebraically smallest value representable by a number of type t and maximum(t) is the algebraically largest value by a number of type t. For each operation, where applicable, the effects of the NJ bit setting and/or the effects on the SAT bit are described in the operation description.

4.2 Byte Ordering

The default mapping for AltiVec ISA is PowerPC big-endian. The endian support of the PowerPC architecture does not address any data element larger than a double word; the basic memory unit for vectors is a quad word. Big-endian byte ordering is shown in Figure 4-3.

	Quad Word														
Н	igh-Ord	er Word	0		Wo	rd 1	•		Wo	rd 2		L	ow-Ord	er Word	13
Half W	Order Vord for ord 0	Half W	Order ord for rd 0												
	-Order Word														Order Word
Half V	Vord 0	Half V	Vord 1	Half V	Vord 2	Half V	Vord 3	Half V	Vord 4	Half V	Vord 5	Half V	Vord 6	Half V	Vord 7
High- Order Byte															Low- Order Byte
Byte 0	Byte 1	Byte 2	Byte 3	Byte 4	Byte 5	Byte 6	Byte 7	Byte 8	Byte 9	Byte 10	Byte 11	Byte 12	Byte 13	Byte 14	Byte 15
0	8	16	24	32	40	48	56	64	72	80	88	96	104	112	120 127
↑ MSB (High- Order)															↑ LSB (Low- Order)

Figure 4-3. Big-Endian Byte Ordering for a Vector Register

As shown in Figure 4-3, the vector register elements are numbered using big-endian byte ordering. For example, the high-order (or most significant) byte element is numbered 0 and the low-order (or least significant) byte element is numbered 15.

When defining high-order and low-order for elements in a vector register, be careful not to confuse its meaning based on the bit numbering. For example, in Figure 4-3 the high-order half word 0 would be half word 0 (bits 0–7), and the low-order half word for word 0 would be half word 1 (bits 8–15).

4.3 Notation and Conventions

Operation and predicate functionality is described in this section by a semiformal pseudocode language. Table 4-2 lists the pseudocode notation and conventions used throughout the section.

Table 4-2. Notation and Conventions

Notation/Convention	Meaning
←	Assignment
+, + _{fp}	Add, single-precision floating-point add
-, -fp	Subtract, single-precision floating-point subtract
*, *fp	Multiply, single-precision floating-point multiply
/	Integer division with non-negative remainder
<, < _{fp}	Less than, single-precision floating-point less than
≤, ≤ _{fp}	Less than or equal, single-precision floating-point less than or equal
>, > _{fp}	Greater than, single-precision floating-point greater than
≥, ≥ _{fp}	Greater than or equal, single-precision floating-point greater than or equal
!=, != _{fp}	Not equal, floating-point not equal
=, = _{fp}	Equal, floating-point equal
+∞, -∞	Positive infinity, negative infinity
	Concatenation of two bit strings (e.g., 010 111 is the same as 010111)
&	AND bit-wise operator
	OR bit-wise operator
\oplus	Exclusive-OR bit-wise operator
٦	NOT logical operator (one's complement)
0bnnnn	A number expressed in binary format
0xnnnn	A number expressed in hexadecimal format
a,b,c,d	These symbols represent whole operands in an AltiVec operation or predicate. This is typically a vector, but in some operations it can represent a specific length literal value.
a_i, b_i, c_i, d_i	These symbols represent the i th component elements of a vector a, b, c, or d, respectively.
ABS(x)	Absolute value of x
BorrowOut(x - y)	Borrow out of the difference of x and y
BoundAlign(x,y)	Align x to a y-byte boundary.
CarryOut(x + y)	Carry out of the sum of x and y
Ceil(x)	The smallest single-precision floating-point integer that is greater than or equal to x
do i=x to y	Do loop. • Do the following starting at x and iterating to y • Indenting shows range. • "To" and/or "by" clauses specify incrementing an iteration variable. • "While" clauses give termination conditions.
end	Indicates the end of a do loop

Table 4-2. Notation and Conventions (Continued)

Notation/Convention	Meaning
Floor(x)	The largest single-precision floating-point integer that is less than or equal to x
FP2 ^X Est(x)	3-bit-accurate floating-point estimate of 2**x
FPLog ₂ Est(x)	3-bit-accurate floating-point estimate of log2(x)
FPRecipEst(x)	12-bit-accurate floating-point estimate of 1/x
ifthenelse	Conditional execution, indenting shows range, else is optional.
ISNaN(x)	Result is 1 if x is a not a number (NaN) and 0 is x is a number
ISNUM(x)	Result is 1 if x is a number and 0 is x is not a number (NaN)
MAX(x,y)	Returns the larger of x or y. For floating-point values, the following applies: • the maximum of +0.0 and -0.0 is +0.0 • the maximum of any value and a NaN is a QNaN
MEM(x,y)	Value at memory location x of size y bytes
MIN(x,y)	Returns the smaller of x or y. For floating-point values, the following applies: • the minimum of +0.0 and -0.0 is -0.0 • the minimum of any value and a NaN is a QNaN
mod(x,y)	Remainder of x/y
NaN	Not a Number, non-numeric
NEG(x)	Result is -x
NGE(x,y)	Result is 1 if x or y is a NaN or if x < y, and 0 otherwise
NGT(x,y)	Result is 1 if x or y is a NaN or x ≤ y, and 0 oherwise
NLE(x,y)	Result is 1 if x or y is a NaN or x > y, and 0 otherwise
NLT(x,y)	Result is 1 if x or y is a NaN or x ≥ y, and 0 otherwise
QNaN	NaN that propagates through most arithmetic operations without signalling an exception
RecipSQRTEst(x)	Result is a 12-bit accurate single-precision floating-point estimate of the reciprocal of the square root of x
RndToFPINear(x)	The single-precision floating-point integer that is nearest in value to x (in case of a tie, the even single-precision floating-point value is used).
RndToFPITrunc(x)	The largest single-precision floating-point integer that is less than or equal to x if x≥0, or the smallest single-precision floating-point integer that is greater than or equal to x if x<0
RndToFPNearest(x)	IEEE rounding to nearest floating-point number
ROTL(x,y)	Result of rotating x left by y bits
S	Represents a propagated sign bit in a figure
Saturate(x)	y ← Saturate(x) means saturate x to the type of y
ShiftRight(x,y) ShiftLeft(x,y)	Shift the contents of x right or left y bits, clearing vacated bits (logical shift). This operation is used for shift instructions.
ShiftRightA(x,y)	Shift the contents of x right y bits, copying the sign bit to the vacated bits (algebraic shift)
SignExtend(x,y)	Sign-extend x on the left with sign bits (that is, with copies of bit 0 of x) to produce y-bit value; represented in figures by a single S
SIToFP(x,y)	Result of converting the signed integer x to a y-bit floating-point value using Round-to-Nearest mode

Table 4-2. Notation and Conventions (Continued)

Notation/Convention	Meaning			
UIToUImod(x,y)	Truncate an unsigned integer x to y-bit unsigned integer			
Undefined	An undefined value. The value may vary from one implementation to another, and from one execution to another on the same implementation.			
x _i	The i th element of vector x where the size and type of the element are determined by the type of x			
x{i}	The i th byte of vector x			
x[y:x]	Bits i through j of vector x, where i can equal j if referring to a single bit			
×0	A bit string of x zeros			
×1	A bit string of x ones			
ху	A bit string of x copies of y, for example, ³ 1 = 111			
x ⁿ	x raised to the nth power			

Precedence rules for pseudocode operators are summarized in Table 4-3.

Table 4-3. Precedence Rules

Operators	Associativity
x(i), x[y], x[y:z] function evaluation	Left to right
^x y or replication, x ^y or exponentiation	Right to left
unary –, ¬	Right to left
*, * _{fp,} /	Left to right
+, + _{fp} , -, - _{fp}	Left to right
II	Left to right
$=$, $=_{fp}$, $!=$, $!=_{fp}$, $<$, $<_{fp}$, \le , \le_{fp} , $>$, $>_{fp}$, \ge , \ge_{fp}	Left to right
&, ⊕	Left to right
I	Left to right
←	None

Operators higher in Table 4-3 are applied before those lower in the table. Operators at the same level in the table associate from left to right, from right to left, or not at all, as shown. For example, '-' (unary minus) associates from left to right, so a - b - c = (a - b) - c. Parentheses are used to override the evaluation order implied by Table 4-3, or to increase clarity; parenthesized expressions are evaluated before serving as operands.

4.4 Generic and Specific AltiVec Operations

The AltiVec operations are organized alphabetically by generic operation name with a definition of the permitted generic and specific AltiVec operations. The operations are listed in alphabetical order by mnemonic. Figure 4-4 shows the format for each operation description page.




Figure 4-4. Operation Description Format

Where possible, each description is supported by reference figures indicating data modifications and including a table that lists:

- the valid set of argument types for that generic AltiVec operation,
- the result type for each set of argument types, and
- the specific AltiVec instruction(s) generated for that set of arguments.

Any operation not explicitly permitted in this section is prohibited.

vec_abs vec_abs

Vector Absolute Value

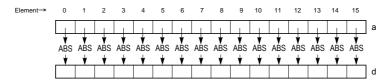
```
\begin{aligned} \mathbf{d} &= vec\_abs(\mathbf{a}) \\ &\quad n \leftarrow \text{number of elements} \\ &\quad do \ i=0 \ to \ n-1 \\ &\quad d_i \leftarrow ABS(a_i) \\ &\quad end \end{aligned}
```

Each element of the result is the absolute value of the corresponding element of a. The arithmetic is modular for integer types.

For vector float argument types, the operation is independent of VSCR[NJ].

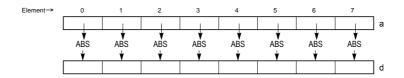
Programming note: Unlike other operations, vec_abs maps to multiple instructions. The programmer should consider alternatives. For example, to compute the absolute difference of two vectors a and b, the expression vec_abs(vec_sub(a,b)) expands to four instructions. A simpler method uses the expression vec sub(vec_max(a,b), vec_min(a,b)) that expands to three instructions.

The valid combinations of argument types and the corresponding result types for **d** = vec_abs(a) are shown in Figure 4-5, Figure 4-6, Figure 4-7, and Figure 4-8. It is necessary to use the generic name since there is no specific operation for vec_abs.



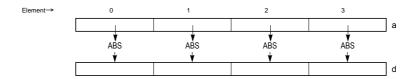
d	а	maps to	
vector signed char	vector signed char	vspltisb z,0 vsububm t,z,a vmaxsb d,a,t	

Figure 4-5. Absolute Value of Sixteen Integer Elements (8-bit)



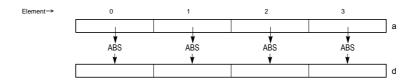
d	а	maps to		
vector signed short	vector signed short	vspltisb z,0 vsubuhm t,z,a vmaxsh d,a,t		

Figure 4-6. Absolute Value of Eight Integer Elements (16-bit)



d	а	maps to		
vector signed int	vector signed int	vsplisb z,0 vsubuwm t,z,a vmaxsw d,a,t		

Figure 4-7. Absolute Value of Four Integer Elements (32-bit)



d	а	maps to
vector float	vector float	vspltisw m,-1 vslw t,m,m vandc d,a,t

Figure 4-8. Absolute Value of Four Floating-Point Elements (32-bit)

vec_abss vec_abss

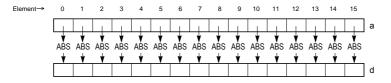
Vector Absolute Value Saturated

```
\begin{aligned} \mathbf{d} &= \text{vec\_abss}(\mathbf{a}) \\ &\quad \text{n} &\leftarrow \text{number of elements} \\ &\quad \text{do i=0 to n-1} \\ &\quad \text{d}_{i} &\leftarrow \text{Saturate}(\text{ABS}(a_{i})) \end{aligned}
```

Each element of the result is the absolute value of the corresponding element of a. The arithmetic is saturated for integer types. If saturation occurs, VSCR[SAT] is set (see Table 4-1).

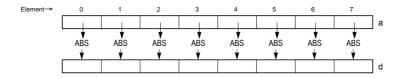
Programming note: Unlike other operations, vec_abss maps to multiple instructions. The programmer should consider alternatives. For example, to compute the absolute difference of two vectors a and b, the expression vec_abss(vec_subs(a,b)) expands to four instructions. A simpler method uses the expression vec_subs(vec_max(a,b), vec_min(a,b)) that expands to three instructions.

The valid combinations of argument types and the corresponding result types for **d** = vec_abss(a) are shown in Figure 4-9, Figure 4-10, and Figure 4-11. It is necessary to use the generic name since there is no specific operation for vec abss.



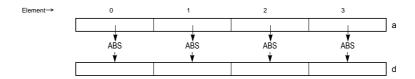
d	а	maps to
vector signed char	vector signed char	vspltisb z,0 vsubsbs t,z,a vmaxsb d,a,t

Figure 4-9. Saturated Absolute Value of Sixteen Integer Elements (8-bit)



d	а	maps to
vector signed short	vector signed short	vspltisb z,0 vsubshs t,z,a vmaxsh d,a,t

Figure 4-10. Saturated Absolute Value of Eight Integer Elements (16-bit)



d	а	maps to
vector signed int	vector signed int	vsplisb z,0 vsubsws t,z,a vmaxsw d,a,t

Figure 4-11. Saturated Absolute Value of Four Integer Elements (32-bit)

vec_add vec_add

Vector Add

 $\mathbf{d} = \text{vec add}(\mathbf{a}, \mathbf{b})$

• Integer add:

```
\begin{array}{l} n \ \leftarrow \ \text{number of elements} \\ \text{do } i = 0 \ \text{to } n - 1 \\ \text{d}_i \ \leftarrow \ \text{a}_i \ + \ \text{b}_i \\ \text{end} \end{array}
```

• Floating-point add:

```
do i=0 to 3

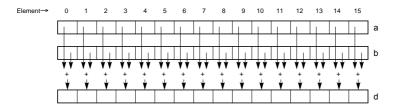
d_i \leftarrow a_i +_{fp} b_i

end
```

Each element of a is added to the corresponding element of b. Each sum is placed in the corresponding element of d.

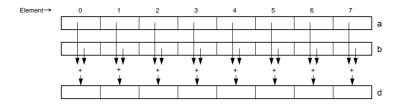
For vector float argument types, if VSCR[NJ] = 1, every denormalized operand element is truncated to a 0 of the same sign before the operation is carried out, and each denormalized result element is truncated to a 0 of the same sign.

The valid combinations of argument types and the corresponding result types for **d** = vec add(**a**,**b**) are shown in Figure 4-12, Figure 4-13, Figure 4-14, and Figure 4-15.



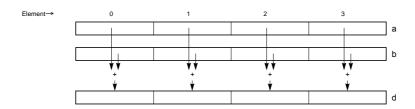
d	а	b	maps to
	vector unsigned char	vector unsigned char	
vector unsigned char	vector unsigned char	vector bool char	
	vector bool char	vector unsigned char	vaddubm d,a,b
	vector signed char	vector signed char	vaddubiii d,a,b
vector signed char	vector signed char	vector bool char	
	vector bool char	vector signed char	

Figure 4-12. Add Sixteen Integer Elements (8-bit)



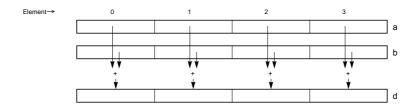
d	а	b	maps to
	vector unsigned short	vector unsigned short	
vector unsigned short	vector unsigned short	vector bool short	
	vector bool short	vector unsigned short	vadduhm d,a,b
	vector signed short	vector signed short	vaddiiii d,a,b
vector signed short	vector signed short	vector bool short	
	vector bool short	vector signed short	

Figure 4-13. Add Eight Integer Elements (16-bit)



d	а	b	maps to
	vector unsigned int	vector unsigned int	
vector unsigned int	vector unsigned int	vector bool int	
	vector bool int	vector unsigned int	vadduwm d,a,b
	vector signed int	vector signed int	vauduwiii d,a,b
vector signed int	vector signed int	vector bool int	
	vector bool int	vector signed int	

Figure 4-14. Add Four Integer Elements (32-bit)



d	а	b	maps to
vector float	vector float	vector float	vaddfp d,a,b

Figure 4-15. Add Four Floating-Point Elements (32-bit)

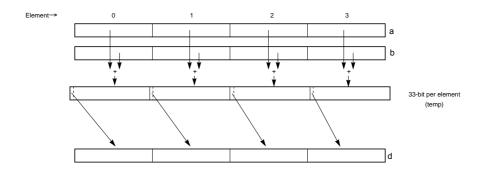
vec_addc

vec_addc

Vector Add Carryout Unsigned Word

```
\begin{aligned} \mathbf{d} &= \text{vec\_addc}(\mathbf{a}, \mathbf{b}) \\ &\text{do i=0 to 3} \\ &\text{d}_{\text{i}} &= \text{CarryOut}(\mathbf{a}_{\text{i}} + \mathbf{b}_{\text{i}}) \\ &\text{end} \end{aligned}
```

Each element of a is added to the corresponding element in b. The carry from each sum is zero-extended and placed into the corresponding element of d. CarryOut (a + b) is 1 if there is a carry, and otherwise 0. The valid argument types and the corresponding result type for $\mathbf{d} = \text{vec} \ \text{addc}(\mathbf{a}, \mathbf{b})$ are shown in Figure 4-16.



d	а	b	maps to
vector unsigned int	vector unsigned int	vector unsigned int	vaddcuw d,a,b

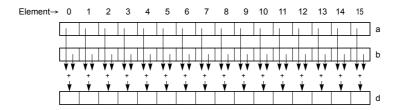
Figure 4-16. Carryout of Four Unsigned Integer Adds (32-bit)

vec_adds vec_adds

Vector Add Saturated

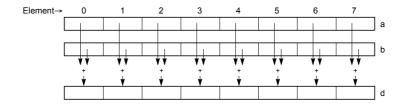
```
\begin{aligned} \mathbf{d} &= \text{vec\_adds}(\mathbf{a}, \mathbf{b}) \\ &\quad \text{n} &\leftarrow \text{number of elements} \\ &\quad \text{do i=0 to n-1} \\ &\quad d_i \leftarrow \text{Saturate}(\mathbf{a}_i + \mathbf{b}_i) \\ &\quad \text{end} \end{aligned}
```

Each element of a is added to the corresponding element of b. If saturation occurs, VSCR[SAT] is set (see Table 4-1). The signed-integer result is placed into the corresponding element of d. The valid combinations of argument types and the corresponding result types for **d** = vec_adds(a,b) are shown in Figure 4-17, Figure 4-18, and Figure 4-19.



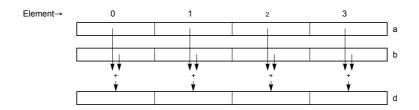
d	а	b	maps to
	vector unsigned char	vector unsigned char	
vector unsigned char	vector unsigned char	vector bool char	vaddubs d,a,b
	vector bool char	vector unsigned char	
	vector signed char	vector signed char	
vector signed char	vector signed char	vector bool char	vaddsbs d,a,b
	vector bool char	vector signed char	

Figure 4-17. Add Saturating Sixteen Integer Elements (8-bit)



d	а	b	maps to
	vector unsigned short	vector unsigned short	
vector unsigned short	vector unsigned short	vector bool short	vadduhs d,a,b
	vector bool short	vector unsigned short	
	vector signed short	vector signed short	
vector signed short	vector signed short	vector bool short	vaddshs d,a,b
	vector bool short	vector signed short	

Figure 4-18. Add Saturating Eight Integer Elements (16-bit)



d	а	b	maps to
	vector unsigned int	vector unsigned int	
vector unsigned int	vector unsigned int	vector bool int	vadduws d,a,b
	vector bool int	vector unsigned int	
	vector signed int	vector signed int	
vector signed int	vector signed int	vector bool int	vaddsws d,a,b
	vector bool int	vector signed int	

Figure 4-19. Add Saturating Four Integer Elements (32-bit)

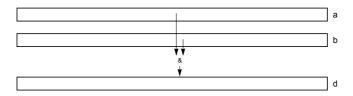
vec_and vec_and

Vector Logical AND

$$\mathbf{d} = \text{vec}_{\mathbf{a}} \text{and}(\mathbf{a}, \mathbf{b})$$

 $\mathbf{d} \leftarrow \mathbf{a} \& \mathbf{b}$

Each bit of the result is the logical AND of the corresponding bits of a and b. The valid combinations of argument types and the corresponding result types for $\mathbf{d} = \mathbf{vec} \ \mathrm{and}(\mathbf{a}, \mathbf{b})$ are shown in Figure 4-20.



d	а	b	maps to
vector unsigned char	vector unsigned char	vector unsigned char	
	vector unsigned char	vector bool char	
	vector bool char	vector unsigned char	
	vector signed char	vector signed char	
vector signed char	vector signed char	vector bool char	
	vector bool char	vector signed char	
vector bool char	vector bool char	vector bool char	
	vector unsigned short	vector unsigned short	
vector unsigned short	vector unsigned short	vector bool short	
	vector bool short	vector unsigned short	
	vector signed short	vector signed short	
vector signed short	vector signed short	vector bool short	vand d.a.b
	vector bool short	vector signed short	vand d,a,b
vector bool short	vector bool short	vector bool short	
	vector unsigned int	vector unsigned int	
vector unsigned int	vector unsigned int	vector bool int	
	vector bool int	vector unsigned int	
	vector signed int	vector signed int	
vector signed int	vector signed int	vector bool int	
	vector bool int	vector signed int	
vector bool int	vector bool int	vector bool int	
	vector bool int	vector float	
vector float	vector float	vector bool int	
	vector float	vector float	

Figure 4-20. Logical Bit-Wise AND

vec andc

vec_andc

Vector Logical AND with Complement

$$\mathbf{d} = \text{vec_andc}(\mathbf{a}, \mathbf{b})$$
$$\mathbf{d} \leftarrow \mathbf{a} \ \& \ \neg \mathbf{b}$$

Each bit of the result is the logical AND of the corresponding bit of a and the one's complement of the corresponding bit of b. the valid combinations of argument types and the corresponding result types for $\mathbf{d} = \text{vec}$ and $\mathbf{c}(\mathbf{a}, \mathbf{b})$ are shown in Figure 4-21.

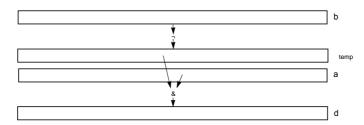


Figure 4-21. Logical Bit-Wise AND with Complement

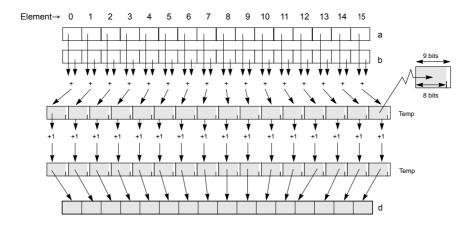
d	а	b	maps to
	vector unsigned char	vector unsigned char	
vector unsigned char	vector unsigned char	vector bool char	1
	vector bool char	vector unsigned char	1
	vector signed char	vector signed char	
vector signed char	vector signed char	vector bool char	
	vector bool char	vector signed char	
vector bool char	vector bool char	vector bool char	
	vector unsigned short	vector unsigned short	
vector unsigned short	vector unsigned short	vector bool short	
	vector bool short	vector unsigned short	
	vector signed short	vector signed short	
vector signed short	vector signed short	vector bool short	vandc d,a,b
	vector bool short	vector signed short	variuc u,a,b
vector bool short	vector bool short	vector bool short	
	vector unsigned int	vector unsigned int]
vector unsigned int	vector unsigned int	vector bool int	1
	vector bool int	vector unsigned int	
	vector signed int	vector signed int	
vector signed int	vector signed int	vector bool int	
	vector bool int	vector signed int	
vector bool int	vector bool int	vector bool int	1
	vector bool int	vector float	1
vector float	vector float	vector bool int	
	vector float	vector float	

Figure 4-21. Logical Bit-Wise AND with Complement

vec_avg vec_avg

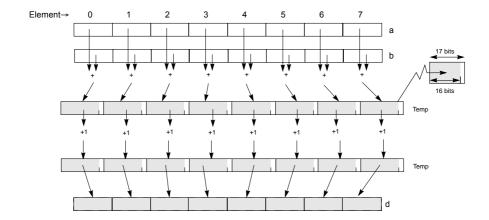
Vector Average

Each element of the result is a rounded average of the corresponding elements of a and b. Intermediate calculations are not limited by the element size. The value 1 is added to the sum of elements in a and b to ensure the result is rounded up. The valid combinations of argument types and the corresponding result types for **d** = vec_avg(**a**,**b**) are shown in Figure 4-22, Figure 4-23, and Figure 4-24.



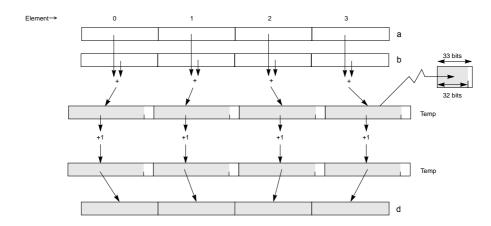
d	а	b	maps to
vector unsigned char	vector unsigned char	vector unsigned char	vavgub d,a,b
vector signed char	vector signed char	vector signed char	vavgsb d,a,b

Figure 4-22. Average Sixteen Integer Elements (8-bit)



d	а	b	maps to
vector unsigned short	vector unsigned short	vector unsigned short	vavguh d,a,b
vector signed short	vector signed short	vector signed short	vavgsh d,a,b

Figure 4-23. Average Eight Integer Elements (16-bit)



d	а	b	maps to
vector unsigned int	vector unsigned int	vector unsigned int	vavguw d,a,b
vector signed int	vector signed int	vector signed int	vavgsw d,a,b

Figure 4-24. Average Four Integer Elements (32-bit)

vec_ceil

vec ceil

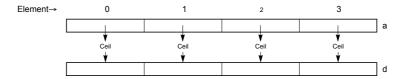
Vector Ceiling

$$\begin{aligned} \mathbf{d} &= \text{vec_ceil}(\mathbf{a}) \\ & & \text{do i=0 to 3} \\ & & \text{d}_{\text{i}} \leftarrow \text{Ceil}(\mathbf{a}_{\text{i}}) \\ & & \text{end} \end{aligned}$$

Each single-precision floating-point element in a is rounded to a single-precision floating-point integer using the rounding mode Round toward +Infinity, and placed into the corresponding word element of d. If an element a_i is infinite, the corresponding element d_i equals a_i . If an element a_i is finite, the corresponding element d_i is the smallest represented floating-point value $\geq a_i$. For example, if the floating-point element was 123.45, the resulting integer would be 124.

If VSCR[NJ] = 1, every denormalized operand element is truncated to 0 before the operation.

The valid argument types and the corresponding result type for $\mathbf{d} = \text{vec_ceil}(\mathbf{a}, \mathbf{b})$ are shown in Figure 4-25.



d	а	maps to
vector float	vector float	vrfip d,a

Figure 4-25. Round to Plus Infinity of Four Floating-Point Integer Elements (32-Bit)

vec_cmpb

vec cmpb

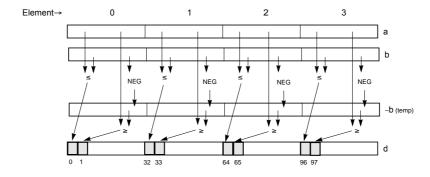
Vector Compare Bounds Floating-Point

```
\begin{split} \mathbf{d} &= \text{vec\_cmpb}(\mathbf{a}, \mathbf{b}) \\ & \text{do i=0 to 3} \\ & d_i \leftarrow 0 \\ & \text{if } \mathbf{a}_i \leq_{\mathrm{fp}} \mathbf{b}_i \\ & \text{then } \mathbf{d}_i[0] \leftarrow 0 \\ & \text{else } \mathbf{d}_i[0] \leftarrow 1 \\ & \text{if } \mathbf{a}_i \geq_{\mathrm{fp}} -\mathbf{b}_i \\ & \text{then } \mathbf{d}_i[1] \leftarrow 0 \\ & \text{else } \mathbf{d}_i[1] \leftarrow 1 \end{split}
```

Each element in a is compared to the corresponding element in b. The 2-bit result indicates whether the element in a is within the bounds specified by the element in b. Bit 0 of each result is 0 if the element in a is less than or equal to the element in b (i.e., in bounds high), and is 1 otherwise (i.e., out of bounds high). Bit 1 of the 2-bit value is 0 if the element in a is greater than or equal to the negative of the element in b (i.e., in bounds low), and is 1 otherwise (i.e., out of bounds low). The 2-bit result is placed into the high-order two bits (bit 0 and 1) of the corresponding element in d (which correspond to bits 0–1, 32–33, 64–65, and 96–97 of d, respectively) and the remaining bits are cleared. If any single-precision floating-point word element in b is negative; the corresponding element in a is out of bounds. If an element in a or b element is a NaN, the two high-order bits of the corresponding result are both 1.

If VSCR[NJ] = 1, every denormalized operand element is truncated to 0 before the comparison.

The valid argument types and the corresponding result type for $\mathbf{d} = \text{vec_cmpb}(\mathbf{a}, \mathbf{b})$ are shown in Figure 4-26.



d	а	b	maps to
vector signed int	vector float	vector float	vcmpbfp d,a,b

Figure 4-26. Compare Bounds of Four Floating-Point Elements (32-Bit)

vec_cmpeq

vec_cmpeq

Vector Compare Equal

```
\mathbf{d} = \text{vec cmpeq}(\mathbf{a}, \mathbf{b})
```

• Integer compare equal:

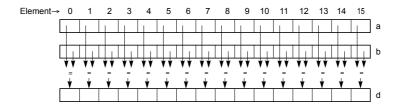
• Floating-point compare equal:

```
do i=0 to 3 if a_i =_{fp} b_i then d_i \leftarrow {}^{32}1 else d_i \leftarrow {}^{32}0 end
```

Each element of the result is all ones if the corresponding element of a is equal to the corresponding element of b. Otherwise, it returns all zeros.

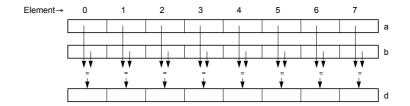
For vector float argument types, if VSCR[NJ] = 1, every denormalized floating-point operand element is truncated to 0 before the comparison.

The valid combinations of argument types and the corresponding result types for **d** = vec_cmpeq(**a**,**b**) are shown in Figure 4-27, Figure 4-28, Figure 4-29, and Figure 4-30.



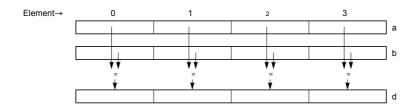
d	а	b	maps to
vector bool char	vector unsigned char	vector unsigned char	vcmpegub d,a,b
	vector signed char	vector signed char	vompequo a,a,o

Figure 4-27. Compare Equal of Sixteen Integer Elements (8-bits)



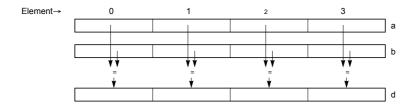
d	а	b	maps to
vector bool short	vector unsigned short	vector unsigned short	vcmpeguh d,a,b
	vector signed short	vector signed short	vempequiru,a,b

Figure 4-28. Compare Equal of Eight Integer Elements (16-Bit)



d	а	b	maps to
vector bool int	vector unsigned int	vector unsigned int	vcmpequw d,a,b
	vector signed int	vector signed int	vempequw u,a,b

Figure 4-29. Compare Equal of Four Integer Elements (32-Bit)



d	а	b	maps to
vector bool int	vector float	vector float	vcmpeqfp d,a,b

Figure 4-30. Compare Equal of Four Floating-Point Elements (32-Bit)

vec_cmpge

vec_cmpge

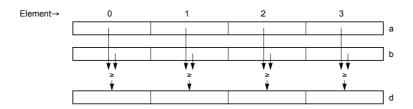
Vector Compare Greater Than or Equal

```
\begin{aligned} \mathbf{d} &= \text{vec\_cmpge}(\mathbf{a}, \mathbf{b}) \\ & \text{do i=0 to 3} \\ & \text{if a}_i \geq_{\text{fp}} b_i \\ & \text{then d}_i \leftarrow ^{32}\mathbf{1} \\ & \text{else d}_i \leftarrow ^{32}\mathbf{0} \\ & \text{end} \end{aligned}
```

Each element of the result is all ones if the corresponding element of a is greater than or equal to the corresponding element of b. Otherwise, it returns all zeros.

If VSCR[NJ] = 1, every denormalized floating-point operand element is truncated to 0 before the comparison.

The valid argument types and the corresponding result type for $\mathbf{d} = \text{vec_cmpge}(\mathbf{a}, \mathbf{b})$ are shown in Figure 4-31.



d	а	b	maps to
vector bool int	vector float	vector float	vcmpgefp d,a,b

Figure 4-31. Compare Greater-Than-or-Equal of Four Floating-Point Elements (32-Bit)

vec_cmpgt

vec_cmpgt

Vector Compare Greater Than

```
\mathbf{d} = \text{vec cmpgt}(\mathbf{a}, \mathbf{b})
```

• Integer compare greater than:

```
\begin{array}{ll} n \ \leftarrow \ \text{number of elements} \\ m \ \leftarrow \ \text{number of bits in an element (128/n)} \\ \text{do i=0 to } n-1 \\ \text{if } a_i \ > \ b_i \\ & \text{then } d_i \ \leftarrow \ ^m 1 \\ & \text{else } d_i \ \leftarrow \ ^m 0 \\ \text{end} \end{array}
```

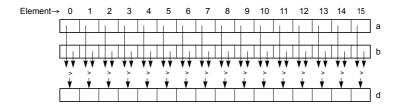
• Floating-point compare greater than:

```
\begin{array}{cccc} \text{do i=0 to 3} \\ \text{if $a_i>_{fp} b_i$} \\ & \text{then $d_i \leftarrow $^{32}1$} \\ & \text{else $d_i \leftarrow $^{32}0$} \\ \text{end} \end{array}
```

Each element of the result is all ones if the corresponding element of a is greater than the corresponding element of b. Otherwise, it returns all zeros.

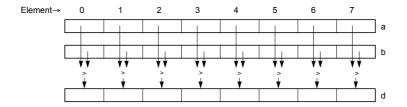
For vector float types, if VSCR[NJ] = 1, every denormalized floating-point operand element is truncated to 0 before the comparison.

The valid combinations of argument types and the corresponding result types for **d** = vec_cmpgt(**a**,**b**) are shown in Figure 4-32, Figure 4-33, Figure 4-34, and Figure 4-35.




d	а	b	maps to
vector bool char	vector unsigned char	vector unsigned char	vcmpgtub d,a,b
vector boor criai	vector signed char	vector signed char	vcmpgtsb d,a,b

Figure 4-32. Compare Greater-Than of Sixteen Integer Elements (8-bits)



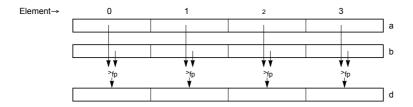
d	а	b	maps to
vector bool short	vector unsigned short	vector unsigned short	vcmpgtuh d,a,b
Vector boor short	vector signed short	vector signed short	vcmpgtsh d,a,b

Figure 4-33. Compare Greater-Than of Eight Integer Elements (16-Bit)



d	а	b	maps to
vector bool int	vector unsigned int	vector unsigned int	vcmpgtuw d,a,b
vector boor int	vector signed int	vector signed int	vcmpgtsw d,a,b

Figure 4-34. Compare Greater-Than of Four Integer Elements (32-Bit)



d	а	b	maps to
vector bool int	vector float	vector float	vcmpgtfp d,a,b

Figure 4-35. Compare Greater-Than of Four Floating-Point Elements (32-Bit)

vec_cmple

vec_cmple


Vector Compare Less Than or Equal

```
\begin{aligned} \mathbf{d} &= \text{vec\_cmple}(\mathbf{a}, \! \mathbf{b}) \\ & \text{do i=0 to 3} \\ & \text{if } \mathbf{a_i} \leq_{\text{fp}} \mathbf{b_i} \\ & \text{then } \mathbf{d_i} \leftarrow ^{32}\mathbf{1} \\ & \text{else } \mathbf{d_i} \leftarrow ^{32}\mathbf{0} \\ & \text{end} \end{aligned}
```

Each element of the result is all ones if the corresponding element of a is less than or equal to the corresponding element of b. Otherwise, it returns all zeros.

If VSCR[NJ] = 1, every denormalized floating-point operand element is truncated to 0 before the comparison.

The valid argument types and the corresponding result type for **d** = vec_cmple(a,b) are shown in Figure 4-36. It is necessary to use the generic name, since the specific operation vec_vcmpgefp does not reverse its operands.



d	а	b	maps to
vector bool int	vector float	vector float	vcmpgefp d,b,a

Figure 4-36. Compare Less-Than-or-Equal of Four Floating-Point Elements (32-Bit)

vec_cmplt

vec_cmplt

Vector Compare Less Than

```
\mathbf{d} = \text{vec cmplt}(\mathbf{a}, \mathbf{b})
```

• Integer compare less than:

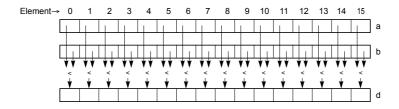
• Floating-point compare less than:

```
\begin{array}{c} \text{do i=0 to 3} \\ \text{if a}_i <_{\text{fp}} b_i \\ & \text{then d}_i \leftarrow ^{32}\mathbf{1} \\ & \text{else d}_i \leftarrow ^{32}\mathbf{0} \end{array}
```

Each element of the result is all ones if the corresponding element of a is less than the corresponding element of b. Otherwise, it returns all zeros.

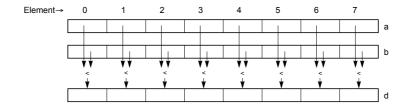
For vector float types, if VSCR[NJ] = 1, every denormalized floating-point operand element is truncated to 0 before the comparison.

The valid combinations of argument types and the corresponding result types for $\mathbf{d} = \text{vec_cmplt}(\mathbf{a}, \mathbf{b})$ are shown in Figure 4-37, Figure 4-38, Figure 4-39, and Figure 4-40. It is necessary to use the generic name, since the specific operations do not reverse their operands.



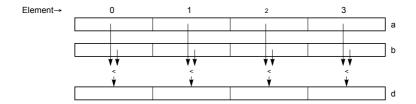
d	а	b	maps to
vector bool char	vector unsigned char	vector unsigned char	vcmpgtub d,b,a
Vector boor criai	vector signed char	vector signed char	vcmpgtsb d,b,a

Figure 4-37. Compare Less-Than of Sixteen Integer Elements (8-bits)



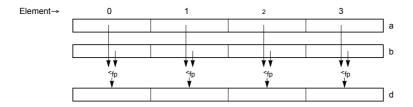
d	а	b	maps to
vector bool short	vector unsigned short	vector unsigned short	vcmpgtuh d,b,a
Vector boor short	vector signed short	vector signed short	vcmpgtsh d,b,a

Figure 4-38. Compare Less-Than of Eight Integer Elements (16-Bit)



d	а	b	maps to
vector bool int	vector unsigned int	vector unsigned int	vcmpgtuw d,b,a
vector boor int	vector signed int	vector signed int	vcmpgtsw d,b,a

Figure 4-39. Compare Less-Than of Four Integer Elements (32-Bit)



d	а	b	maps to
vector bool int	vector float	vector float	vcmpgtfp d,b,a

Figure 4-40. Compare Less-Than of Four Floating-Point Elements (32-Bit)

vec_ctf vec_ctf

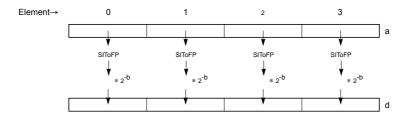
Vector Convert from Fixed-Point Word

```
\begin{aligned} \mathbf{d} &= \text{vec\_ctf}(\mathbf{a}, \mathbf{b}) \\ &\text{do i=0 to 3} \\ &\text{d}_{\mathbf{i}} \leftarrow \text{SIToFP}(\mathbf{a}_{\mathbf{i}}) * 2^{-\mathbf{b}} \\ &\text{end} \end{aligned}
```

Each element of the result is the closest floating-point representation of the number obtained by dividing the corresponding element of a by 2 to the power of b.

The operation is independent of VSCR[NJ].

The valid argument types and the corresponding result type for $\mathbf{d} = \text{vec_ctf}(\mathbf{a}, \mathbf{b})$ are shown in Figure 4-41.



d	а	b	maps to
vector float	vector unsigned int	5-bit unsigned literal	vcfux d,a,b
vector noat	vector signed int	5-bit unsigned literal	vcfsx d,a,b

Figure 4-41. Convert Four Integer Elements to Four Floating-Point Elements (32-Bit)

vec_cts vec_cts

Vector Convert to Signed Fixed-Point Word Saturated

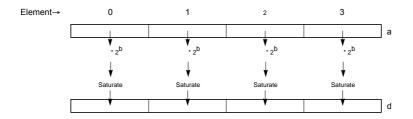
```
d = \text{vec\_cts}(\mathbf{a}, \mathbf{b})
do i = 0 \text{ to } 3
d_i \leftarrow \text{Saturate}(\mathbf{a}_i * 2^{\mathbf{b}})
and
```

Each element of the result is the saturated signed value obtained after truncating the product of the corresponding element of a and 2 to the power of b.

If VSCR[NJ] = 1, every denormalized floating-point operand element is truncated to 0 before the operation.

If saturation occurs, VSCR[SAT] is set (see Table 4-1).

The valid argument types and the corresponding result type for $\mathbf{d} = \text{vec_cts}(\mathbf{a}, \mathbf{b})$ are shown in Figure 4-42.



d	а	b	maps to
vector signed int	vector float	5-bit unsigned literal	vctsxs d,a,b

Figure 4-42. Convert Four Floating-Point Elements to Four Saturated Signed Integer Elements (32-Bit)

vec_ctu vec_ctu

Vector Convert to Unsigned Fixed-Point Word Saturated

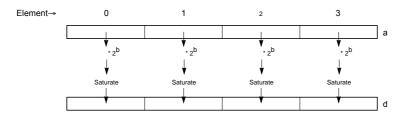
```
\begin{aligned} \mathbf{d} &= \text{vec\_ctu}(\mathbf{a}, \mathbf{b}) \\ & \text{do i=0 to 3} \\ & \text{d}_{\text{i}} \leftarrow \text{Saturate } (\mathbf{a}_{\text{i}} * 2^{\mathbf{b}}) \\ & \text{end} \end{aligned}
```

Each element of the result is the saturated unsigned value obtained after truncating the number obtained by multiplying the corresponding element of a by 2 to the power of b.

If VSCR[NJ] = 1, every denormalized floating-point operand element is truncated to 0 before the operation.

If saturation occurs, VSCR[SAT] is set (see Table 4-1).

The valid argument types and the corresponding result type for $\mathbf{d} = \text{vec_ctu}(\mathbf{a}, \mathbf{b})$ are shown in Figure 4-43.



d	а	b	maps to
vector unsigned int	vector float	5-bit unsigned literal	vctuxs d,a,b

Figure 4-43. Convert Four Floating-Point Elements to Four Saturated Unsigned Integer Elements (32-Bit)

vec_dss vec_dss

Vector Data Stream Stop

DataStreamPrefetchControl ← "stop" | a

Each operation stops cache touches for the data stream associated with tag a. The result is void. The valid argument type for vec_dss(a) is shown in Table 4-4. The result type is void.

Table 4-4. vec_dss—Vector Data Stream Stop Argument Types

а	maps to
2-bit unsigned literal	dss a

vec_dssall

vec_dssall

Vector Stream Stop All

vec_dssall()

DataStreamPrefetchControl ← "stop"

The operation stops cache touches for all data streams. All argument and result types for vec_dssall() are void. vec_dssall maps to the dssall instruction.

vec_dst vec_dst

Vector Data Stream Touch

```
\label{eq:vec_dst} \begin{split} \text{vec\_dst}(\mathbf{a}, \mathbf{b}, \mathbf{c}) \\ & \quad \text{addr}[0:63] \leftarrow \mathbf{a} \\ & \quad \text{DataStreamPrefetchControl} \leftarrow \text{"start"} \parallel \mathbf{c} \parallel \mathbf{0} \parallel \mathbf{b} \parallel \text{addr} \end{split}
```

Each operation initiates cache touches for loads for the data stream associated with tag c at the address a using the data block in b. The result type is void.

The a type may also be a pointer to a const-qualified type. Plain char * is excluded in the mapping for a.

The b type is encoded for 32-bit as follows:

- Block size: b[3:7] if b[3:7] != 0; otherwise 32
- Block count: b[8:15] if b[8:15] != 0; otherwise 256
- Block stride: b[16:31] if b[16:31] != 0; otherwise 32768

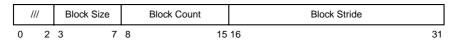


Figure 4-44. Format of b Type (32-bit)

The b type is encoded for 64-bit as follows:

- Block size: b[35:39] if b[35:39] != 0; otherwise 32
- Block count: b[40:47] if b[40:47] != 0; otherwise 256
- Block stride: b[48:63] if b[48:63] != 0; otherwise 32768

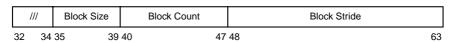


Figure 4-45. Format of b Type (64-bit)

The c type is a 2-bit unsigned literal tag used to identify a specific data stream. Up to four streams can be set up with this mechanism.

The valid combinations of argument types for vec_dst(a,b,c) are shown in Table 4-5. The result type is void.

Table 4-5. vec_dst—Vector Data Stream Touch Argument Types

		1	1
а	b	С	maps to
vector unsigned char *	any integral type	2-bit unsigned literal	
vector signed char *	any integral type	2-bit unsigned literal	
vector bool char *	any integral type	2-bit unsigned literal	
vector unsigned short *	any integral type	2-bit unsigned literal	
vector signed short *	any integral type	2-bit unsigned literal	
vector bool short *	any integral type	2-bit unsigned literal	
vector pixel *	any integral type	2-bit unsigned literal	
vector unsigned int *	any integral type	2-bit unsigned literal	
vector signed int *	any integral type	2-bit unsigned literal	
vector bool int *	any integral type	2-bit unsigned literal	dst a,b,c
vector float *	any integral type	2-bit unsigned literal	
unsigned char *	any integral type	2-bit unsigned literal	
signed char *	any integral type	2-bit unsigned literal	
unsigned short *	any integral type	2-bit unsigned literal	
short *	any integral type	2-bit unsigned literal	
unsigned int *	any integral type	2-bit unsigned literal	
int *	any integral type	2-bit unsigned literal	
unsigned int *	any integral type	2-bit unsigned literal	
float *	any integral type	2-bit unsigned literal	

vec_dstst

vec dstst

Vector Data Stream Touch for Store

```
\label{eq:vec_dstst} \begin{split} & \text{vec\_dstst}(\mathbf{a}, \mathbf{b}, \mathbf{c}) \\ & \text{addr}[0:63] \leftarrow \mathbf{a} \\ & \text{DataStreamPrefetchControl} \leftarrow \text{"start"} \parallel \mathbf{0} \parallel \text{static} \parallel \mathbf{b} \parallel \text{addr} \end{split}
```

Each operation initiates cache touches for stores for the data stream associated with tag c at the address a using the data block in b. The result type is void.

The a type may also be a pointer to a const-qualified type. Plain char * is excluded in the mapping for a.

The b type is encoded for 32-bit as follows:

- Block size: b[3:7] if b[3:7] != 0; otherwise 32
- Block count: b[8:15] if b[8:15] != 0; otherwise 256
- Block stride: b[16:31] if b[16:31] != 0; otherwise 32768

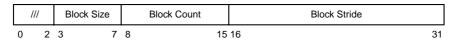


Figure 4-46. Format of b Type (32-bit)

The b type is encoded for 64-bit as follows:

- Block size: b[35:39] if b[35:39] != 0; otherwise 32
- Block count: b[40:47] if b[40:47] != 0; otherwise 256
- Block stride: b[48:63] if b[48:63] != 0; otherwise 32768

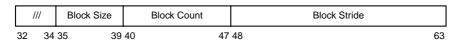


Figure 4-47. Format of b Type (64-bit)

The c type is a 2-bit unsigned literal tag used to identify a specific data stream. Up to four streams can be set up with this mechanism.

The valid combinations of argument types for vec_dstst(a,b,c) are shown in Table 4-6. The result type is void.

Table 4-6. vec_dstst—Vector Data Stream for Touch Store Argument Types

а	b	С	maps to
vector unsigned char *	any integral type	2-bit unsigned literal	
vector signed char *	any integral type	2-bit unsigned literal	
vector bool char *	any integral type	2-bit unsigned literal	
vector unsigned short *	any integral type	2-bit unsigned literal	
vector signed short *	any integral type	2-bit unsigned literal	
vector bool short *	any integral type	2-bit unsigned literal	
vector pixel *	any integral type	2-bit unsigned literal	
vector unsigned int *	any integral type	2-bit unsigned literal	
vector signed int *	any integral type	2-bit unsigned literal	
vector bool int *	any integral type	2-bit unsigned literal	dstst a,b,c
vector float *	any integral type	2-bit unsigned literal	
unsigned char *	any integral type	2-bit unsigned literal	
signed char *	any integral type	2-bit unsigned literal	
unsigned short *	any integral type	2-bit unsigned literal	
short *	any integral type	2-bit unsigned literal	
unsigned int *	any integral type	2-bit unsigned literal	
int *	any integral type	2-bit unsigned literal	
unsigned int *	any integral type	2-bit unsigned literal	
float *	any integral type	2-bit unsigned literal	

vec_dststt

vec dststt

Vector Data Stream Touch for Store Transient

```
\label{eq:vec_dststt} \begin{aligned} &\text{vec\_dststt}(\mathbf{a}, \mathbf{b}, \mathbf{c}) \\ &\text{addr}[0:63] \leftarrow \mathbf{a} \\ &\text{DataStreamPrefetchControl} \leftarrow \text{"start"} \parallel 1 \parallel \text{static} \parallel \mathbf{b} \parallel \text{addr} \end{aligned}
```

Each operation initiates cache touches for transient stores for the data stream associated with tag c at the address a using the data block in b. The result type is void.

The a type may also be a pointer to a const-qualified type. Plain char * is excluded in the mapping for a.

The b type is encoded for 32-bit as follows:

- Block size: b[3:7] if b[3:7] != 0; otherwise 32
- Block count: b[8:15] if b[8:15] != 0; otherwise 256
- Block stride: b[16:31] if b[16:31] != 0; otherwise 32768

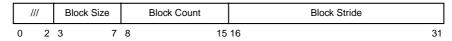


Figure 4-48. Format of b Type (32-bit)

The b type is encoded for 64-bit as follows:

- Block size: b[35:39] if b[35:39] != 0; otherwise 32
- Block count: b[40:47] if b[40:47] != 0; otherwise 256
- Block stride: b[48:63] if b[48:63] != 0; otherwise 32768

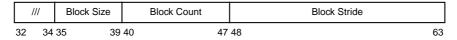


Figure 4-49. Format of b Type (64-bit)

The c type is a 2-bit unsigned literal tag used to identify a specific data stream. Up to four streams can be set up with this mechanism.

The valid combinations of argument types for vec_dststt(a,b,c) are shown in Table 4-7. The result type is void.

Table 4-7. vec_dststt—Vector Data Stream Touch for Store Transient Argument Types

а	b	С	maps to
vector unsigned char *	any integral type	2-bit unsigned literal	
vector signed char *	any integral type	2-bit unsigned literal	
vector bool char *	any integral type	2-bit unsigned literal	
vector unsigned short *	any integral type	2-bit unsigned literal	
vector signed short *	any integral type	2-bit unsigned literal	
vector bool short *	any integral type	2-bit unsigned literal	
vector pixel *	any integral type	2-bit unsigned literal	
vector unsigned int *	any integral type	2-bit unsigned literal	
vector signed int *	any integral type	2-bit unsigned literal	
vector bool int *	any integral type	2-bit unsigned literal	dststt a,b,c
vector float *	any integral type	2-bit unsigned literal	
unsigned char *	any integral type	2-bit unsigned literal	
signed char *	any integral type	2-bit unsigned literal	
unsigned short *	any integral type	2-bit unsigned literal	
short *	any integral type	2-bit unsigned literal	
unsigned int *	any integral type	2-bit unsigned literal	
int *	any integral type	2-bit unsigned literal	
unsigned int *	any integral type	2-bit unsigned literal	
float *	any integral type	2-bit unsigned literal	

vec_dstt vec_dstt

Vector Data Stream Touch Transient

```
\label{eq:vec_dstt} \begin{split} \text{vec\_dstt}(\mathbf{a}, \mathbf{b}, \mathbf{c}) \\ & \quad \text{addr}[0:63] \leftarrow \mathbf{a} \\ & \quad \text{DataStreamPrefetchControl} \leftarrow \text{"start"} \parallel \mathbf{c} \parallel 1 \parallel \mathbf{b} \parallel \text{addr} \end{split}
```

Each operation initiates cache touches for transient loads for the data stream associated with tag c at the address a using the data block in b. The result type is void.

The a type may also be a pointer to a const-qualified type. Plain char * is excluded in the mapping for a.

The b type is encoded for 32-bit as follows:

- Block size: b[3:7] if b[3:7] != 0; otherwise 32
- Block count: b[8:15] if b[8:15] != 0; otherwise 256
- Block stride: b[16:31] if b[16:31] != 0; otherwise 32768

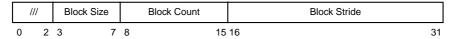


Figure 4-50. Format of b Type (32-bit)

The b type is encoded for 64-bit as follows:

- Block size: b[35:39] if b[35:39] != 0; otherwise 32
- Block count: b[40:47] if b[40:47] != 0; otherwise 256
- Block stride: b[48:63] if b[48:63] != 0; otherwise 32768

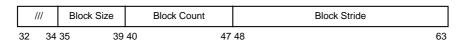


Figure 4-51. Format of b Type (64-bit)

The c type is a 2-bit unsigned literal tag used to identify a specific data stream. Up to four streams can be set up with this mechanism.

The valid combinations of argument types for vec_dstt(a,b,c) are shown in Table 4-8. The result type is void.

Table 4-8. vec_dstt—Vector Data Stream Touch Transient Argument Types

а	b	С	maps to
vector unsigned char *	any integral type	2-bit unsigned literal	
vector signed char *	any integral type	2-bit unsigned literal	
vector bool char *	any integral type	2-bit unsigned literal	
vector unsigned short *	any integral type	2-bit unsigned literal	
vector signed short *	any integral type	2-bit unsigned literal	
vector bool short *	any integral type	2-bit unsigned literal	
vector pixel *	any integral type	2-bit unsigned literal	
vector unsigned int *	any integral type	2-bit unsigned literal	
vector signed int *	any integral type	2-bit unsigned literal	
vector bool int *	any integral type	2-bit unsigned literal	dst a,b,c
vector float *	any integral type	2-bit unsigned literal	
unsigned char *	any integral type	2-bit unsigned literal	
signed char *	any integral type	2-bit unsigned literal	
unsigned short *	any integral type	2-bit unsigned literal	
short *	any integral type	2-bit unsigned literal	
unsigned int *	any integral type	2-bit unsigned literal	
int *	any integral type	2-bit unsigned literal	
unsigned int *	any integral type	2-bit unsigned literal	
float *	any integral type	2-bit unsigned literal	

vec_expte

vec_expte

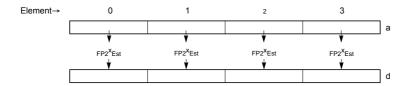
Vector Is 2 Raised to the Exponent Estimate Floating-Point

```
\mathbf{d} = \text{vec\_expte}(\mathbf{a})
\text{do i=0 to 3}
d_i \leftarrow \text{FP2}^X \text{Est}(a_i)
end
```

Each element of the result is an estimate of 2 raised to the corresponding element of a.

If VSCR[NJ] = 1, every denormalized operand element is truncated to a 0 of the same sign before the operation is carried out, and each denormalized result element is truncated to a 0 of the same sign.

The valid argument type and corresponding result type for $\mathbf{d} = \text{vec}_{\mathbf{a}}$ are shown in Figure 4-52.



d	а	maps to
vector float	vector float	vexptefp d,a

Figure 4-52. 2 Raised to the Exponent Estimate Floating-Point for Four Floating-Point Elements (32-Bit)

vec_floor

vec_floor

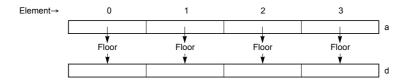
Vector Floor

```
\begin{aligned} \mathbf{d} &= \text{vec\_floor}(\mathbf{a}) \\ & \text{do i=0 to 3} \\ & \textbf{d}_{\mathbf{i}} \leftarrow \text{Floor}(\mathbf{a}_{\mathbf{i}}) \\ & \text{end} \end{aligned}
```

Each single-precision floating-point word element in a is rounded to a single-precision floating-point integer using the rounding mode Round towards—Infinity, and placed into the corresponding word element of d. Each element of the result is thus the largest representable floating-point integer not greater than a. For example, if the floating-point element was 123.85, the resulting integer would be 123.

If VSCR[NJ] = 1, every denormalized operand element is truncated to 0 before rounding.

The valid argument type and corresponding result type for $\mathbf{d} = \text{vec}_{\mathbf{d}}$ are shown in Figure 4-53.



d	а	maps to
vector float	vector float	vrfim d,a

Figure 4-53. Round to Minus Infinity of Four Floating-Point Integer Elements (32-Bit)

vec_ld vec_ld

Vector Load Indexed

```
d = \text{vec\_ld}(a,b)
EA \leftarrow \text{BoundAlign}(a+b,16)
d \leftarrow \text{MEM}(EA,16)
```

Each operation performs a 16-byte load at a 16-byte aligned address. The a is taken to be an integer value, while b is a pointer. BoundAlign(a+b,16) is the largest value less than or equal to a + b that is a multiple of 16. This load is the one that is generated for a loading dereference of a pointer to a vector type. The b type may also be a pointer to a const-qualified type. Plain char * is excluded in the mapping for b. The valid combinations of argument types and the corresponding result types for d = vec_ld(a,b) are shown in Table 4-9.

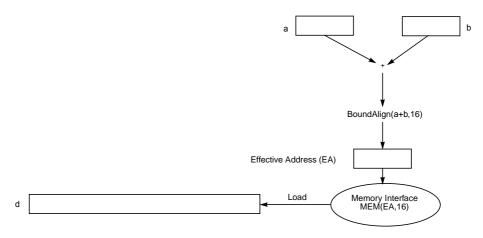


Figure 4-54. Vector Load Indexed Operation

Table 4-9. vec_ld—Load Vector Indexed Argument Types

d	а	b	maps to
vector unsigned char	any integral type	vector unsigned char *	
vector unsigned char	any integral type	unsigned char *	
vector signed char	any integral type	vector signed char *	
vector signed char	any integral type	signed char *	
vector bool char	any integral type	vector bool char *	
vector unsigned short	any integral type	vector unsigned short *	
vector unsigned short	any integral type	unsigned short *	
vector signed short	any integral type	vector signed short *	
vector signed short	any integral type	short *	
vector bool short	any integral type	vector bool short *	lvx d,a,b
vector pixel	any integral type	vector pixel *	147 (4,4,5
	any integral type	vector unsigned int *	
vector unsigned int	any integral type	unsigned int*	
	any integral type	unsigned int *	
	any integral type	vector signed int *	
vector signed int	any integral type	int *	
	any integral type	int *	
vector bool int	any integral type	vector bool int *	
vector float	any integral type	vector float *	
vootor noat	any integral type	float *	

vec_lde vec_lde

Vector Load Element Indexed

```
\begin{split} \mathbf{d} &= \text{vec\_lde}(\mathbf{a}, \mathbf{b}) \\ & \quad \quad \text{s} \leftarrow 16/(\text{number of elements}) \\ & \quad \quad \text{EA} \leftarrow \text{BoundAlign}(\mathbf{a} + \mathbf{b}, \mathbf{s}) \\ & \quad \quad \text{i} \leftarrow \text{mod}(\text{EA}, 16)/\text{s} \\ & \quad \quad \text{d}_{\text{i}} \leftarrow \text{MEM}(\text{EA}, \mathbf{s}) \end{split}
```

Each operation loads a single element into the position in the vector register corresponding to its address, leaving the remaining elements of the register undefined. The a is taken to be an integer value, while b is a pointer. BoundAlign(a+b,s) is the largest value less than or equal to $\mathbf{a} + \mathbf{b}$ that is a multiple of s, where s is 1 for char pointers, 2 for short pointers, and 4 for int or float pointers. The b type may also be a pointer to a const-qualified type. Plain char * is excluded in the mapping for b. The valid combinations of argument types and the corresponding result types for $\mathbf{d} = \text{vec_lde}(\mathbf{a}, \mathbf{b})$ are shown in Table 4-10.

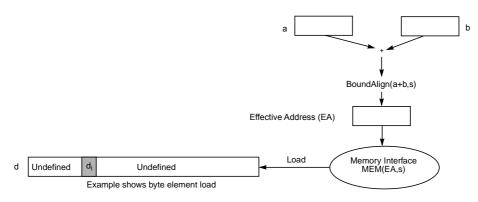


Figure 4-55. Vector Load Element Indexed Operation

Table 4-10. vec_lde(a,b) — Vector Load Element Indexed Argument Types

d	а	b	Maps to
vector unsigned char	any integral type	unsigned char *	lvebx d,a,b
vector signed char	any integral type	signed char *	ivebx u,a,b
vector unsigned short	any integral type	unsigned short *	lvehx d,a,b
vector signed short	any integral type	short *	iverix u,a,b
vector unsigned int	any integral type	unsigned int *	
vector unsigned int	any integral type	unsigned int *	lvewx d,a,b
vector signed int	any integral type	int *	ivewx u,a,b
vector float	any integral type	float *	

vec_ldl vec_ldl

Vector Load Indexed LRU

```
d = \text{vec\_ldl}(\mathbf{a}, \mathbf{b})
EA \leftarrow \text{BoundAlign}(\mathbf{a} + \mathbf{b}, 16)
d \leftarrow \text{MEM}(EA, 16)
```

Each operation performs a 16-byte load at a 16-byte aligned address. The a is taken to be an integer value, while b is a pointer. BoundAlign(a+b,16) is the largest value less than or equal to a + b that is a multiple of 16. These operations mark the cache line as least-recently-used. The b type may also be a pointer to a const-qualified type. Plain char * is excluded in the mapping for b. The valid combinations of argument types and the corresponding result types for d = vec_ldl(a,b) are shown in Table 4-11.

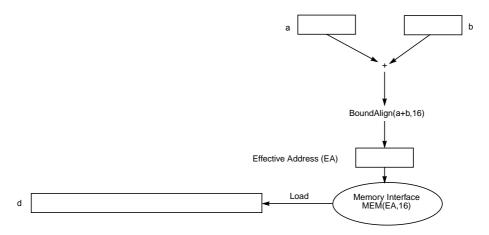


Figure 4-56. Vector Load Indexed LRU Operation

Table 4-11. vec_ldl—Vector Load Indexed LRU Argument Types

d	а	b	Maps to
vector uncigned abor	any integral type	vector unsigned char *	
vector unsigned char	any integral type	unsigned char *	
vector signed char	any integral type	vector signed char *	
vector signed char	any integral type	signed char *	
vector bool char	any integral type	vector bool char *	
vector unsigned short	any integral type	vector unsigned short *	
vector unsigned short	any integral type	unsigned short *	
vector signed short	any integral type	vector signed short *	
vector signed short	any integral type	short *	lvxl d,a,b
vector bool short	any integral type	vector bool short *	IVXI U,a,D
vector pixel	any integral type	vector pixel *	
vector unsigned int	any integral type	vector unsigned int *	
vector unsigned int	any integral type	unsigned int *	
vootor signed int	any integral type	vector signed int *	
vector signed int	any integral type	int *	
vector bool int	any integral type	vector bool int *	
vector float	any integral type	vector float *	
vector noat	any integral type	float *	

vec_loge

vec_loge

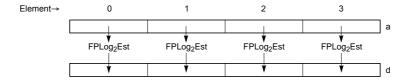
Vector Log₂ Estimate Floating-Point

```
\begin{aligned} \mathbf{d} &= \text{vec\_loge}(\mathbf{a}) \\ &\quad \text{do i=0 to 3} \\ &\quad \mathbf{d_i} \leftarrow \text{FPLog}_2\text{Est}(\mathbf{a_i}) \\ &\quad \text{end} \end{aligned}
```

Each element of the result is an estimate of the logarithm to base 2 of the corresponding element of a.

If VSCR[NJ] = 1, every denormalized operand element is truncated to a 0 of the same sign before the operation is carried out.

The valid argument type and corresponding result type for $\mathbf{d} = \text{vec_loge}(\mathbf{a})$ are shown in Figure 4-57



d	а	maps to
vector float	vector float	vlogefp d,a

Figure 4-57. Log₂ Estimate Floating-Point for Four Floating-Point Elements (32-Bit)

vec_lvsl vec_lvsl

Vector Load for Shift Left

```
\mathbf{d} = \text{vec lvsl}(\mathbf{a}, \mathbf{b})
       EA \leftarrow a + b
       sh \leftarrow EA[28:31]
       if sh = 0x0 then d \leftarrow 0x000102030405060708090A0B0C0D0E0F
       if sh = 0x1 then d \leftarrow 0x0102030405060708090A0B0C0D0E0F10
       if sh = 0x2 then d \leftarrow 0x02030405060708090A0B0C0D0E0F1011
       if sh = 0x3 then \mathbf{d} \leftarrow 0x030405060708090A0B0C0D0E0F101112
       if sh = 0x4 then d \leftarrow 0x0405060708090A0B0C0D0E0F10111213
       if sh = 0x5 then d \leftarrow 0x05060708090A0B0C0D0E0F1011121314
       if sh = 0x6 then d \leftarrow 0x060708090A0B0C0D0E0F101112131415
       if sh = 0x7 then \mathbf{d} \leftarrow 0x0708090A0B0C0D0E0F10111213141516
       if sh = 0x8 then \mathbf{d} \leftarrow 0x08090A0B0C0D0E0F1011121314151617
       if sh = 0x9 then \mathbf{d} \leftarrow 0x090A0B0C0D0E0F101112131415161718
       if sh = 0xA then \mathbf{d} \leftarrow 0x0A0B0C0D0E0F10111213141516171819
       if sh = 0xB then \mathbf{d} \leftarrow 0x0B0C0D0E0F101112131415161718191A
       if sh = 0xC then d \leftarrow 0x0C0D0E0F101112131415161718191A1B
       if sh = 0xD then d \leftarrow 0x0D0E0F101112131415161718191A1B1C
       if sh = 0xE then \mathbf{d} \leftarrow 0x0E0F101112131415161718191A1B1C1D
       if sh = 0xF then d \leftarrow 0x0F101112131415161718191A1B1C1D1E
```

Each operation generates a permutation useful for aligning data from an unaligned address. The b type may also be a pointer to a const- or volatile-qualified type.

Plain char * is excluded in the mapping for b. The valid combination of argument types and the corresponding result type for **d** = vec_lvsl(**a**,**b**) are shown in Table 4-12.

maps to unsigned char * any integral type signed char * any integral type unsigned short * any integral type vector unsigned char any integral type short * lvsl d.a.b unsigned int * any integral type any integral type int * any integral type float *

Table 4-12. vec lvsl—Load Vector for Shift Left Argument Types

vec_lvsr

vec lvsr

Vector Load Shift Right

```
\mathbf{d} = \text{vec lvsr}(\mathbf{a}, \mathbf{b})
       EA \leftarrow a + b
       sh \leftarrow EA[28:31]
       if sh=0x0 then d \leftarrow 0x101112131415161718191A1B1C1D1E1F
       if sh=0x1 then d \leftarrow 0x0F101112131415161718191A1B1C1D1E
       if sh=0x2 then d \leftarrow 0x0E0F101112131415161718191A1B1C1D
       if sh=0x3 then d \leftarrow 0x0D0E0F101112131415161718191A1B1C
       if sh=0x4 then d \leftarrow 0x0C0D0E0F101112131415161718191A1B
       if sh=0x5 then d \leftarrow 0x0B0C0D0E0F101112131415161718191A
       if sh=0x6 then d \leftarrow 0x0A0B0C0D0E0F10111213141516171819
       if sh=0x7 then d \leftarrow 0x090A0B0C0D0E0F101112131415161718
       if sh=0x8 then \mathbf{d} \leftarrow 0x08090A0B0C0D0E0F1011121314151617
       if sh=0x9 then d \leftarrow 0x0708090A0B0C0D0E0F10111213141516
       if sh=0xA then \mathbf{d} \leftarrow 0x060708090A0B0C0D0E0F101112131415
       if sh=0xB then \mathbf{d} \leftarrow 0x05060708090A0B0C0D0E0F1011121314
       if sh=0xC then \mathbf{d} \leftarrow 0x0405060708090A0B0C0D0E0F10111213
       if sh=0xD then \mathbf{d} \leftarrow 0x030405060708090A0B0C0D0E0F101112
       if sh=0xE then \mathbf{d} \leftarrow 0x02030405060708090A0B0C0D0E0F1011
       if sh=0xF then \mathbf{d} \leftarrow 0x0102030405060708090A0B0C0D0E0F10
```

Each operation generates a permutation useful for aligning data from an unaligned address. The b type may also be a pointer to a const- or volatile-qualified type. Plain char * is excluded in the mapping for b. The valid combinations of argument types and the corresponding result type for **d** = vec lvsr(**a**,**b**) are shown in Table 4-13.

h Maps to unsigned char * any integral type signed char * any integral type unsigned short * any integral type vector unsigned char any integral type short * lvsr d.a.b unsigned int * any integral type any integral type int * any integral type float *

Table 4-13. vec lvsr-Vector Load for Shift Right Argument Types

vec madd

vec madd

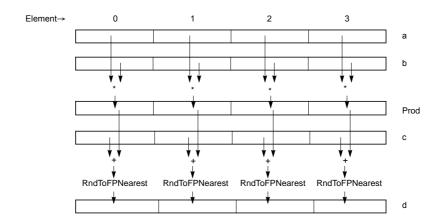
Vector Multiply Add

```
\begin{aligned} \mathbf{d} &= \text{vec\_madd}(\mathbf{a}, \mathbf{b}, \mathbf{c}) \\ & \text{do } \mathbf{i} \text{=0 to 3} \\ & \text{d}_{\mathbf{i}} \leftarrow \text{RndToFPNearest}(\mathbf{a}_{\mathbf{i}} \ * \ \mathbf{b}_{\mathbf{i}} \ + \ \mathbf{c}_{\mathbf{i}}) \end{aligned}
```

Each element of the result is the sum of the corresponding element of c and the product of the corresponding elements of a and b.

If VSCR[NJ] = 1, every denormalized operand element is truncated to a 0 of the same sign before the operation is carried out, and each denormalized result element truncates to a 0 of the same sign.

The valid argument types and the corresponding result type for $\mathbf{d} = \text{vec}_{\mathtt{madd}(\mathbf{a}, \mathbf{b}, \mathbf{c})}$ are shown in Figure 4-58



d	а	b	С	maps to
vector float	vector float	vector float	vector float	vmaddfp d,a,b,c

Figure 4-58. Multiply-Add Four Floating-Point Elements (32-Bit)

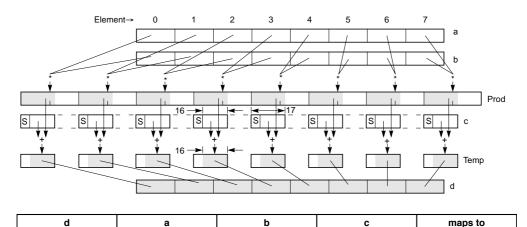
vec_madds

vec_madds

Vector Multiply Add Saturated

```
\begin{aligned} \mathbf{d} &= \text{vec\_madds}(\mathbf{a}, \mathbf{b}, \mathbf{c}) \\ &\text{do i=0 to 7} \\ &\text{d}_{\underline{i}} \leftarrow \text{Saturate}((\mathbf{a}_{\underline{i}} * \mathbf{b}_{\underline{i}})/2^{15} + \mathbf{c}_{\underline{i}}) \end{aligned}
```

Each element of the result is the 16-bit saturated sum of the corresponding element of c and the high-order 17 bits of the product of the corresponding elements of a and b. If saturation occurs, VSCR[SAT] is set (see Table 4-1). The valid argument types and the corresponding result type for **d** = vec_madds(**a**,**b**,**c**) are shown in Figure 4-59.



vector signed short

vector signed short

Figure 4-59. Multiply-Add Four Floating-Point Elements (32-Bit)

vector signed short

vector signed short

vmhaddshs d,a,b,c

vec_max vec_max

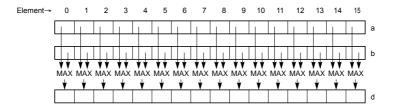
Vector Maximum

```
\begin{aligned} \mathbf{d} &= \text{vec\_max}(\mathbf{a}, \mathbf{b}) \\ & \quad \text{n} &\leftarrow \text{number of elements} \\ & \quad \text{do } i \text{=0 to } n \text{-} 1 \\ & \quad \text{d}_i \leftarrow \text{MAX}(\mathbf{a}_i, \mathbf{b}_i) \end{aligned}
```

Each element of the result is the larger of the corresponding elements of a and b.

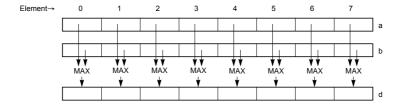
For vector float argument types, if VSCR[NJ] is set, every denormalized operand element is truncated to a 0 of the same sign before the operation is carried out, and each denormalized result element truncates to a 0 of the same sign. The maximum of +0.0 and -0.0 is +0.0. The maximum of any value and a NaN is a QNaN.

The valid combinations of argument types and the corresponding result types for **d** = vec max(**a**,**b**) are shown in Figure 4-60, Figure 4-61, Figure 4-62, and Figure 4-63.



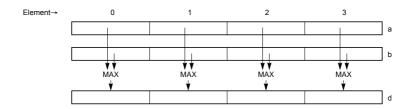
d	а	b	maps to
vector unsigned char	vector unsigned char	vector unsigned char	
	vector unsigned char	vector bool char	vmaxub d,a,b
	vector bool char	vector unsigned char	
	vector signed char	vector signed char	
vector signed char	vector signed char	vector bool char	vmaxsb d,a,b
	vector bool char	vector signed char	

Figure 4-60. Maximum of Sixteen Integer Elements (8-Bit)



d	а	b	maps to
vector unsigned short	vector unsigned short	vector unsigned short	
	vector unsigned short	vector bool short	vmaxuh d,a,b
	vector bool short	vector unsigned short	
vector signed short	vector signed short	vector signed short	
	vector signed short	vector bool short	vmaxsh d,a,b
	vector bool short	vector signed short	

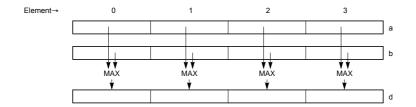
Figure 4-61. Maximum of Eight Integer Elements (16-bit)



d	а	b	maps to
vector unsigned int	vector unsigned int	vector unsigned int	
	vector unsigned int	vector bool int	vmaxuw d,a,b
	vector bool int	vector unsigned int	
	vector signed int	vector signed int	
vector signed int	vector signed int	vector bool int	vmaxsw d,a,b
	vector bool int	vector signed int	

Figure 4-62. Maximum of Four Integer Elements (32-bit)

Generic and Specific AltiVec Operations



d	а	b	maps to
vector float	vector float	vector float	vmaxfp d,a,b

Figure 4-63. Maximum of Four Floating-Point Elements (32-bit)


vec_mergeh

vec_mergeh

Vector Merge High

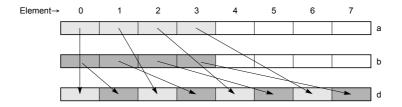
```
\begin{aligned} \mathbf{d} &= \text{vec\_mergeh}(\mathbf{a}, \mathbf{b}) \\ & \quad \text{m} \leftarrow (\text{number of elements})/2 \\ & \quad \text{do } i \text{=0 to m-1} \\ & \quad \text{d}_{2i} \leftarrow \mathbf{a}_i \\ & \quad \text{d}_{2i+1} \leftarrow \mathbf{b}_i \\ & \quad \text{end} \end{aligned}
```

The even elements of the result are obtained left-to-right from the high elements of a. The odd elements of the result are obtained left-to-right from the high elements of b. The valid combinations of argument types and the corresponding result types for **d** = vec mergeh(**a**,**b**) are shown in Figure 4-64, Figure 4-65, and Figure 4-66.



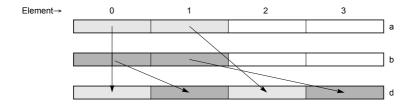
d	а	b	maps to
vector unsigned char	vector unsigned char	vector unsigned char	
vector signed char	vector signed char	vector signed char	vmrghb d,a,b
vector bool char	vector bool char	vector bool char	

Figure 4-64. Merge Eight High-Order Elements (8-Bit)



d	а	b	maps to
vector unsigned short	vector unsigned short	vector unsigned short	
vector signed short	vector signed short	vector signed short	vmrghh d,a,b
vector bool short	vector bool short	vector bool short	viiligilii u,a,b
vector pixel	vector pixel	vector pixel	

Figure 4-65. Merge Four High-Order Elements (16-bit)



d	а	b	maps to
vector unsigned int	vector unsigned int	vector unsigned int	
vector signed int	vector signed int	vector signed int	vmrghw d,a,b
vector bool int	vector bool int	vector bool int	viiligilw u,a,b
vector float	vector float	vector float	

Figure 4-66. Merge Two High-Order Elements (32-bit)

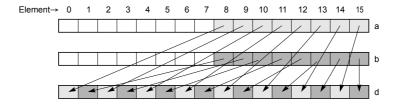
vec_mergel

vec_mergel

Vector Merge Low

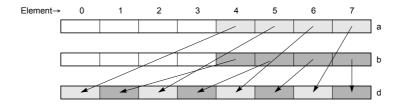
```
\begin{aligned} \mathbf{d} &= \mathrm{vec\_mergel}(\mathbf{a}, \mathbf{b}) \\ & \quad \text{m} \leftarrow (\mathrm{number \ of \ elements})/2 \\ & \quad \text{do } i \text{=0 \ to } m \text{-}1 \\ & \quad \text{d}_{2i} \leftarrow \mathbf{a}_{i+m} \\ & \quad \text{d}_{2i+1} \leftarrow \mathbf{b}_{i+m} \\ & \quad \text{end} \end{aligned}
```

The even elements of the result are obtained left-to-right from the low elements of a. The odd elements of the result are obtained left-to-right from the low elements of b. The valid combinations of argument types and the corresponding result types for **d** = vec mergel(**a**,**b**) are shown in Figure 4-67, Figure 4-68, and Figure 4-69.



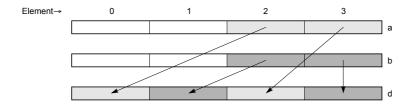
d	а	b	maps to
vector unsigned char	vector unsigned char	vector unsigned char	
vector signed char	ctor signed char vector signed char		vmrglb d,a,b
vector bool char	vector bool char	vector bool char	

Figure 4-67. Merge Eight Low-Order Elements (8-Bit)



d a		b	maps to
vector unsigned short	vector unsigned short vector unsigned		
vector signed short vector signed short		vector signed short	vmrglh d,a,b
vector bool short vector bool short		vector bool short	viriigiii u,a,b
vector pixel	vector pixel	vector pixel	

Figure 4-68. Merge Four Low-Order Elements (16-bit)



d	а	b	maps to
vector unsigned int	vector unsigned int	vector unsigned int	
vector signed int	vector signed int	vector signed int	vmrglw d,a,b
vector bool int	vector bool int	vector bool int	viiligiw u,a,b
vector float	vector float	vector float	

Figure 4-69. Merge Two Low-Order Elements (32-bit)

vec_mfvscr

vec_mfvscr

Vector Move from Vector Status and Control Register

$$\mathbf{d} = \text{vec_mfvscr}$$

$$\mathbf{d} \leftarrow {}^{96}0 \parallel \text{(VSCR)}$$

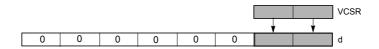


Figure 4-70. Vector Move from VSCR

Table 4-14. Vector Move from Vector Status and Control Registers Argument Type and Mapping

d	Maps to
vector unsigned short	mfvscr

vec_min vec_min

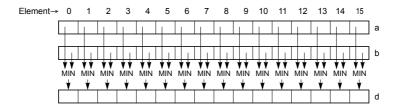
Vector Minimum

```
\begin{aligned} \mathbf{d} &= \text{vec\_min}(\mathbf{a}, \mathbf{b}) \\ & \quad \text{n} \leftarrow \text{number of elements} \\ & \quad \text{do } i \text{=0 to } n \text{-} 1 \\ & \quad \text{d}_i \leftarrow \text{MIN}(\mathbf{a}_i, \mathbf{b}_i) \end{aligned}
```

Each element of the result is the smaller of the corresponding elements of a and b.

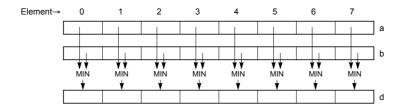
For vector float argument types, if VSCR[NJ] is set, every denormalized operand element is truncated to a 0 of the same sign before the operation is carried out, and each denormalized result element truncates to a 0 of the same sign. The minimum of +0.0 and -0.0 is -0.0. The minimum of any value and a NaN is a ONaN.

The valid combinations of argument types and the corresponding result types for **d** = vec min(**a**,**b**) are shown in Figure 4-71, Figure 4-72, Figure 4-73, and Figure 4-74.



d	d a		maps to
	vector unsigned char	vector unsigned char	
vector unsigned char	vector unsigned char	vector bool char	vminub d,a,b
	vector bool char	vector unsigned char	
	vector signed char	vector signed char	
vector signed char	vector signed char	vector bool char	vminsb d,a,b
	vector bool char	vector signed char	

Figure 4-71. Minimum of Sixteen Integer Elements (8-Bit)



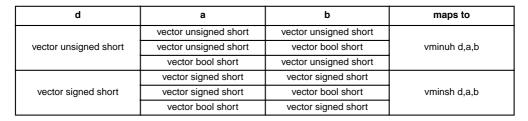
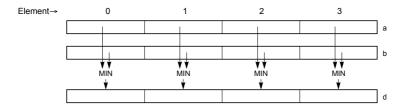
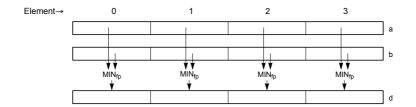


Figure 4-72. Minimum of Eight Integer Elements (16-bit)



d	а	b	maps to
	vector unsigned int	vector unsigned int	
vector unsigned int	vector unsigned int	vector bool int	vminuw d,a,b
	vector bool int	vector unsigned int	
	vector signed int	vector signed int	
vector signed int	vector signed int	vector bool int	vminsw d,a,b
	vector bool int	vector signed int	

Figure 4-73. Minimum of Four Integer Elements (32-bit)



d	а	b	maps to
vector float	vector float	vector float	vminfp d,a,b

Figure 4-74. Minimum of Four Floating-Point Elements (32-bit)

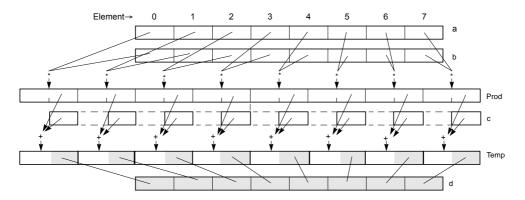
vec_mladd

vec_mladd

Vector Multiply Low and Add Unsigned Half Word

$$\begin{aligned} \mathbf{d} &= \text{vec_mladd}(\mathbf{a}, \mathbf{b}, \mathbf{c}) \\ &\text{do i=0 to 7} \\ &\text{d}_i \leftarrow (\mathbf{a}_i * \mathbf{b}_i) + \mathbf{c}_i \end{aligned}$$

Each element of the result is the low-order 16 bits of the sum of the corresponding element of c and the product of the corresponding elements of a and b. The valid combinations of argument types and the corresponding result types for $\mathbf{d} = \text{vec}_{\mathtt{mladd}(\mathbf{a}, \mathbf{b})}$ are shown in Figure 4-75.



d	а	b	С	maps to
vector unsigned short	vector unsigned short	vector unsigned short	vector unsigned short	
	vector unsigned short	vector signed short	vector signed short	vmladduhm d,a,b,c
vector signed short	vector signed short	vector unsigned short	vector unsigned short	
	vector signed short	vector signed short	vector signed short	

Figure 4-75. Multiply-Add of Eight Integer Elements (16-Bit)

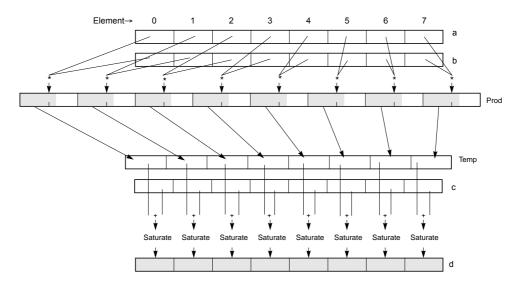
vec_mradds

vec_mradds

Vector Multiply Round and Add Saturated

```
\begin{aligned} \mathbf{d} &= \text{vec\_mradds}(\mathbf{a}, \mathbf{b}, \mathbf{c}) \\ & \text{do i=0 to 7} \\ & \text{d}_{i} \leftarrow \text{Saturate}((\mathbf{a}_{i} * \mathbf{b}_{i} + 2^{14})/2^{15} + \mathbf{c}_{i}) \\ & \text{end} \end{aligned}
```

Each element of the result is the 16-bit saturated sum of the corresponding element of c and the high-order 17 bits of the rounded product of the corresponding elements of a and b. If saturation occurs, VSCR[SAT] is set (see Table 4-1). The valid argument types and the corresponding result type for **d** = vec_mradds(**a**,**b**,**c**) are shown in Figure 4-76.



d	а	b	С	maps to
vector signed short	vector signed short	vector signed short	vector signed short	vmhraddshs d,a,b,c

Figure 4-76. Multiply-Add of Eight Integer Elements (16-Bit)

vec msum

vec msum

Vector Multiply Sum

 $\mathbf{d} = \text{vec } \text{msum}(\mathbf{a}, \mathbf{b}, \mathbf{c})$

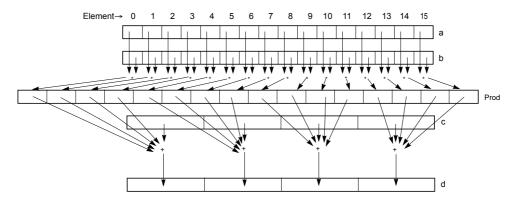
• For Multiply Sum of Sixteen 8-bit elements

do i=0 to 3
$$d_i \leftarrow (a_{4i} * b_{4i}) + (a_{4i+1} * b_{4i+1}) + (a_{4i+2} * b_{4i+2}) + (a_{4i+3} * b_{4i+3}) + c_i$$
 end

• For Multiply Sum of Eight 16-bit elements

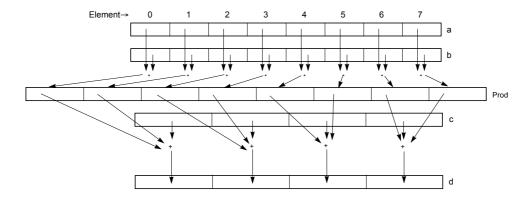
do i=0 to 3
$$d_i \leftarrow (a_{2i} * b_{2i}) + (a_{2i+1} * b_{2i+1}) + c_i$$
 end

Each element of the result is the sum of the corresponding element of c and the products of the elements of a and b which overlap the positions of that element of c. For vec_msum, the sum is performed with 32-bit modular addition. The valid combinations of argument types and the corresponding result types for $\mathbf{d} = \text{vec_msum}(\mathbf{a}, \mathbf{b}, \mathbf{c})$ are shown in Figure 4-77 and Figure 4-78.



d	а	b	С	maps to
vector unsigned int	vector unsigned char	vector unsigned char	vector unsigned int	vmsumubm d,a,b,c
vector signed int	vector signed char	vector unsigned char	vector signed int	vmsummbm d,a,b,c

Figure 4-77. Multiply Sum of Sixteen Integer Elements (8-Bit)



d	а	b	С	maps to
vector unsigned int	vector unsigned short	vector unsigned short	vector unsigned int	vmsumuhm d,a,b,c
vector signed int	vector signed short	vector signed short	vector signed int	vmsumshm d,a,b,c

Figure 4-78. Multiply Sum of Eight Integer Elements (16-Bit)

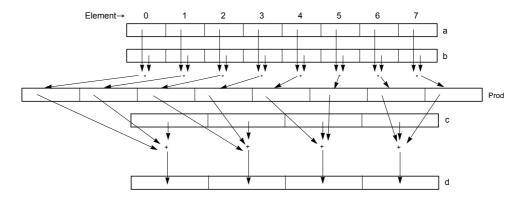
vec msums

vec msums

Vector Multiply Sum Saturated

```
\begin{split} \mathbf{d} &= \text{vec\_msums}(\mathbf{a}, \mathbf{b}, \mathbf{c}) \\ & \text{do i=0 to 3} \\ & \text{d}_i \leftarrow \text{Saturate}((\mathbf{a}_{2i} * \mathbf{b}_{2i}) + (\mathbf{a}_{2i+1} * \mathbf{b}_{2i+1}) + \mathbf{c}_i) \\ & \text{end} \end{split}
```

Each element of the result is the sum of the corresponding element of c and the products of the elements of a and b which overlap the positions of that element of c. The sum is performed with 32-bit saturating addition. If saturation occurs, VSCR[SAT] is set (see Table 4-1). The valid combinations of argument types and the corresponding result types for **d** = vec msums(**a**,**b**,**c**) are shown in Figure 4-79.



d	а	b	С	maps to
vector unsigned int	vector unsigned short	vector unsigned short	vector unsigned int	vmsumuhs d,a,b,c
vector signed int	vector signed short	vector signed short	vector signed int	vmsumshs d,a,b,c

Figure 4-79. Multiply-Sum of Integer Elements (16-Bit to 32-Bit)

vec mtvscr

vec_mtvscr

Vector Move to Vector Status and Control Register

vec mtvscr(a)

VSCR ← a[96:127]

The VSCR is set by the elements in a which occupy the last 32 bits. The result is void.



Figure 4-80. Vector Move to VSCR

Refer to the description of vec_mfvscr for a detailed description of the VSCR (see Figure 4-1). The valid argument types for vec_mtvscr(a) are shown in Table 4-15. The result type is void.

Table 4-15. vec_mtvscr—Vector Move to Vector Status and Control Register Argument Types

а	Maps to
vector unsigned char	
vector signed char	
vector bool char	
vector unsigned short	
vector signed short	mtvscr a
vector bool short	mitvoci a
vector pixel	
vector unsigned int	
vector signed int	
vector bool int	

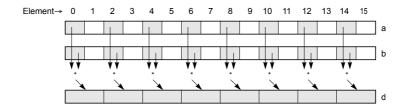
vec_mule

vec mule

Vector Multiply Even

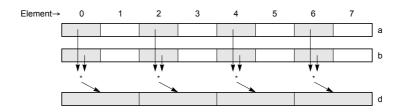
```
\begin{split} \textbf{d} &= vec\_mule(\textbf{a}, \textbf{b}) \\ &\quad \text{n} \leftarrow \text{number of elements in } \textbf{d} \\ &\quad \text{do i=0 to n-1} \\ &\quad \text{d}_i \qquad \leftarrow \text{a}_{2i} \ * \ b_{2i} \\ &\quad \text{end} \end{split}
```

Each element of the result is the product of the corresponding high half-width elements of a and b. The odd elements of a and b are ignored. The valid combinations of argument types and the corresponding result types for **d** = vec_mule(**a**,**b**) are shown in Figure 4-81 and Figure 4-82.



d	а	b	maps to
vector unsigned short	vector unsigned char	vector unsigned char	vmuleub d,a,b
vector signed short	vector signed char	vector signed char	vmulesb d,a,b

Figure 4-81. Even Multiply of Eight Integer Elements (8-Bit)



d	а	b	maps to
vector unsigned int	vector unsigned short	vector unsigned short	vmuleuh d,a,b
vector signed int	vector signed short	vector signed short	vmulesh d,a,b

Figure 4-82. Even Multiply of Four Integer Elements (16-Bit)

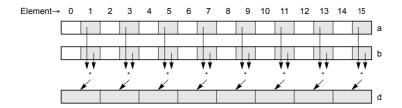
vec_mulo

vec_mulo

Vector Multiply Odd

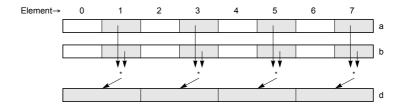
```
\begin{split} \mathbf{d} &= \mathrm{vec\_mulo}(\mathbf{a}, \! \mathbf{b}) \\ &\quad \text{n} \leftarrow \text{number of elements in } \mathbf{d} \\ &\quad \text{do i=0 to n-1} \\ &\quad \text{d}_{i} \qquad \leftarrow \text{a}_{2\,i+1} \ * \ b_{2\,i+1} \\ &\quad \text{end} \end{split}
```

Each element of the result is the product of the corresponding low half-width elements of a and b. The even elements of a and b are ignored. The valid combinations of argument types and the corresponding result types for **d** = vec_mulo(a,b) are shown in Figure 4-83 and Figure 4-84.



d	а	b	maps to
vector unsigned short	vector unsigned char	vector unsigned char	vmuloub d,a,b
vector signed short	vector signed char	vector signed char	vmulosb d,a,b

Figure 4-83. Odd Multiply of Eight Integer Elements (8-Bit)



d	а	b	maps to
vector unsigned int	vector unsigned short	vector unsigned short	vmulouh d,a,b
vector signed int	vector signed short	vector signed short	vmulosh d,a,b

Figure 4-84. Odd Multiply of Four Integer Elements (16-Bit)

vec_nmsub

vec_nmsub

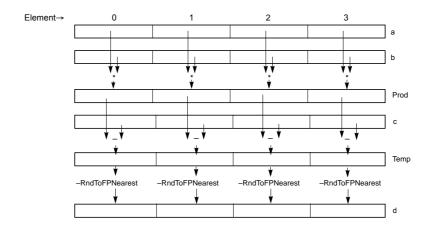
Vector Negative Multiply Subtract

```
\begin{aligned} \mathbf{d} &= \text{vec\_nmsub}(\mathbf{a}, \mathbf{b}, \mathbf{c}) \\ & \text{do i=0 to 3} \\ & \mathbf{d_i} \leftarrow - \text{RndToFPNearest}(\mathbf{a_i} \ * \ \mathbf{b_i} \ - \ \mathbf{c_i}) \\ & \text{end} \end{aligned}
```

Each element of the result is the negative of the difference of the corresponding element of c and the product of the corresponding elements of a and b.

For vector float argument types, if VSCR[NJ] is set, every denormalized operand element is truncated to a 0 of the same sign before the operation is carried out, and each denormalized result element truncates to a 0 of the same sign.

The valid argument types and the corresponding result type for $\mathbf{d} = \text{vec}_n \text{msub}(\mathbf{a}, \mathbf{b}, \mathbf{c})$ are shown in Figure 4-85.



d	а	b	С	maps to
vector float	vector float	vector float	vector float	vnmsubfp d,a,b,c

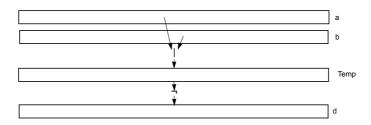
Figure 4-85. Negative Multiply-Subtract of Four Floating-Point Elements (32-Bit)

vec_nor vec_nor

Vector Logical NOR

$$\mathbf{d} = \text{vec_nor}(\mathbf{a}, \mathbf{b})$$
$$\mathbf{d} \leftarrow \neg (\mathbf{a} \mid \mathbf{b})$$

Each bit of the result is the logical NOR of the corresponding bits of a and b. The valid combinations of argument types and the corresponding result types for $\mathbf{d} = \text{vec nor}(\mathbf{a}, \mathbf{b})$ are shown in Figure 4-86.



d	а	b	maps to
vector unsigned char	vector unsigned char	vector unsigned char	
vector signed char	vector signed char	vector signed char	
vector bool char	vector bool char	vector bool char	
vector unsigned short	vector unsigned short	vector unsigned short	
vector signed short	vector signed short	vector signed short	vnor d,a,b
vector bool short	vector bool short	vector bool short	viidi u,a,b
vector unsigned int	vector unsigned int	vector unsigned int	
vector signed int	vector signed int	vector signed int	
vector bool int	vector bool int	vector bool int	
vector float	vector float	vector float	

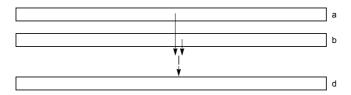
Figure 4-86. Logical Bit-Wise NOR

vec_or vec_or

Vector Logical OR

$$\mathbf{d} = \text{vec_or}(\mathbf{a}, \mathbf{b})$$
$$\mathbf{d} \leftarrow \mathbf{a} \mid \mathbf{b}$$

Each bit of the result is the logical OR of the corresponding bits of a and b. The valid combinations of argument types and the corresponding result types for $\mathbf{d} = \mathbf{vec} \text{ or}(\mathbf{a}, \mathbf{b})$ are shown in Figure 4-87.



d	а	b	maps to
	vector unsigned char	vector unsigned char	
vector unsigned char	vector unsigned char	vector bool char	1
	vector bool char	vector unsigned char	1
	vector signed char	vector signed char	1
vector signed char	vector signed char	vector bool char]
	vector bool char	vector signed char]
vector bool char	vector bool char	vector bool char	
	vector unsigned short	vector unsigned short	
vector unsigned short	vector unsigned short	vector bool short	1
	vector bool short	vector unsigned short	1
	vector signed short	vector signed short	
vector signed short	vector signed short	vector bool short	vor d,a,b
	vector bool short	vector signed short	voi u,a,b
vector bool short	vector bool short	vector bool short	
	vector unsigned int	vector unsigned int	
vector unsigned int	vector unsigned int	vector bool int	
	vector bool int	vector unsigned int	1
	vector signed int	vector signed int	1
vector signed int	vector signed int	vector bool int	1
	vector bool int	vector signed int	
vector bool int	vector bool int	vector bool int	
	vector bool int	vector float	
vector float	vector float	vector bool int	
	vector float	vector float	

Figure 4-87. Logical Bit-Wise OR

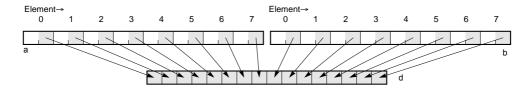
vec_pack

vec_pack

Vector Pack

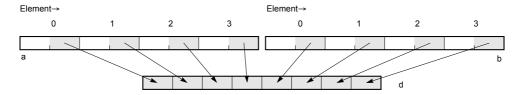
```
\begin{split} \mathbf{d} &= \text{vec\_pack}(\mathbf{a}, \mathbf{b}) \\ &\quad \text{n} \leftarrow \text{number of elements in } \mathbf{a} \\ &\quad \text{s} \leftarrow \text{element size in } \mathbf{d} \text{ (64/n)} \\ &\quad \text{do i=0 to n-1} \\ &\quad \text{d}_i \leftarrow \text{UIToUImod}(\mathbf{a}_i, \mathbf{s}) \\ &\quad \text{d}_{i+n} \leftarrow \text{UIToUImod}(\mathbf{b}_i, \mathbf{s}) \end{split}
```

Each high element of the result is the truncation of the corresponding wider element of a. Each low element of the result is the truncation of the corresponding wider element of b. The valid combinations of argument types and the corresponding result types for $\mathbf{d} = \text{vec pack}(\mathbf{a}, \mathbf{b})$ are shown in Figure 4-88 and Figure 4-89.



d	а	b	maps to
vector unsigned char	vector unsigned short	vector unsigned short	
vector signed char	vector signed short	vector signed short	vpkuhum d,a,b
vector bool char	vector bool short	vector bool short	

Figure 4-88. Pack Sixteen Unsigned Integer Elements (16-Bit) to Sixteen Unsigned Integer Elements (8-Bit)



d	а	b	maps to
vector unsigned short	vector unsigned int	vector unsigned int	
vector signed short	vector signed int	vector signed int	vpkuwum d,a,b
vector bool short	vector bool int	vector bool int	

Figure 4-89. Pack Eight Unsigned Integer Elements (32-Bit) to Eight Unsigned Integer Elements (16-Bit)

vec_packpx

vec_packpx

Vector Pack Pixel

```
\begin{split} \mathbf{d} &= \text{vec\_packpx}(\mathbf{a}, \mathbf{b}) \\ &\quad \text{do i=0 to 3} \\ &\quad \mathbf{d}_{i} &\quad \leftarrow \mathbf{a}_{i} [7] \parallel \mathbf{a}_{i} [8:12] \parallel \mathbf{a}_{i} [16:20] \parallel \mathbf{a}_{i} [24:28] \\ &\quad \mathbf{d}_{i+4} &\quad \leftarrow \mathbf{b}_{i} [7] \parallel \mathbf{b}_{i} [8:12] \parallel \mathbf{b}_{i} [16:20] \parallel \mathbf{b}_{i} [24:28] \\ &\quad \text{end} \end{split}
```

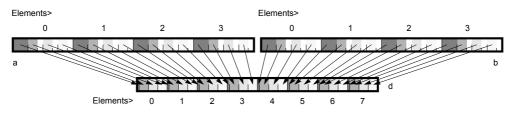
Each high element of the result is the packed pixel from the corresponding wider element of a. Each low element of the result is the packed pixel from the corresponding wider element of b.

Programming note: Each source word can be considered to be a 32-bit pixel consisting of four 8-bit channels. Each target half-word can be considered to be a 16-bit pixel consisting of one 1-bit channel and three 5-bit channels. A channel can be used to specify the intensity of a particular color, such as red, green, or blue, or to provide other information needed by the application.

The usual transformation from a 32-bit pixel to a 16-bit pixel uses the most significant bit of the 8-bit intensity channel. This operation uses the least significant bit. To use the most significant bit, first perform the following operation:

on each input a and b.

The valid argument types and the corresponding result type for $\mathbf{d} = \text{vec}_{\mathtt{packpx}}(\mathbf{a}, \mathbf{b})$ are shown in Figure 4-90.



d	а	b	maps to
vector pixel	vector unsigned int	vector unsigned int	vpkpx d,a,b

Figure 4-90. Pack Eight Pixel Elements (32-Bit) to Eight Elements (16-Bit)

vec_packs

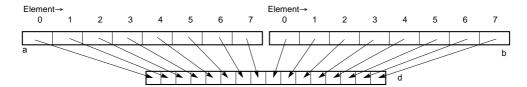
vec_packs

Vector Pack Saturated

```
\begin{split} \mathbf{d} &= \text{vec\_packs}(\mathbf{a}, \! \mathbf{b}) \\ &\quad \quad \text{n} \leftarrow \text{number of elements in } \mathbf{a} \\ &\quad \text{do i=0 to n-1} \\ &\quad \quad \text{d}_i \leftarrow \text{Saturate}(\mathbf{a}_i) \\ &\quad \quad \quad \text{d}_{i+n} \leftarrow \text{Saturate}(\mathbf{b}_i) \\ &\quad \quad \text{end} \end{split}
```

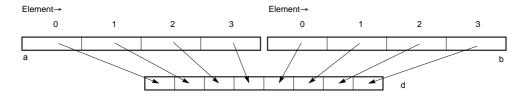
Each high element of the result is the saturated value of the corresponding wider element of a. Each low element of the result is the saturated value of the corresponding wider element of b. If saturation occurs, VSCR[SAT] is set (see Table 4-1).

The valid combinations of argument types and the corresponding result types for **d** = vec packs(**a**,**b**) are shown in Figure 4-91 and Figure 4-92.



d	а	b	maps to
vector unsigned char	vector unsigned short	vector unsigned short	vpkuhus d,a,b
vector signed char	vector signed short	vector signed short	vpkshss d,a,b

Figure 4-91. Pack Sixteen Integer Elements (16-Bit) to Sixteen Integer Elements (8-Bit)



d	а	b	maps to
vector unsigned short	vector unsigned int	vector unsigned int	vpkuwus d,a,b
vector signed short	vector signed int	vector signed int	vpkswss d,a,b

Figure 4-92. Pack Eight Integer Elements (32-Bit) to Eight Integer Elements (16-Bit)

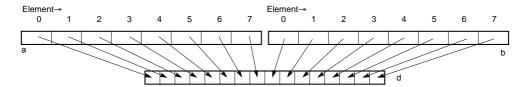
vec_packsu

vec_packsu

Vector Pack Saturated Unsigned

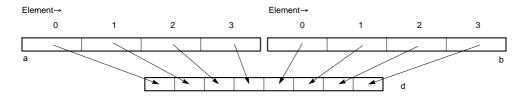
```
\begin{split} \mathbf{d} &= vec\_packsu(\mathbf{a}, \mathbf{b}) \\ &\quad n \leftarrow \text{number of elements in } \mathbf{a} \\ &\quad \text{do i=0 to n-1} \\ &\quad d_i \leftarrow \text{Saturate}(\mathbf{a}_i) \\ &\quad d_{i+n} \leftarrow \text{Saturate}(\mathbf{b}_i) \\ &\quad \text{end} \end{split}
```

Each high element of the result is the saturated value of the corresponding wider element of a. Each low element of the result is the saturated value of the corresponding wider element of b. If saturation occurs, VSCR[SAT] is set (see Table 4-1). The result elements are all unsigned. The valid combinations of argument types and the corresponding result types for **d** = vec_packsu(a,b) are shown in Figure 4-93 and Figure 4-94.



d	а	b	maps to
vector unsigned char	vector unsigned short	vector unsigned short	vpkuhus d,a,b
vector unsigned char	vector signed short	vector signed short	vpkshus d,a,b

Figure 4-93. Pack Sixteen Integer Elements (16-Bit) to Sixteen Unsigned Integer Elements (8-Bit)



d	а	b	maps to
vector unsigned short	vector unsigned int	vector unsigned int	vpkuwus d,a,b
vector unsigned short	vector signed int	vector signed int	vpkswus d,a,b

Figure 4-94. Pack Eight Integer Elements (32-Bit) to Eight Unsigned Integer Elements (16-Bit)

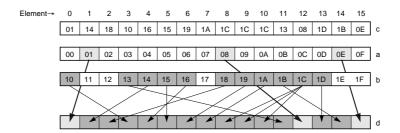
vec_perm

vec_perm

Vector Permute

```
\begin{split} \mathbf{d} &= \text{vec\_perm}(\mathbf{a}, \mathbf{b}, \mathbf{c}) \\ & \text{do i=0 to 15} \\ & \text{j} \leftarrow \text{c}\{i\}[4:7] \\ & \text{if c}\{i\}[3] = 0 \\ & \text{then d}\{i\} \leftarrow \text{a}\{j\} \\ & \text{else d}\{i\} \leftarrow \text{b}\{j\} \end{split}
```

Each element of the result is selected independently by indexing the byte elements of a and b by the value of the corresponding element of c. For example, 0x1C in \mathbf{c} selects byte 12 in b. The value 0x0C selects byte 12 in a. The valid combinations of argument types and the corresponding result types for $\mathbf{d} = \text{vec_perm}(\mathbf{a}, \mathbf{b}, \mathbf{c})$ are shown in Figure 4-95.



d	а	b	С	maps to
vector unsigned char	vector unsigned char	vector unsigned char	vector unsigned char	
vector signed char	vector signed char	vector signed char	vector unsigned char	
vector bool char	vector bool char	vector bool char	vector unsigned char	
vector unsigned short	vector unsigned short	vector unsigned short	vector unsigned char	
vector signed short	vector signed short	vector signed short	vector unsigned char	
vector bool short	vector bool short	vector bool short	vector unsigned char	vperm d,a,b,c
vector pixel	vector pixel	vector pixel	vector unsigned char	
vector unsigned int	vector unsigned int	vector unsigned int	vector unsigned char	
vector signed int	vector signed int	vector signed int	vector unsigned char	
vector bool int	vector bool int	vector bool int	vector unsigned char	
vector float	vector float	vector float	vector unsigned char	

Figure 4-95. Permute Sixteen Integer Elements (8-Bit)

vec_re vec_re

Vector Reciprocal Estimate

$$\begin{aligned} \mathbf{d} &= \text{vec_re}(\mathbf{a}) \\ &\text{do i=0 to 3} \\ &\text{d}_i \leftarrow \text{FPRecipEst}(\mathbf{a}_i) \\ &\text{end} \end{aligned}$$

Each element of the result **a** is an estimate of the reciprocal to the corresponding element of a. For results that are not a +0, -0, $+\infty$, $-\infty$, or QNaN, the estimate has a relative error in precision no greater than one part in 4096, that is:

$$\left| \frac{\text{estimate} - 1/x}{1/x} \right| \le \frac{1}{4096}$$

where x is the value of the element in a. Note that the value placed into the element of d may vary between implementations, and between different executions on the same implementation.

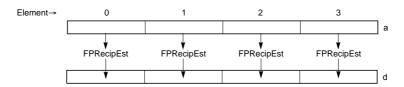
Operation with various special values of the element in a is summarized below.

Table 4-16. Special Value Results of Reciprocal Estimates

а	d
-∞	-0
-0	-∞
+0	+∞
+∞	+0
NaN	QNaN

If VSCR[NJ] = 1, every denormalized operand element is truncated to a 0 of the same sign before the operation is carried out, and each denormalized result element truncates to a 0 of the same sign.

The valid argument type and corresponding result type for $\mathbf{d} = \text{vec_re}(\mathbf{a})$ are shown in Figure 4-96.



d	а	maps to
vector float	vector float	vrefp d,a

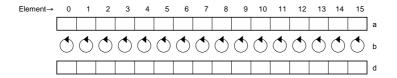
Figure 4-96. Reciprocal Estimate of Four Floating-Point Elements (32-Bit)

vec_rl vec_rl

Vector Rotate Left

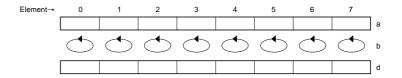
```
\begin{split} \mathbf{d} &= vec\_rl(\mathbf{a}, \! \mathbf{b}) \\ &\quad \text{n} \leftarrow \text{number of elements} \\ &\quad \text{do } i \text{=0 to } n\text{--}1 \\ &\quad \text{d}_i \leftarrow \text{ROTL}(\mathbf{a}_i, \ \mathbf{b}_i) \\ &\quad \text{end} \end{split}
```

Each element of the result is the result of rotating left the corresponding element of a by the number of bits indicated by the corresponding element of b. The valid combinations of argument types and the corresponding result types for $\mathbf{d} = \text{vec_rl}(\mathbf{a}, \mathbf{b})$ are shown in Figure 4-97, Figure 4-98, and Figure 4-99.



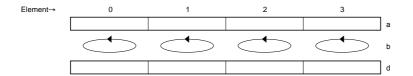
d	а	b	maps to
vector unsigned char	vector unsigned char	vector unsigned char	vrlb d,a,b
vector signed char	vector signed char	vector unsigned char	VIID G,a,b

Figure 4-97. Left Rotate of Sixteen Integer Elements (8-Bit)



d	а	b	maps to
vector unsigned short	vector unsigned short	vector unsigned short	vrlh d.a.b
vector signed short	vector signed short	vector unsigned short	viiii u,a,b

Figure 4-98. Left Rotate of Eight Integer Elements (16-bit)



d	а	b	maps to	
vector unsigned int	vector unsigned int	vector unsigned int	vrlw d,a,b	
vector signed int	vector signed int	vector unsigned int	Vriw d,a,b	

Figure 4-99. Left Rotate of Four Integer Elements (32-bit)

vec_round

vec round

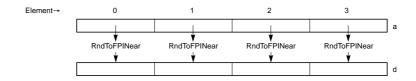
Vector Round

```
\begin{aligned} \mathbf{d} &= \text{vec\_round}(\mathbf{a}) \\ & \text{do i=0 to 3} \\ & \textbf{d}_{\underline{i}} \leftarrow \text{RndToFPINear}(\textbf{a}_{\underline{i}}) \\ & \text{end} \end{aligned}
```

Each element of the result is the nearest representable single-precision floating-point integer to the corresponding element of a, using IEEE Round-to-Nearest mode. If the integers are equally near, rounding is to the even integer.

The operation is independent of VSCR[NJ].

The valid argument type and corresponding result type for $\mathbf{d} = \text{vec_round}(\mathbf{a})$ are shown in Figure 4-100.



d	а	maps to
vector float	vector float	vrfin d,a

Figure 4-100. Round to Nearest of Four Floating-Point Integer Elements (32-Bit)

vec_rsqrte

vec_rsqrte

Vector Reciprocal Square Root Estimate

Each element of the result is an estimate of the reciprocal square root of the corresponding element of a. The single-precision estimate of the reciprocal of the square root of each single-precision element in a is placed into the corresponding word element of d. The estimate has a relative error in precision no greater than one part in 4096, that is:

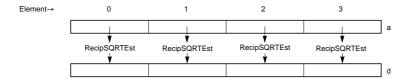
$$\left| \frac{\text{estimate} - 1/\sqrt{x}}{1/\sqrt{x}} \right| \le \frac{1}{4096}$$

where x is the value of the element in a. The value placed into the element of d may vary between implementations and between different executions on the same implementation. If VSCR[NJ] = 1, every denormalized operand element is truncated to a 0 of the same sign before the operation is carried out, and each denormalized result element truncates to a 0 of the same sign. Operation with various special values of the element in a is summarized below.

Table 4-17. Special Value Results of Reciprocal Square Root Estimates

а	d	
-∞	QNaN	
less than 0	QNaN	
-0	-∞	
+0	+∞	
+∞	+0	
NaN	QNaN	

The valid argument type and corresponding result type for $\mathbf{d} = \text{vec_rsqrte}(\mathbf{a})$ are shown in Figure 4-101.



d	а	maps to
vector float	vector float	vrsqrtefp d,a

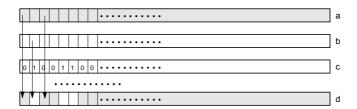
Figure 4-101. Reciprocal Square Root Estimate of Four Floating-Point Elements (32-Bit)

vec_sel vec_sel

Vector Select

```
\begin{split} \mathbf{d} &= \text{vec\_sel}(\mathbf{a}, \mathbf{b}, \mathbf{c}) \\ & \text{do i=0 to 127} \\ & \text{if } \mathbf{c_i} \text{=0} \\ & \text{then d[i]} \leftarrow \mathbf{a[i]} \\ & \text{else d[i]} \leftarrow \mathbf{b[i]} \end{split}
```

Each bit of the result is the corresponding bit of a if the corresponding bit of c is 0. Otherwise, it is the corresponding bit of b. The valid combinations of argument types and the corresponding result types for $\mathbf{d} = \text{vec_sel}(\mathbf{a}, \mathbf{b}, \mathbf{c})$ are shown in Figure 4-102.



d	а	b	С	maps to
vector unsigned char	vector unsigned char	vector unsigned char	vector unsigned char	
vector unsigned char	vector unsigned char	vector unsigned char	vector bool char	
vector signed char	vector signed char	vector signed char	vector unsigned char	
vector signed char	vector signed char	vector signed char	vector bool char	
vector bool char	vector bool char	vector bool char	vector unsigned char	
Vector boor criar	vector bool char	vector bool char	vector bool char	
vector unsigned short	vector unsigned short	vector unsigned short	vector unsigned short	
vector unsigned short	vector unsigned short	vector unsigned short	vector bool short	
vector signed short	vector signed short	vector signed short	vector unsigned short	
vector signed short	vector signed short	vector signed short	vector bool short	vsel d,a,b,c
vector bool short	vector bool short	vector bool short	vector unsigned short	vsei u,a,b,c
vector boor short	vector bool short	vector bool short	vector bool short	
vector unsigned int	vector unsigned int	vector unsigned int	vector unsigned int	
vector unsigned int	vector unsigned int	vector unsigned int	vector bool int	
vector signed int	vector signed int	vector signed int	vector unsigned int	
vector signed int	vector signed int	vector signed int	vector bool int	
vector bool int	vector bool int	vector bool int	vector unsigned int	
Vector bool lilt	vector bool int	vector bool int	vector bool int	
vector float	vector float	vector float	vector unsigned int	
vector iloat	vector float	vector float	vector bool int	

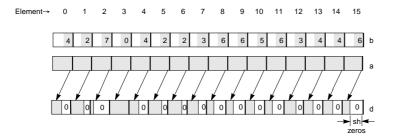
Figure 4-102. Bit-Wise Conditional Select of Vector Contents (128-bit)

vec_sl vec_sl

Vector Shift Left

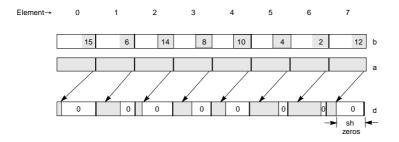
```
\begin{split} \mathbf{d} &= vec\_sl(\mathbf{a}, \! \mathbf{b}) \\ &\quad n \leftarrow \text{number of elements} \\ &\quad s \leftarrow 128/n \\ &\quad \text{do i=0 to } n\text{--}1 \\ &\quad d_i \leftarrow \text{ShiftLeft}(a_i, \text{mod}(b_i, s)) \\ &\quad \text{end} \end{split}
```

Each element in d is the result of shifting the corresponding element of a left by the number of bits of the corresponding element of b. The valid combinations of argument types and the corresponding result types for $\mathbf{d} = \text{vec_sl}(\mathbf{a}, \mathbf{b})$ are shown in Figure 4-103, Figure 4-104, and Figure 4-105.



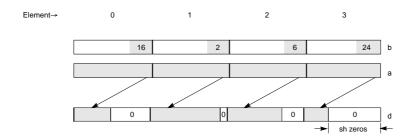
d	а	b	maps to	
vector unsigned char	vector unsigned char	vector unsigned char	velh d a h	
vector signed char	vector signed char	vector unsigned char	vslb d,a,b	

Figure 4-103. Shift Bits Left in Sixteen Integer Elements (8-Bit)



d	а	b	maps to	
vector unsigned short	vector unsigned short	vector unsigned short	yelh d a h	
vector signed short	vector signed short	vector unsigned short	vslh d,a,b	

Figure 4-104. Shift Bits Left in Eight Integer Elements (16-bit)



d	а	b	maps to	
vector unsigned int	vector unsigned int	vector unsigned int	vslw d,a,b	
vector signed int	vector signed int	vector unsigned int	VSIW d,a,b	

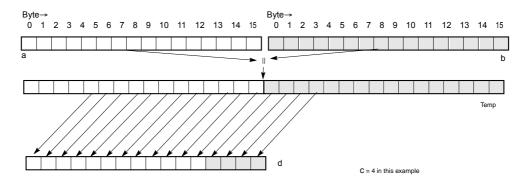
Figure 4-105. Shift Bits Left in Four Integer Elements (32-Bit)

vec_sld vec_sld

Vector Shift Left Double

```
\begin{split} \mathbf{d} &= \text{vec\_sld}(\mathbf{a}, \mathbf{b}, \mathbf{c}) \\ & \text{do i=0 to 15} \\ & \text{if (i+c)} < 16 \\ & \text{then d\{i\}} \leftarrow \text{a\{i+c\}} \\ & \text{else d\{i\}} \leftarrow \text{b\{i+c-16\}} \end{split}
```

The result is obtained by selecting the top 16 bytes obtained by shifting left (unsigned) by the value of c bytes a 32-byte quantity formed by catenating a with b. The valid combinations of argument types and the corresponding result types for $\mathbf{d} = \text{vec sld}(\mathbf{a}, \mathbf{b}, \mathbf{c})$ are shown in Figure 4-106.



d	а	b	С	maps to
vector unsigned char	vector unsigned char	vector unsigned char	4-bit unsigned literal	
vector signed char	vector signed char	vector signed char	4-bit unsigned literal	
vector unsigned short	vector unsigned short	vector unsigned short	4-bit unsigned literal	
vector signed short	vector signed short	vector signed short	4-bit unsigned literal	vsldoi
vector pixel	vector pixel	vector pixel	4-bit unsigned literal	d,a,b,c
vector unsigned int	vector unsigned int	vector unsigned int	4-bit unsigned literal	
vector signed int	vector signed int	vector signed int	4-bit unsigned literal	
vector float	vector float	vector float	4-bit unsigned literal	

Figure 4-106. Bit-Wise Conditional Select of Vector Contents (128-bit)

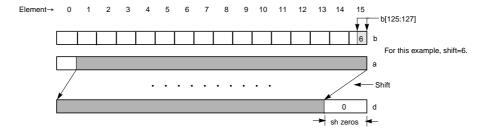
vec_sll vec_sll

Vector Shift Left Long

```
\begin{split} \mathbf{d} &= \text{vec\_sll}(\mathbf{a}, \mathbf{b}) \\ &\quad \text{m} \leftarrow \mathbf{b}[125:127] \\ &\quad \text{If each } \mathbf{b}_{\mathbf{i}}[5:7] = \mathbf{m}, \text{ where i ranges from 0 to 14} \\ &\quad \text{then } \mathbf{d} \leftarrow \text{ShiftLeft}(\mathbf{a}, \mathbf{m}) \\ &\quad \text{else } \mathbf{d} \leftarrow \text{Undefined} \end{split}
```

The result is obtained by shifting a left by a number of bits specified by the last 3 bits of the last element of b. The valid combinations of argument types and the corresponding result types for $\mathbf{d} = \text{vec sll}(\mathbf{a}, \mathbf{b})$ are shown in Figure 4-107.

Note that the three low-order bits of all byte elements in b must be the same; otherwise the value placed into d is undefined.



d	а	b	maps to
	vector unsigned char	vector unsigned char	
vector unsigned char	vector unsigned char	vector unsigned short	
	vector unsigned char	vector unsigned int	
	vector signed char	vector unsigned char	
vector signed char	vector signed char	vector unsigned short	
	vector signed char	vector unsigned int	
	vector bool char	vector unsigned char	
vector bool char	vector bool char	vector unsigned short	
	vector bool char	vector unsigned int	
	vector unsigned short	vector unsigned char	
vector unsigned short	vector unsigned short	vector unsigned short	
	vector unsigned short	vector unsigned int	
	vector signed short	vector unsigned char	
vector signed short	vector signed short	vector unsigned short	
	vector signed short	vector unsigned int	vsl d,a,b
	vector bool short	vector unsigned char	vsi u,a,b
vector bool short	vector bool short	vector unsigned short	
	vector bool short	vector unsigned int	
	vector pixel	vector unsigned char	
vector pixel	vector pixel	vector unsigned short	
	vector pixel	vector unsigned int	
	vector unsigned int	vector unsigned char	
vector unsigned int	vector unsigned int	vector unsigned short	
	vector unsigned int	vector unsigned int	
	vector signed int	vector unsigned char	
vector signed int	vector signed int	vector unsigned short	
	vector signed int	vector unsigned int	
	vector bool int	vector unsigned char	
vector bool int	vector bool int	vector unsigned short	
	vector bool int	vector unsigned int	

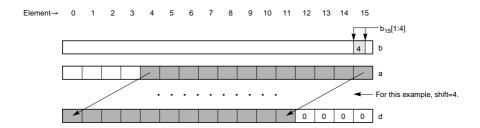
Figure 4-107. Shift Bits Left in Vector (128-Bit)

vec_slo vec_slo

Vector Shift Left by Octet

```
\begin{split} \mathbf{d} &= vec\_slo(\mathbf{a}, \! \mathbf{b}) \\ &\quad \text{m} \leftarrow b_{15}[1\!:\!4] \\ &\quad \text{do } i\!=\!0 \text{ to } 15 \\ &\quad j \leftarrow i + m \\ &\quad \text{if } j < 16 \\ &\quad \text{then } d\{i\} \leftarrow a\{j\} \\ &\quad \text{else } d\{i\} \leftarrow 0 \end{split}
```

The contents of a are shifted left by the number of bytes specified by bits $b_{15}[1:4]$; only these 4 bits in b are significant for the shift value. Bytes shifted out of byte 0 are lost. Zeros are supplied to the vacated bytes on the right. The result is placed into d. The valid combinations of argument types and the corresponding result types for $\mathbf{d} = \text{vec slo}(\mathbf{a}, \mathbf{b})$ are shown in Figure 4-108.



d	а	b	maps to
vector unsigned char	vector unsigned char	vector unsigned char	
vector unsigned chai	vector unsigned char	vector signed char	
vector signed char	vector signed char	vector unsigned char	
vector signed char	vector signed char	vector signed char	
vector unsigned short	vector unsigned short	vector unsigned char	
vector unsigned short	vector unsigned short	vector signed char	
vector signed short	vector signed short	vector unsigned char	vslo d.a.b
vector signed short	vector signed short	vector signed char	
vector pixel	vector pixel	vector unsigned char	vsio u,a,b
vector pixer	vector pixel	vector signed char	
vector unsigned int	vector unsigned int	vector unsigned char	
vector unsigned int	vector unsigned int	vector signed char	
vector signed int	vector signed int	vector unsigned char	
vector signed int	vector signed int	vector signed char	
vector float	vector float	vector unsigned char	
vector noat	vector float	vector signed char	

Figure 4-108. Left Byte Shift of Vector (128-Bit)

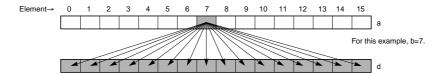
vec_splat

vec_splat

Vector Splat

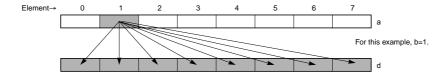
```
\begin{aligned} \mathbf{d} &= \text{vec\_splat}(\mathbf{a}, \mathbf{b}) \\ &\quad \text{n} &\leftarrow \text{number of elements} \\ &\quad \text{do } \mathbf{i} = 0 \text{ to } \mathbf{n} - 1 \\ &\quad \mathbf{j} &\leftarrow \text{mod}(\mathbf{b}, \mathbf{n}) \\ &\quad \mathbf{d}_{\mathbf{i}} &\leftarrow \mathbf{a}_{\mathbf{j}} \\ &\quad \text{end} \end{aligned}
```

Each element of the result is component b of a. The valid combinations of argument types and the corresponding result types for **d** = vec_splat(a,b) are shown in Figure 4-109, Figure 4-110, and Figure 4-111.



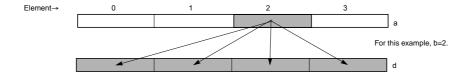
d	а	b	maps to
vector unsigned char	vector unsigned char	5-bit unsigned literal	
vector signed char	vector signed char	5-bit unsigned literal	vspltb d,a,b
vector bool char	vector bool char	5-bit unsigned literal	

Figure 4-109. Copy Contents to Sixteen Integer Elements (8-Bit)



d	а	b	maps to
vector unsigned short	vector unsigned short	5-bit unsigned literal	
vector signed short	vector signed short	5-bit unsigned literal	vsplth d,a,b
vector bool short	vector bool short	5-bit unsigned literal	νοριτί α,α,υ
vector pixel	vector pixel	5-bit unsigned literal	

Figure 4-110. Copy Contents to Eight Elements (16-bit)



d	а	b	maps to
vector unsigned int	vector unsigned int	5-bit unsigned literal	
vector signed int	vector signed int	5-bit unsigned literal	vspltw d,a,b
vector bool int	vector bool int	5-bit unsigned literal	vspitw u,a,b
vector float	vector float	5-bit unsigned literal	

Figure 4-111. Copy Contents to Four Integer Elements (32-Bit)

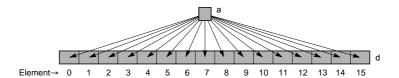
vec_splat_s8

vec_splat_s8

Vector Splat Signed Byte

```
\begin{aligned} \mathbf{d} &= \text{vec\_splat\_s8}(\mathbf{a}) \\ &\text{do i=0 to 15} \\ &\text{d}_i \leftarrow \text{SignExtend}(\mathbf{a}) \\ &\text{end} \end{aligned}
```

Each element of the result is the value obtained by sign-extending a. This permits values ranging from -16 to 15 only. The valid argument type and corresponding result type for **d** = vec splat s8(**a**) are shown in Figure 4-112.



d	а	maps to
vector signed char	5-bit signed literal	vspltisb d,a

Figure 4-112. Copy Value into Sixteen Signed Integer Elements (8-Bit)

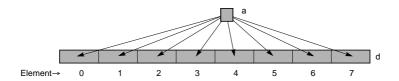
vec_splat_s16

vec_splat_s16

Vector Splat Signed Half-Word

```
d = vec_splat_s16(a)
do i=0 to 7
di ← SignExtend(a)
end
```

Each element of the result is the value obtained by sign-extending a. This permits values ranging from -16 to 15 only. The valid argument type and corresponding result type for **d** = vec splat s16(a), tare shown in Figure 4-113.



d	а	maps to
vector signed short	5-bit signed literal	vspltish d,a

Figure 4-113. Copy Value into Eight Signed Integer Elements (16-Bit)

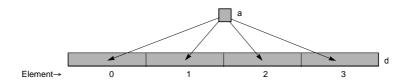
vec_splat_s32

vec_splat_s32

Vector Splat Signed Word

$$\begin{aligned} \mathbf{d} &= \text{vec_splat_s32}(\mathbf{a}) \\ &\text{do i=0 to 3} \\ &\text{d}_{\mathbf{i}} \leftarrow \text{SignExtend}(\mathbf{a}) \\ &\text{end} \end{aligned}$$

Each element of the result is the value obtained by sign-extending a. This permits values ranging from -16 to 15 only. The valid argument type are corresponding result type for **d** = vec splat s32(**a**) are shown in Figure 4-114.



d	а	maps to
vector signed int	5-bit signed literal	vspltisw d,a

Figure 4-114. Copy Value into Four Signed Integer Elements (32-Bit)

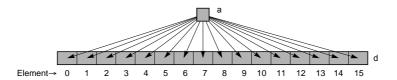
vec_splat_u8

vec_splat_u8

Vector Splat Unsigned Byte

```
\begin{aligned} \mathbf{d} &= \text{vec\_splat\_u8}(\mathbf{a}) \\ &\text{do i=0 to 15} \\ &\text{d}_{i} \leftarrow \text{SignExtend}(\mathbf{a}) \end{aligned}
```

Each element of the result is the value obtained by sign-extending a and casting it to an unsigned char value. Each element of \mathbf{d} is set to 256*sign(a) + a, where sign(a) is 0 for nonnegative a and 1 for negative a. The valid argument type and corresponding result type for $\mathbf{d} = \text{vec_splat_u8}(\mathbf{a})$ are shown in Figure 4-115. It is necessary to use the generic name, since the specific operation vec vspltisb returns a vector signed char value.



d	а	maps to
vector unsigned char	5-bit signed literal	vspltisb d,a

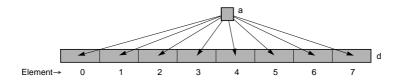
Figure 4-115. Copy Value into Sixteen Signed Integer Elements (8-Bit)

vec_splat_u16

vec_splat_u16

Vector Splat Unsigned Half-Word

Each element of the result is the value obtained by sign-extending a and casting it to an unsigned short value. Each element of d is set to 65536*sign(a) + a, where sign(a) is 0 for non-negative a and 1 for negative a. The valid argument type and corresponding result type for **a** = vec_splat_u16(a) are shown in Figure 4-116. It is necessary to use the generic name, since the specific operation vec_vspltish returns a vector signed short value.



d	а	maps to
vector unsigned short	5-bit signed literal	vspltish d,a

Figure 4-116. Copy Value into Eight Signed Integer Elements (16-Bit)

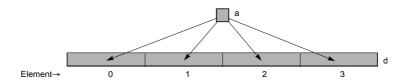
vec_splat_u32

vec_splat_u32

Vector Splat Unsigned Word

```
\mathbf{d} = \text{vec\_splat\_u32}(\mathbf{a})
\text{do i=0 to 3}
\text{d}_{\mathbf{i}} \leftarrow \text{SignExtend}(\mathbf{a})
and
```

Each element of the result is the value obtained by sign-extending a. and casting it to an unsigned int value. Each element of d is set to 4294967296*sign(a) + a, where sign(a) is 0 for non-negative a and 1 for negative a. The valid argument type and corresponding result type for **d** = vec_splat_u32(a) are shown in Figure 4-117. It is necessary to use the generic name, since the specific operation vec_vspltisw returns a vector signed int value.



d	а	maps to
vector unsigned int	5-bit signed literal	vspltisw d,a

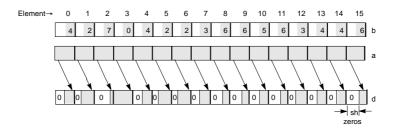
Figure 4-117. Copy Value into Four Signed Integer Elements (32-Bit)

vec_sr vec_sr

Vector Shift Right

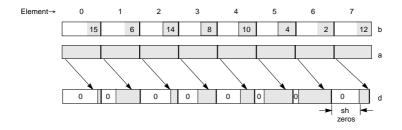
```
\begin{split} \mathbf{d} &= \text{vec\_sr}(\mathbf{a}, \mathbf{b}) \\ &\quad \quad \text{n} \leftarrow \text{number of elements} \\ &\quad \quad \text{s} \leftarrow 128/n \\ &\quad \quad \text{do i=0 to n-1} \\ &\quad \quad \text{d}_i \leftarrow \text{ShiftRight}(\mathbf{a}_i, \text{mod}(\mathbf{b}_i, \mathbf{s})) \end{split}
```

Each element of the result is the result of shifting the corresponding element of a right by the number of bits of the corresponding element of b. Zero bits are shifted in from the left for both signed and unsigned argument types. The valid combinations of argument types and the corresponding result types for **d** = vec_sr(**a**,**b**) are shown in Figure 4-118, Figure 4-119, and Figure 4-120.



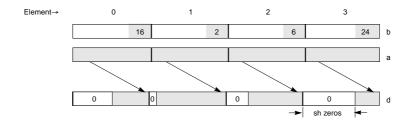
d	а	b	maps to
vector unsigned char	vector unsigned char	vector unsigned char	vsrb d.a.b
vector signed char	vector signed char	vector unsigned char	vsib d,a,b

Figure 4-118. Shift Bits Right in Sixteen Integer Elements (8-Bit)



d	а	b	maps to
vector unsigned short	vector unsigned short	vector unsigned short	vsrh d,a,b
vector signed short	vector signed short	vector unsigned short	vsiii u,a,b

Figure 4-119. Shift Bits Right in Eight Integer Elements (16-bit)



d	а	b	maps to
vector unsigned int	vector unsigned int	vector unsigned int	vsrw d,a,b
vector signed int	vector signed int	vector unsigned int	vsiw u,a,b

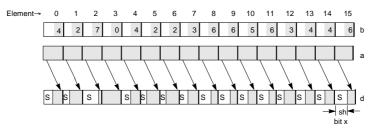
Figure 4-120. Shift Bits Right in Four Integer Elements (32-Bit)

vec_sra vec_sra

Vector Shift Right Algebraic

```
\begin{split} \mathbf{d} &= \text{vec\_sra}(\mathbf{a}, \mathbf{b}) \\ &\quad \text{n} \leftarrow \text{number of elements} \\ &\quad \mathbf{s} \leftarrow 128/n \\ &\quad \text{do i=0 to n-1} \\ &\quad \mathbf{d_i} \leftarrow \text{ShiftRightA}(\mathbf{a_i}, \text{mod}(\mathbf{b_i}, \mathbf{s})) \end{split}
```

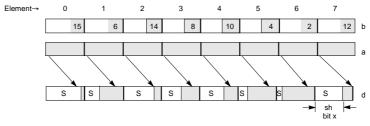
Each element of the result is the result of shifting the corresponding element of a right by the number of bits of the corresponding element of b. Copies of the sign bit are shifted in from the left for both signed and unsigned argument types. The valid combinations of argument types and the corresponding result types for **d** = vec_sra(a,b) are shown in Figure 4-121, Figure 4-122, and Figure 4-123.



*bit x = bit 0 of each element

d	а	b	maps to
vector unsigned char	vector unsigned char	vector unsigned char	vsrab d,a,b
vector signed char	vector signed char	vector unsigned char	vsiab u,a,b

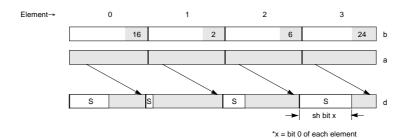
Figure 4-121. Shift Bits Right in Sixteen Integer Elements (8-Bit)



*x = bit 0 of each element

d	a	b	maps to
vector unsigned short	vector unsigned short	vector unsigned short	vsrah d,a,b
vector signed short	vector signed short	vector unsigned short	vsiaii u,a,b

Figure 4-122. Shift Bits Right in Eight Integer Elements (16-bit)



 d
 a
 b
 maps to

 vector unsigned int
 vector unsigned int
 vector unsigned int

 vector signed int
 vector signed int
 vector unsigned int

Figure 4-123. Shift Bits Right in Four Integer Elements (32-Bit)

vec_srl vec_srl

Vector Shift Right Long

```
\begin{split} \mathbf{d} &= \text{vec\_srl}(\mathbf{a}, \mathbf{b}) \\ &\quad \text{m} \leftarrow \mathbf{b}[125:127] \\ &\quad \text{if each } \mathbf{b}_{\text{i}}[5:7] = \text{m, where i ranges from 0 to 14} \\ &\quad \text{then } \mathbf{d} \leftarrow \text{ShiftRight}(\mathbf{a}, \text{m}) \\ &\quad \text{else } \mathbf{d} \leftarrow \text{Undefined} \end{split}
```

The result is obtained by shifting a right by a number of bits specified by the last 3 bits of the last element of b. The valid combinations of argument types and the corresponding result types for **d** = vec_srl(**a**,**b**) are shown in Figure 4-124.

Note that the low-order 3 bits of all byte elements in b must be the same; otherwise the value placed into d is undefined.



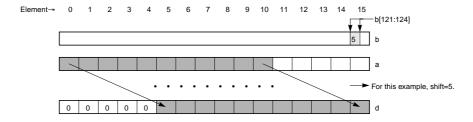
d	а	b	maps to
	vector unsigned char	vector unsigned char	
vector unsigned char	vector unsigned char	vector unsigned short	
	vector unsigned char	vector unsigned int	
	vector signed char	vector unsigned char	
vector signed char	vector signed char	vector unsigned short	
	vector signed char	vector unsigned int	
	vector bool char	vector unsigned char	
vector bool char	vector bool char	vector unsigned short	
	vector bool char	vector unsigned int	
	vector unsigned short	vector unsigned char	
vector unsigned short	vector unsigned short	vector unsigned short	
	vector unsigned short	vector unsigned int	
	vector signed short	vector unsigned char	
vector signed short	vector signed short	vector unsigned short	vsr d,a,b
	vector signed short	vector unsigned int	
	vector bool short	vector unsigned char	vsi u,a,b
vector bool short	vector bool short	vector unsigned short	
	vector bool short	vector unsigned int	
	vector pixel	vector unsigned char	
vector pixel	vector pixel	vector unsigned short	
	vector pixel	vector unsigned int	
	vector unsigned int	vector unsigned char	
vector unsigned int	vector unsigned int	vector unsigned short	
	vector unsigned int	vector unsigned int	
	vector signed int	vector unsigned char	
vector signed int	vector signed int	vector unsigned short	
	vector signed int	vector unsigned int	
	vector bool int	vector unsigned char	
vector bool int	vector bool int	vector unsigned short	
	vector bool int	vector unsigned int	

Figure 4-124. Shift Bits Right in Vector (128-Bit)

vec_sro vec_sro

Vector Shift Right by Octet

The result is obtained by shifting (unsigned) a right by a number of bytes specified by the shifting the value of the last element of b by 3 bits. The valid combinations of argument types and the corresponding result types for $\mathbf{d} = \text{vec} \, \text{sro}(\mathbf{a}, \mathbf{b})$ are shown in Figure 4-125.



d	а	b	maps to
vector unsigned char	vector unsigned char	vector unsigned char	
vector unsigned char	vector unsigned char	vector signed char	
vector signed char	vector signed char	vector unsigned char	
vector signed chai	vector signed char	vector signed char	
vector unsigned short	vector unsigned short	vector unsigned char	
vector unsigned short	vector unsigned short	vector signed char	
vector signed short	vector signed short	vector unsigned char	vsro d,a,b
vector signed short	vector signed short	vector signed char	
vector pixel	vector pixel	vector unsigned char	
vector pixer	vector pixel	vector signed char	
vector unsigned int	vector unsigned int	vector unsigned char	
vector unsigned int	vector unsigned int	vector signed char	
vector signed int	vector signed int	vector unsigned char	
vector signed int	vector signed int	vector signed char	
vector float	vector float	vector unsigned char	
vector float	vector float	vector signed char	

Figure 4-125. Right Byte Shift of Vector (128-Bit)

vec_st vec_st

Vector Store Indexed

```
vec\_st(a,b,c)
EA \leftarrow BoundAlign((b + c), 16)
MEM(EA,16) \leftarrow a
```

Each operation performs a 16-byte store of the value of a at a 16-byte aligned address. The b is taken to be an integer value, while c is a pointer. BoundAlign(b+c,16) is the largest value less than or equal to a b+c that is a multiple of 16. This is not, by itself, an acceptable way to store aligned data to unaligned addresses. This store is the one that is generated for a storing dereference of a pointer to a vector type. Plain char * is excluded in the mapping for c. The valid combinations of argument types for vec_st(a,b,c) are shown in Table 4-18. The result type is void.

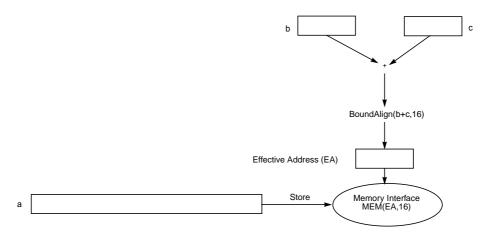


Figure 4-126. Vector Store Indexed

Table 4-18. vec_st—Vector Store Indexed Argument Types

а	b	С	Maps to
vector unsigned char	any integral type	vector unsigned char *	
vector unsigned char	any integral type	unsigned char *	
vector signed char	any integral type	vector signed char *	
vector signed char	any integral type	signed char *	
vector bool char	any integral type	vector bool char *	
vector bool char	any integral type	unsigned char *	
vector bool char	any integral type	signed char *	
vector unsigned short	any integral type	vector unsigned short *	
vector unsigned short	any integral type	unsigned short *	
vector signed short	any integral type	vector signed short *	
vector signed short	any integral type	short *	
vector bool short	any integral type	vector bool short *	
vector bool short	any integral type	unsigned short *	at ay a b a
vector bool short	any integral type	short *	stvx a,b,c
vector pixel	any integral type	vector pixel short *	
vector pixel	any integral type	unsigned short *	
vector pixel	any integral type	short *	
vector unsigned int	any integral type	vector unsigned int *	
vector unsigned int	any integral type	unsigned int *	
vector signed int	any integral type	vector signed int *	
vector signed int	any integral type	int *	
vector bool int	any integral type	vector bool int *	
vector bool int	any integral type	unsigned int *	
vector bool int	any integral type	int *	
vector float	any integral type	vector float *	
vector float	any integral type	float *	

vec_ste vec_ste

Vector Store Element Indexed

```
vec_ste(a,b,c)

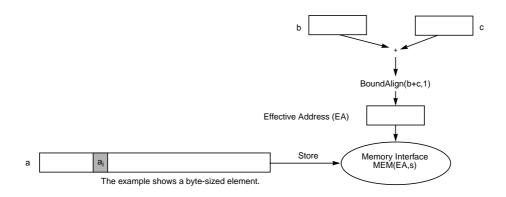
s \leftarrow 16/(\text{number of elements})

EA \leftarrow BoundAlign (b + c,s)

i \leftarrow mod(EA,16)/s

MEM(EA,s) \leftarrow a_i
```

A single element of a is stored at the effective address. BoundAlign(b+c,s) is the largest value less than or equal to b+c that is a multiple of s, where s is 1 for char pointers, 2 for short pointers, and 4 for int or float pointers. The element stored is the one whose position in the register matches the position of the adjusted address relative to 16-byte alignment (A16). If you do not know the alignment of the sum of b and c, you will not know which element is stored. Plain char * is excluded in the mapping for c. The valid combinations of argument types for vec_ste(a,b,c) are shown in Figure 4-127. The result type is void.



а	b	С	Maps to
vector unsigned char	any integral type	unsigned char *	
vector signed char	any integral type	signed char *	stvebx a,b,c
vector bool char	any integral type	unsigned char *	Sivebx a,b,c
vector bool char	any integral type	signed char *	
vector unsigned short	any integral type	unsigned short *	
vector signed short	any integral type	short *	
vector bool short	any integral type	unsigned short *	stvehx a,b,c
vector bool short	any integral type	short *	Siverix a,b,c
vector pixel	any integral type	unsigned short *	
vector pixel	any integral type	short *	
vector unsigned int	any integral type	unsigned int *	
vector unsigned int	any integral type	unsigned int *	
vector signed int	any integral type	int *	
vector signed int	any integral type	int *	
vector bool int	any integral type	unsigned int *	stvewx a,b,c
vector bool int	any integral type	unsigned int *	
vector bool int	any integral type	int *	
vector bool int	any integral type	int *	
vector float	any integral type	float *	

Figure 4-127. Vector Store Element

vec_stl vec_stl

Vector Store Indexed LRU

```
vec\_stl(a,b,c)
EA \leftarrow BoundAlign(b + c, 16)
MEM(EA,16) \leftarrow a
```

Each operation performs a 16-byte store of the value of a at a 16-byte aligned address. The b is taken to be an integer value, while c is a pointer. BoundAlign(b+c,16) is the largest value less than or equal to a b+c that is a multiple of 16. This is not, by itself, an acceptable way to store aligned data to unaligned addresses. The cache line stored into is marked Least Recently Used (LRU). Plain char * is excluded in the mapping for c. The valid combinations of argument types for vec_stl(a,b,c) are shown in Table 4-19. The result type is void.

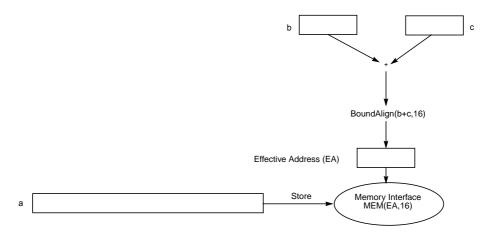


Figure 4-128. Vector Store Indexed LRU

Table 4-19vec_stl—Vector Store Index Argument Types

а	b	С	Maps to
vector unsigned char	any integral type	vector unsigned char *	
vector unsigned char	any integral type	unsigned char *	
vector signed char	any integral type	vector signed char *	
vector signed char	any integral type	signed char *	
vector bool char	any integral type	vector bool char *	
vector bool char	any integral type	unsigned char *	
vector bool char	any integral type	signed char *	
vector unsigned short	any integral type	vector unsigned short *	
vector unsigned short	any integral type	unsigned short *	
vector signed short	any integral type	vector signed short *	
vector signed short	any integral type	short *	
vector bool short	any integral type	vector bool short *	
vector bool short	any integral type	unsigned short *	
vector bool short	any integral type	short *	stvxl a,b,c
vector pixel	any integral type	vector pixel *	
vector pixel	any integral type	unsigned short *	
vector pixel	any integral type	short *	
vector unsigned int	any integral type	vector unsigned int *	
vector unsigned int	any integral type	unsigned int *	
vector signed int	any integral type	vector signed int *	
vector signed int	any integral type	int *	
vector bool int	any integral type	vector bool int *	
vector bool int	any integral type	unsigned int *	
vector bool int	any integral type	unsigned int *	
vector bool int	any integral type	int *	
vector float	any integral type	vector float *	
vector float	any integral type	float *	

vec_sub vec_sub

Vector Subtract

```
\mathbf{d} = \text{vec sub}(\mathbf{a}, \mathbf{b})
```

• Integer Subtract:

```
\begin{array}{ll} n & \leftarrow \text{ number of elements} \\ \text{do i=0 to } n\text{--}1 \\ \text{d}_i & \leftarrow \text{a}_i \text{ --} \text{b}_i \\ \text{end} \end{array}
```

• Floating-Point Subtract:

```
do i=0 to 3

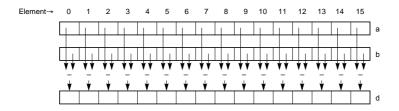
d_i \leftarrow a_i -_{fp} b_i

end
```

Each element of the result is the difference between the corresponding elements of a and b. The arithmetic is modular for integer types.

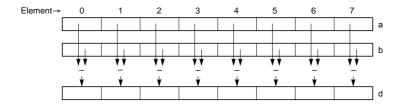
For vector float argument types, if VSCR[NJ] = 1, every denormalized vector float operand element is truncated to a 0 of the same sign before the operation is carried out, and each denormalized vector float result element truncates to a 0 of the same sign.

The valid combinations of argument types and the corresponding result types for **d** = vec_sub(**a**,**b**) are shown in Figure 4-129, Figure 4-130, Figure 4-131, and Figure 4-132.



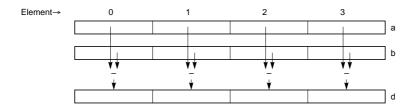
d	а	b	maps to
vector unsigned char	vector unsigned char	vector unsigned char	vsububm d,a,b
	vector unsigned char	vector bool char	
	vector bool char	vector unsigned char	
vector signed char	vector signed char	vector signed char	
	vector signed char	vector bool char	
	vector bool char	vector signed char	

Figure 4-129. Subtract Sixteen Integer Elements (8-bit)



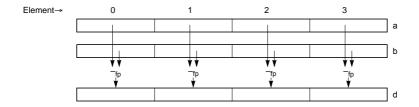
d	а	b	maps to
vector unsigned short	vector unsigned short	vector unsigned short	
	vector unsigned short	vector bool short	
	vector bool short	vector unsigned short	vsubuhm d,a,b
	vector signed short	vector signed short	vsubulili u,a,b
vector signed short	vector signed short	vector bool short	
	vector bool short	vector signed short	

Figure 4-130. Subtract Eight Integer Elements (16-bit)



d	а	b	maps to
vector unsigned int	vector unsigned int	vector unsigned int	vsubuwm d.a.b
	vector unsigned int	vector bool int	
	vector bool int	vector unsigned int	
vector signed int	vector signed int	vector signed int	vsubuwiii u,a,b
	vector signed int	vector bool int	
	vector bool int	vector signed int	

Figure 4-131. Subtract Four Integer Elements (32-bit)



d	а	b	maps to
vector float	vector float	vector float	vsubfp d,a,b

Figure 4-132. Subtract Four Floating-Point Elements (32-bit)

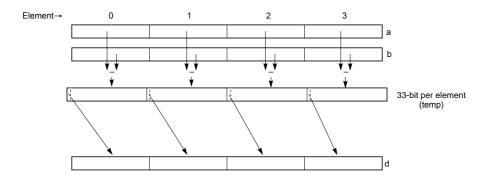
vec subc

vec_subc

Vector Subtract Carryout

```
\begin{aligned} \mathbf{d} &= \text{vec\_subc}(\mathbf{a}, \mathbf{b}) \\ &\text{do i=0 to 3} \\ &\text{d}_{i} &= \text{BorrowOut}(\mathbf{a}_{i} - \mathbf{b}_{i}) \\ &\text{end} \end{aligned}
```

Each element of b is subtracted from the corresponding element in a. The borrow from each difference is complemented and zero-extended and placed into the corresponding element of d. BorrowOut (a - b) is 0 if a borrow occurred and 1 if no borrow occurred. The valid combination of argument types and the corresponding result type for $\mathbf{d} = \text{vec_subc}(\mathbf{a}, \mathbf{b})$ are shown in Figure 4-133.



d	а	b	maps to
vector unsigned int	vector unsigned int	vector unsigned int	vsubcuw d,a,b

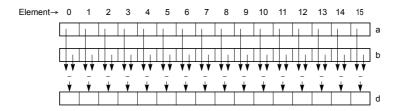
Figure 4-133. Carryout of Four Unsigned Integer Subtracts (32-bit)

vec_subs vec_subs

Vector Subtract Saturated

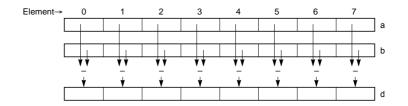
```
\begin{aligned} \mathbf{d} &= vec\_subs(\mathbf{a}, \mathbf{b}) \\ &\quad \text{n} &\leftarrow \text{number of elements} \\ &\quad \text{do i=0 to n-1} \\ &\quad \text{d}_i \leftarrow \text{Saturate } (\mathbf{a}_i - \mathbf{b}_i) \\ &\quad \text{end} \end{aligned}
```

Each element of the result is the saturated difference between the corresponding elements of a and b. If saturation occurs, VSCR[SAT] is set (see Table 4-1). The valid combinations of argument types and the corresponding result types for **d** = vec_subs(**a**,**b**) are shown in Figure 4-134, Figure 4-135, and Figure 4-136.



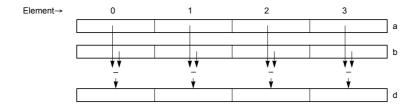
d	а	b	maps to
	vector unsigned char	vector unsigned char	
vector unsigned char	vector unsigned char	vector bool char	vsububs d,a,b
	vector bool char	vector unsigned char	
	vector signed char	vector signed char	
vector signed char	vector signed char	vector bool char	vsubsbs d,a,b
	vector bool char	vector signed char	

Figure 4-134. Subtract Saturating Sixteen Integer Elements (8-bit)



d	а	b	maps to
	vector unsigned short	vector unsigned short	
vector unsigned short	vector unsigned short	vector bool short	vsubuhs d,a,b
	vector bool short	vector unsigned short	
	vector signed short	vector signed short	
vector signed short	vector signed short	vector bool short	vsubshs d,a,b
	vector bool short	vector signed short	

Figure 4-135. Subtract Saturating Eight Integer Elements (16-bit)



d	а	b	maps to
	vector unsigned int	vector unsigned int	
vector unsigned int	vector unsigned int	vector bool int	vsubuws d,a,b
	vector bool int	vector unsigned int	
	vector signed int	vector signed int	
vector signed int	vector signed int	vector bool int	vsubsws d,a,b
	vector bool int	vector signed int	

Figure 4-136. Subtract Saturating Four Integer Elements (32-bit)

vec sum4s

vec_sum4s

Vector Sum Across Partial (1/4) Saturated

```
\mathbf{d} = \text{vec sum} 4\mathbf{s}(\mathbf{a}, \mathbf{b})
```

• For a with 8-bit elements:

```
do i=0 to 3 d_i \leftarrow \text{Saturate } (a_{4i} + a_{4i+1} + a_{4i+2} + a_{4i+3} + b_i) end
```

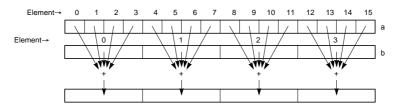
• For a with 16-bit elements:

```
do i=0 to 3

d_i \leftarrow Saturate(a_{2i} + a_{2i+1} + b_i)

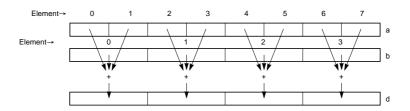
end
```

Each element of the result is the 32-bit saturated sum of the corresponding element in b and all elements in a with positions overlapping those of that element. If saturation occurs, VSCR[SAT] is set (see Table 4-1). The valid combinations of argument types and the corresponding result types for **d** = vec_sum4s(a,b) are shown in Figure 4-137 and Figure 4-138.



d	а	b	maps to
vector unsigned int	vector unsigned char	vector unsigned int	vsum4ubs d,a,b
vector signed int	vector signed char	vector signed int	vsum4sbs d,a,b

Figure 4-137. Four Sums in the Integer Elements (32-Bit)



d	а	b	maps to
vector signed int	vector signed short	vector signed int	vsum4shs d,a,b

Figure 4-138. Four Sums in the Integer Elements (32-Bit)

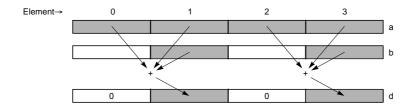
vec sum2s

vec_sum2s

Vector Sum Across Partial (1/2) Saturated

```
\begin{aligned} \mathbf{d} &= \text{vec\_sum2s}(\mathbf{a}, \mathbf{b}) \\ &\text{do i=0 to 1} \\ &\text{d}_{2i} \leftarrow 0 \\ &\text{d}_{2i+1} \leftarrow \text{Saturate}(a_{2i} + a_{2i+1} + b_{2i+1}) \\ &\text{end} \end{aligned}
```

The first and third elements of the result are 0. The second element of the result is the 32-bit saturated sum of the first two elements of a and the second element of b. The fourth element of the result is the 32-bit saturated sum of the last two elements of a and the fourth element of b. If saturation occurs, VSCR[SAT] is set (see Table 4-1). The valid combination of argument types and the corresponding result type for $\mathbf{d} = \text{vec_sum2s}(\mathbf{a}, \mathbf{b})$ are shown in Figure 4-139.



d	а	b	maps to
vector signed int	vector signed int	vector signed int	vsum2sws d,a,b

Figure 4-139. Two Saturated Sums in the Four Signed Integer Elements (32-Bit)

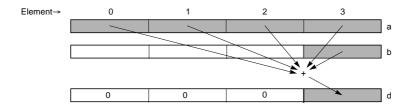
vec sums

vec sums

Vector Sum Saturated

```
\begin{aligned} \mathbf{d} &= \text{vec\_sums}(\mathbf{a}, \mathbf{b}) \\ &\text{do i=0 to 2} \\ &d_i \leftarrow 0 \\ &\text{end} \\ &d_3 \leftarrow \text{Saturate}(a_0 + a_1 + a_2 + a_3 + b_3) \end{aligned}
```

The first three elements of the result are 0. The fourth element of the result is the 32-bit saturated sum of all elements of a and the fourth element of b. If saturation occurs, VSCR[SAT] is set (see Table 4-1). The valid combination of argument types and the corresponding result type for **d** = vec sums(**a**,**b**) are shown in Figure 4-140.



d	а	b	maps to
vector signed int	vector signed int	vector signed int	vsumsws d,a,b

Figure 4-140. Saturated Sum of Five Signed Integer Elements (32-Bit)

vec trunc

vec trunc

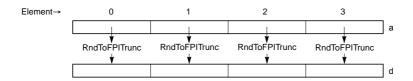
Vector Truncate

```
\begin{aligned} \mathbf{d} &= vec\_trunc(\mathbf{a}) \\ & \text{do } i\text{=0 to 3} \\ & \text{d}_i \leftarrow \text{RndToFPITrunc}(\mathbf{a}_i) \\ & \text{end} \end{aligned}
```

Each single-precision floating-point word element in a is rounded to a single-precision floating-point integer, using the Round-toward-Zero mode, and placed into the corresponding word element of d. Each element of the result is thus the value of the corresponding element of a truncated to an integral value.

The operation is independent of VSCR[NJ].

The valid argument type and corresponding result type for $\mathbf{d} = \text{vec_trunc}(\mathbf{a})$ are shown in Figure 4-141.



d	а	maps to
vector float	vector float	vrfiz d,a

Figure 4-141. Round-to-Zero of Four Floating-Point Integer Elements (32-Bit)

vec_unpackh

vec_unpackh

Vector Unpack High Element

```
\mathbf{d} = \text{vec unpackh}(\mathbf{a})
```

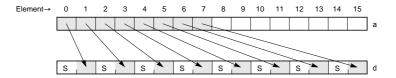
• Integer value:

```
\begin{array}{l} n \; \longleftarrow \; number \; of \; elements \; in \; \boldsymbol{d} \\ \text{do } i \text{=0 to } n\text{-}1 \\ \text{d}_i \; \longleftarrow \; \text{SignExtend}(a_i) \\ \text{end} \end{array}
```

• Pixel value:

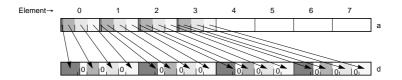
```
do i=0 to 3 d_i \leftarrow SignExtend(a_i[0]) \parallel 000 \parallel a_i[1:5] \parallel 000 \parallel a_i[6:10] \parallel 000 \parallel a_i[11:15] end
```

Each element of the result is the result of extending the corresponding half-width high element of a. The valid argument types and corresponding result types for **d** = vec unpackh(**a**) are shown in Figure 4-142, Figure 4-143, and Figure 4-144.



d	а	maps to	
vector signed short	vector signed char	wunkheh d a	
vector bool short	vector bool char	vupkhsb d,a	

Figure 4-142. Unpack High-Order Elements (8-Bit) to Elements (16-Bit)

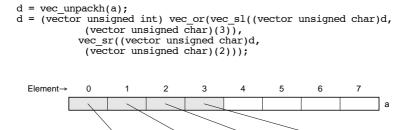


d	а	maps to
vector unsigned int	vector pixel	vupkhpx d,a

Figure 4-143. Unpack High-Order Pixel Elements (16-Bit) to Elements (32-Bit)

Programming note: Notice that the unpacking done by the vector unpack element operations for vector pixel values does not reverse the packing done by the vector pack pixel operation. Specifically, if a 16-bit pixel is unpacked to a 32-bit pixel which is then packed to a 16-bit pixel, the resulting 16-bit pixel will not, in general, be equal to the original 16-bit pixel (because, for each channel except the first, vector unpack element inserts high-order bits while vector pack pixel discards low-order bits.)

This was designed to optimize image processing where the unpacked values would be multiplied by small coefficients and accumulated in a digital filter. The usual transformation from the 16-bit pixel to a 32-bit pixel involves multiplication of the RGB channels by 255/31. This can be accomplished by replicating the 3 most significant bits in the least significant bits using the operations:



d	а	maps to	
vector signed int	vector signed short	vupkhsh d,a	
vector bool int	vector bool short	vupnisii u,a	

Figure 4-144. Unpack High-Order Signed Integer Elements (16-Bit) to Signed Integer Elements (32-Bit)

vec_unpackl

vec_unpackl

Vector Unpack Low Element

```
\mathbf{d} = \text{vec unpackl}(\mathbf{a})
```

• Integer value:

```
n \leftarrow number of elements in d do i=0 to n-1 d_i \leftarrow SignExtend(a_{i+n}) end
```

• Pixel value:

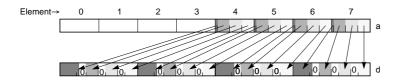
```
do i=0 to 3 d_i \leftarrow SignExtend(a_{i+n}[0]) \|000\|a_{i+n}[1:5]\|000\|a_{i+n}[6:10]\|000\|a_{i+n}[11:15] end
```

Each element of the result is the result of extending the corresponding half-width low element of a. The valid argument types and corresponding result types for **d** = vec unpackl(**a**) are shown in Figure 4-145, Figure 4-146, and Figure 4-147.



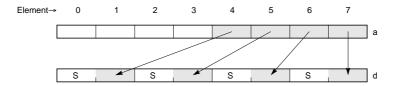
d	а	maps to	
vector signed short	vector signed char	vunkleh d a	
vector bool short	vector bool char	vupklsb d,a	

Figure 4-145. Unpack Low-Order Elements (8-Bit) to Elements (16-Bit)



d	а	maps to
vector unsigned int	vector pixel	vupklpx d,a

Figure 4-146. Unpack Low-Order Pixel Elements (16-Bit) to Elements (32-Bit)



d	а	maps to	
vector signed int	vector signed short	vupklsh d,a	
vector bool int	vector bool short	ναρκιστί α,α	

Figure 4-147. Unpack Low-Order Signed Integer Elements (16-Bit) to Signed Integer Elements (32-Bit)

Programming note: Notice that the unpacking done by the vector unpack element operations for vector pixel values does not reverse the packing done by the vector pack pixel operation. Specifically, if a 16-bit pixel is unpacked to a 32-bit pixel which is then packed to a 16-bit pixel, the resulting 16-bit pixel will not, in general, be equal to the original 16-bit pixel (because, for each channel except the first, vector unpack element inserts high-order bits while vector pack pixel discards low-order bits.)

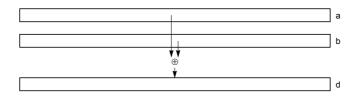
This was designed to optimize image processing where the unpacked values would be multiplied by small coefficients and accumulated in a digital filter. The usual transformation from the 16-bit pixel to a 32-bit pixel involves multiplication of the RGB channels by 255/31. This can be accomplished by replicating the 3 most significant bits in the least significant bits using the operations:

vec_xor vec_xor

Vector Logical XOR

$$\mathbf{d} = \text{vec}_\text{xor}(\mathbf{a}, \mathbf{b})$$
$$\mathbf{d} \leftarrow \mathbf{a} \oplus \mathbf{b}$$

Each bit of the result is the logical XOR of the corresponding bits of a and b. The valid combinations of argument types and the corresponding result types for $\mathbf{d} = \text{vec } \text{xor}(\mathbf{a}, \mathbf{b})$ are shown in Figure 4-148.



d	а	b	maps to
	vector unsigned char	vector unsigned char	
vector unsigned char	vector unsigned char	vector bool char	
	vector bool char	vector unsigned char	
	vector signed char	vector signed char	
vector signed char	vector signed char	vector bool char	
	vector bool char	vector signed char	
vector bool char	vector bool char	vector bool char	
	vector unsigned short	vector unsigned short	
vector unsigned short	vector unsigned short	vector bool short	
	vector bool short	vector unsigned short	
	vector signed short	vector signed short	
vector signed short	vector signed short	vector bool short	vxor d,a,b
	vector bool short	vector signed short	vxoi u,a,b
vector bool short	vector bool short	vector bool short	
	vector unsigned int	vector unsigned int	
vector unsigned int	vector unsigned int	vector bool int	
	vector bool int	vector unsigned int	
	vector signed int	vector signed int	
vector signed int	vector signed int	vector bool int	
	vector bool int	vector signed int	
vector bool int	vector bool int	vector bool int	
	vector bool int	vector float	
vector float	vector float	vector bool int	
	vector float	vector float	

Figure 4-148. Logical Bit-Wise XOR

4.5 AltiVec Predicates

The AltiVec predicates all begin with vec_all_ or vec_any_. The AltiVec predicates are organized alphabetically by predicate name with a definition of the permitted generic AltiVec predicates. The specific operations do not exist for the predicates.

Where possible, the description is supported by reference figures indicating data modifications and including a table that lists:

- the valid set of argument types for that predicate, and
- the specific AltiVec instruction generated for that set of arguments. The AltiVec instruction is in the form v-----. x,a,b, where v----- represents the instruction and x,a,b represent the operands. The x represents an unused vector result of the vector compare instruction used to implement the predicate. The order of operands listed after the instruction indicate the order in which they are applied for that predicate.

For example,

```
\begin{tabular}{ll} vec_{\tt any\_lt}(vector\ unsigned\ char,\ vector\ unsigned\ char)\\ maps\ to\ the\ instruction \end{tabular}
```

vcmpgtb. x,b,a

indicating that the operands are applied in reverse order for this predicate.

vec_all_eq

vec all eq

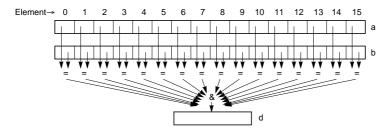
All Elements Equal

```
\begin{split} \mathbf{d} &= vec\_all\_eq(\mathbf{a}, \mathbf{b}) \\ &\quad n \leftarrow \text{number of elements} \\ &\quad \text{if each } a_i =_{\text{int}} b_i \text{, where i ranges from 0 to n-1} \\ &\quad \text{then } \mathbf{d} \leftarrow 1 \\ &\quad \text{else } \mathbf{d} \leftarrow 0 \end{split}
```

The predicate vec_all_eq returns 1 if every element of a is equal to the corresponding element of b. Otherwise, it returns 0.

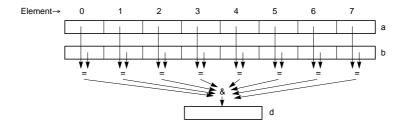
For vector float argument types, if VSCR[NJ] = 1, every denormalized floating-point operand element is truncated to 0 before the comparison.

The valid combinations of argument types and the corresponding result type for **d** = vec_all_eq(**a**,**b**) are shown in Figure 4-149, Figure 4-150, Figure 4-151, and Figure 4-152.



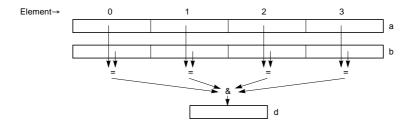
d	a	b	Maps to
int	vector unsigned char	vector unsigned char	vcmpequb. x,a,b
	vector unsigned char	vector bool char	
	vector signed char	vector signed char	
	vector signed char	vector bool char	
	vector bool char	vector unsigned char	
	vector bool char	vector signed char	
	vector bool char	vector bool char	

Figure 4-149. All Equal of Sixteen Integer Elements (8-bits)



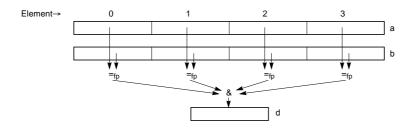
d	а	b	Maps to
	vector unsigned short	vector unsigned short	
	vector unsigned short	vector bool short	
	vector signed short	vector signed short	vcmpequh. x,a,b
int	vector signed short	vector bool short	
	vector bool short	vector unsigned short	vernpequii. x,a,b
	vector bool short	vector signed short	
	vector bool short	vector bool short	
	vector pixel	vector pixel	

Figure 4-150. All Equal of Eight Integer Elements (16-Bit)



d	а	b	Maps to
	vector unsigned int	vector unsigned int	
	vector unsigned int	vector bool int	
int	vector signed int	vector signed int	
	vector signed int	vector bool int	vcmpequw. x,a,b
	vector bool int	vector unsigned int	
	vector bool int	vector signed int	
	vector bool int	vector bool int	

Figure 4-151. All Equal of Four Integer Elements (32-Bit)



d	а	b	Maps to
int	vector float	vector float	vcmpeqfp. x,a,b

Figure 4-152. All Equal of Four Floating-Point Elements (32-Bit)

vec_all_ge

vec_all_ge

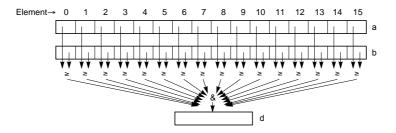
All Elements Greater Than or Equal

```
\begin{split} \mathbf{d} &= vec\_all\_ge(\mathbf{a}, \mathbf{b}) \\ &\quad n \leftarrow \text{number of elements} \\ &\quad \text{if each } \mathbf{a}_i \geq \mathbf{b}_i, \text{ where i ranges from 0 to n-1} \\ &\quad \text{then } \mathbf{d} \leftarrow \mathbf{1} \\ &\quad \text{else } \mathbf{d} \leftarrow \mathbf{0} \end{split}
```

The predicate vec_all_ge returns 1 if every element of a is greater than or equal to the corresponding element of b. Otherwise, it returns 0.

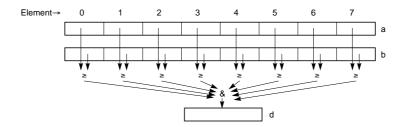
For vector float argument types, if VSCR[NJ] = 1, every denormalized floating-point operand element is truncated to 0 before the comparison.

The valid combinations of argument types and the corresponding result type for **d** = vec_all_ge(a,b) are shown in Figure 4-153, Figure 4-154, Figure 4-155, and Figure 4-156.



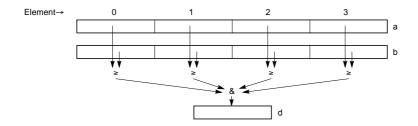
d	а	b	Maps to
	vector unsigned char	vector unsigned char	
	vector unsigned char	vector bool char	vcmpgtub. x.b,a
int	vector bool char	vector unsigned char	
l III	vector signed char	vector signed char	
	vector signed char	vector bool char	vcmpgtsb. x,b,a
	vector bool char	vector signed char	-

Figure 4-153. All Greater Than or Equal of Sixteen Integer Elements (8-bits)



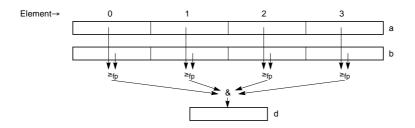
d	а	b	Maps to
	vector unsigned short	vector unsigned short	
	vector unsigned short	vector bool short	vcmpgtuh. x,b,a
int	vector bool short	vector unsigned short	
l lik	vector signed short	vector signed short	
	vector signed short	vector bool short	vcmpgtsh. x,b,a
	vector bool short	vector signed short	

Figure 4-154. All Greater Than or Equal of Eight Integer Elements (16-Bit)



d	а	b	Maps to
	vector unsigned int	vector unsigned int	
	vector unsigned int	vector bool int	vcmpgtuw. x,b,a
int	vector bool int	vector unsigned int	
	vector signed int	vector signed int	
	vector signed int	vector bool int	vcmpgtsw. x,b,a
	vector bool int	vector signed int	

Figure 4-155. All Greater Than or Equal of Four Integer Elements (32-Bit)



d	а	b	Maps to
int	vector float	vector float	vcmpgefp. x,a,b

Figure 4-156. All Greater Than or Equal of Four Floating-Point Elements (32-Bit)

vec_all_gt

vec_all_gt

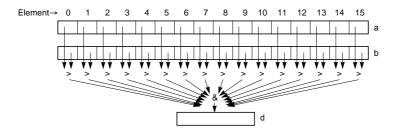
All Elements Greater Than

```
\begin{split} \mathbf{d} &= vec\_all\_gt(\mathbf{a}, \mathbf{b}) \\ &\quad n \leftarrow \text{number of elements} \\ &\quad \text{if each } \mathbf{a_i} > \mathbf{b_i}, \text{ where i ranges from 0 to n-1} \\ &\quad \text{then } \mathbf{d} \leftarrow \mathbf{1} \\ &\quad \text{else} \ \leftarrow \ \mathbf{0} \end{split}
```

The predicate vec_all_gt returns 1 if every element of a is greater than the corresponding element of b. Otherwise, it returns 0.

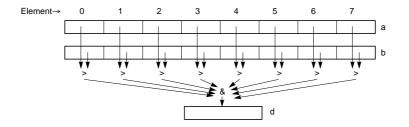
For vector float argument types, if VSCR[NJ] = 1, every denormalized floating-point operand element is truncated to 0 before the comparison.

The valid combinations of argument types and the corresponding result type for **d** = vec_all_gt(a,b) are shown in Figure 4-157, Figure 4-158, Figure 4-159, and Figure 4-160.



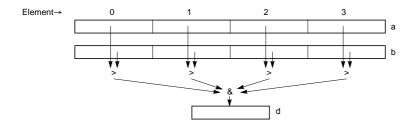
d	а	b	Maps to
	vector unsigned char	vector unsigned char	
	vector unsigned char	vector bool char	vcmpgtub. x,a,b
int	vector bool char	vector unsigned char	
III	vector signed char	vector signed char	
	vector signed char	vector bool char	vcmpgtsb. x,a,b
	vector bool char	vector signed char	

Figure 4-157. All Greater Than of Sixteen Integer Elements (8-bits)



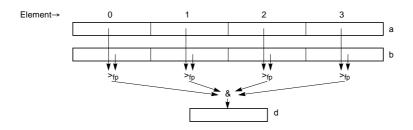
d	а	b	Maps to
	vector unsigned short	vector unsigned short	
	vector unsigned short	vector bool short	vcmpgtuh. x,a,b
int	vector bool short	vector unsigned short	
	vector signed short	vector signed short	
	vector signed short	vector bool short	vcmpgtsh. x,a,b
	vector bool short	vector signed short	

Figure 4-158. All Greater Than of Eight Integer Elements (16-Bit)



d	а	b	Maps to
	vector unsigned int	vector unsigned int	
	vector unsigned int	vector bool int	vcmpgtuw. x,a,b
int	vector bool int	vector unsigned int	
""	vector signed int	vector signed int	
	vector signed int	vector bool int	vcmpgtsw. x,a,b
	vector bool int	vector signed int	

Figure 4-159. All Greater Than of Four Integer Elements (32-Bit)



d	а	b	Maps to
int	vector float	vector float	vcmpgtfp. x,a,b

Figure 4-160. All Greater Than of Four Floating-Point Elements (32-Bit)

vec_all_in

vec all in

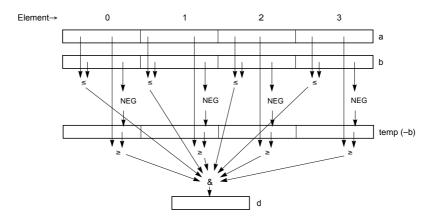
All Elements in Bounds

```
\label{eq:decomposition} \begin{split} \mathbf{d} &= vec\_all\_in(\mathbf{a}, \mathbf{b}) \\ &\quad \text{if each } \mathbf{a}_i \leq \mathbf{b}_i \text{ and } \mathbf{a}_i \geq -\mathbf{b}_i \text{, where i ranges from 0 to 3} \\ &\quad \text{then } \mathbf{d} \leftarrow \mathbf{1} \\ &\quad \text{else} \quad \leftarrow \mathbf{0} \end{split}
```

The predicate vec_all_in returns 1 if every element of a is less than or equal to the corresponding element of b (high bound) and greater than or equal to the negative (NEG) of the corresponding element of b (low bound). Otherwise, it returns 0.

If VSCR[NJ] = 1, every denormalized floating-point operand element is truncated to 0 before the comparison.

The valid argument types and the corresponding result type for $\mathbf{d} = \text{vec_all_in}(\mathbf{a}, \mathbf{b})$ are shown in Figure 4-161.



d	а	b	Maps to
int	vector float	vector float	vcmpbfp. x,a,b

Figure 4-161. All in Bounds of Four Floating-Point Elements (32-Bit)

vec_all_le

vec_all_le

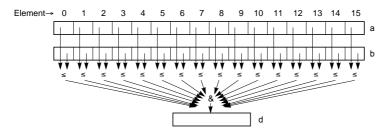
All Elements Less Than or Equal

```
\begin{split} \mathbf{d} &= \text{vec\_all\_le}(\mathbf{a}, \mathbf{b}) \\ &\quad \text{n} \leftarrow \text{number of elements} \\ &\quad \text{if each } \mathbf{a}_i \leq \mathbf{b}_i, \text{ where i ranges from 0 to n-1} \\ &\quad \text{then } \mathbf{d} \leftarrow \mathbf{0} \\ &\quad \text{else } \mathbf{d} \leftarrow \mathbf{1} \end{split}
```

The predicate vec_all_le returns 1 if every element of a is less than or equal to the corresponding element of b. Otherwise, it returns 0.

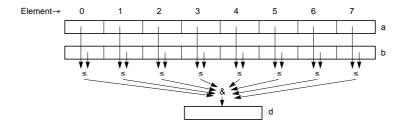
For vector float argument types, if VSCR[NJ] = 1, every denormalized floating-point operand element is truncated to 0 before the comparison.

The valid combinations of argument types and the corresponding result type for **d** = vec_all_le(a,b) are shown in Figure 4-162, Figure 4-163, Figure 4-164, and Figure 4-165.



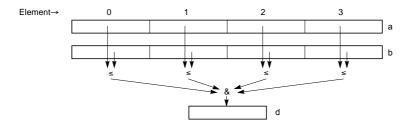
d	а	b	Maps to
	vector unsigned char	vector unsigned char	
	vector unsigned char	vector bool char	vcmpgtub. x,a,b
int	vector bool char	vector unsigned char	
"""	vector signed char	vector signed char	
	vector signed char	vector bool char	vcmpgtsb. x,a,b
	vector bool char	vector signed char	

Figure 4-162. All Less Than or Equal of Sixteen Integer Elements (8-bits)



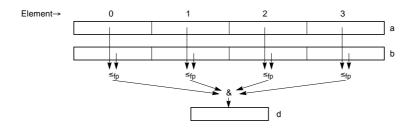
d	а	b	Maps to
	vector unsigned short	vector unsigned short	
	vector unsigned short	vector bool short	vcmpgtuh. x,a,b
int	vector bool short	vector unsigned short	
	vector signed short	vector signed short	
	vector signed short	vector bool short	vcmpgtsh. x,b,a
	vector bool short	vector signed short	

Figure 4-163. All Less Than or Equal of Eight Integer Elements (16-Bit)



d	а	b	Maps to
	vector unsigned int	vector unsigned int	
	vector unsigned int	vector bool int	vcmpgtuw. x,a,b
int	vector bool int	vector unsigned int	
""	vector signed int	vector signed int	
	vector signed int	vector bool int	vcmpgtsw. x,a,b
	vector bool int	vector signed int	

Figure 4-164. All Less Than or Equal of Four Integer Elements (32-Bit)



d	а	b	Maps to
int	vector float	vector float	vcmpgefp. x,b,a

Figure 4-165. All Less Than or Equal of Four Floating-Point Elements (32-Bit)

vec_all_lt

vec all It

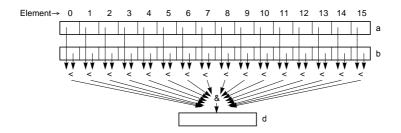
All Elements Less Than

```
\begin{split} \mathbf{d} &= vec\_all\_lt(\mathbf{a}, \mathbf{b}) \\ &\quad n \leftarrow \text{number of elements} \\ &\quad \text{if each } \mathbf{a_i} < \mathbf{b_i}, \text{ where i ranges from 0 to n-1} \\ &\quad \text{then } \mathbf{d} \leftarrow \mathbf{1} \\ &\quad \text{else } \mathbf{d} \leftarrow \mathbf{0} \end{split}
```

The predicate vec_all_lt returns 1 if every element of a is less than the corresponding element of b. Otherwise, it returns 0.

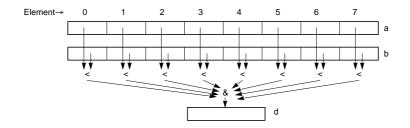
For vector float argument types, if VSCR[NJ] = 1, every denormalized floating-point operand element is truncated to 0 before the comparison.

The valid combinations of argument types and the corresponding result type for **d** = vec_all_lt(**a**,**b**) are shown in Figure 4-166, Figure 4-167, Figure 4-168, and Figure 4-169.



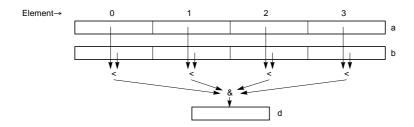
d	а	b	Maps to
	vector unsigned char	vector unsigned char	
int	vector unsigned char	vector bool char	vcmpgtub. x,b,a
	vector bool char	vector unsigned char	
l iii	vector signed char	vector signed char	
	vector signed char	vector bool char	vcmpgtsb. x,b,a
	vector bool char	vector signed char	

Figure 4-166. All Less Than of Sixteen Integer Elements (8-bits)



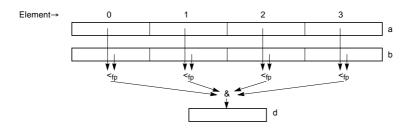
d	а	b	Maps to
	vector unsigned short	vector unsigned short	
	vector unsigned short	vector bool short	vcmpgtuh. x,b,a
int	vector bool short	vector unsigned short	
l III	vector signed short	vector signed short	
	vector signed short	vector bool short	vcmpgtsh. x,b,a
	vector bool short	vector signed short	

Figure 4-167. All Less Than of Eight Integer Elements (16-Bit)



d	а	b	Maps to
	vector unsigned int	vector unsigned int	
	vector unsigned int	vector bool int	vcmpgtuw. x,b,a
int	vector bool int	vector unsigned int	
nit .	vector signed int	vector signed int	
	vector signed int	vector bool int	vcmpgtsw. x,b,a
	vector bool int	vector signed int	

Figure 4-168. All Less Than of Four Integer Elements (32-Bit)



d	а	b	Maps to
int	vector float	vector float	vcmpgtfp. x,b,a

Figure 4-169. All Less Than of Four Floating-Point Elements (32-Bit)

vec_all_nan

vec all nan

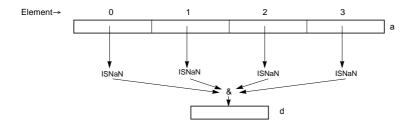
All Elements Not a Number

```
\label{eq:def} \begin{split} \mathbf{d} &= vec\_all\_nan(\mathbf{a}) \\ &\quad \text{if each ISNaN}(a_{\underline{i}}) = 1 \text{, where i ranges from 0 to 3} \\ &\quad \text{then } \mathbf{d} \leftarrow 1 \\ &\quad \text{else } \mathbf{d} \leftarrow 0 \end{split}
```

The predicate vec_all_nan returns 1 if every element of a is Not a Number (NaN). Otherwise, it returns 0.

The operation is independent of VSCR[NJ].

The valid argument type and corresponding result type for $\mathbf{d} = \text{vec_all_nan}(\mathbf{a})$ are shown in Figure 4-170.



d	а	Maps to
int	vector float	vcmpeqfp. x,a,a

Figure 4-170. All NaN of Four Floating-Point Elements (32-Bit)

vec_all_ne

vec all ne

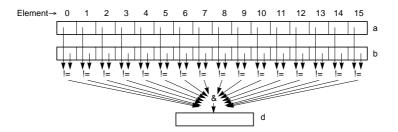
All Elements Not Equal

```
\begin{split} \mathbf{d} &= vec\_all\_ne(\mathbf{a}, \mathbf{b}) \\ &\quad n \leftarrow number \ of \ elements \\ &\quad \text{if each } \mathbf{a}_i \ != \ b_i \text{, where i ranges from 0 to n-1} \\ &\quad \text{then } \mathbf{d} \leftarrow 1 \\ &\quad \text{else } \mathbf{d} \leftarrow 0 \end{split}
```

The predicate vec_all_ne returns 1 if every element of a is not equal to (!=) the corresponding element of b. Otherwise, it returns 0.

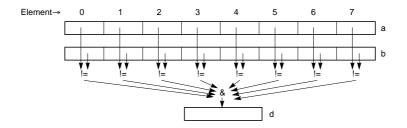
For vector float argument types, if VSCR[NJ] = 1, every denormalized floating-point operand element is truncated to 0 before the comparison.

The valid combinations of argument types and the corresponding result type for **d** = vec_all_ne(a,b) are shown in Figure 4-171, Figure 4-172, Figure 4-173, and Figure 4-174.



d	а	b	Maps to
	vector unsigned char	vector unsigned char	
	vector unsigned char	vector bool char	
	vector signed char	vector signed char	
int	vector signed char	vector bool char	vcmpequb. x,a,b
	vector bool char	vector unsigned char	
	vector bool char	vector signed char	
	vector bool char	vector bool char	

Figure 4-171. All Not Equal of Sixteen Integer Elements (8-bits)



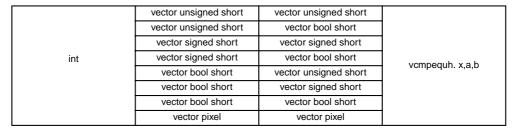
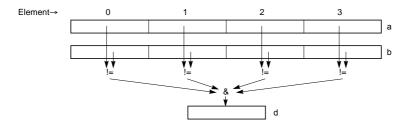
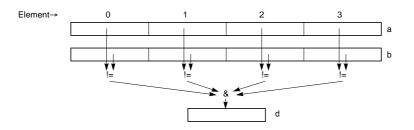


Figure 4-172. All Not Equal of Eight Integer Elements (16-Bit)



	vector unsigned int	vector unsigned int	
	vector unsigned int	vector bool int	
int	vector signed int	vector signed int	
int	vector signed int	vector bool int	vcmpequw. x,a,b
	vector bool int	vector unsigned int	
	vector bool int	vector signed int	
	vector bool int	vector bool int	

Figure 4-173. All Not Equal of Four Integer Elements (32-Bit)



d	а	b	Maps to
int	vector float	vector float	vcmpeqfp. x,a,b

Figure 4-174. All Not Equal of Four Floating-Point Elements (32-Bit)

vec_all_nge

vec_all_nge

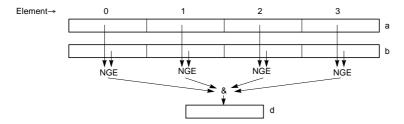
All Elements Not Greater Than or Equal

```
\label{eq:def} \begin{split} \mathbf{d} &= vec\_all\_nge(\mathbf{a}, \mathbf{b}) \\ &\quad \text{if each NGE}(\mathbf{a}_{\mathtt{i}}, \ \mathbf{b}_{\mathtt{i}}) \ = \ 1, \ \text{where i ranges from 0 to 3} \\ &\quad \text{then } \mathbf{d} \ \leftarrow \ 1 \\ &\quad \text{else } \mathbf{d} \ \leftarrow \ 0 \end{split}
```

The predicate vec_all_nge returns 1 if every element of a is not greater than or equal to (NGE) the corresponding element of b. Otherwise, it returns 0. Not greater than or equal can mean either less than or that one of the elements is NaN.

If VSCR[NJ] = 1, every denormalized floating-point operand element is truncated to 0 before the comparison.

The valid argument types and the corresponding result type for $\mathbf{d} = \text{vec_all_nge}(\mathbf{a}, \mathbf{b})$ are shown in Figure 4-175.



d	а	b	Maps to
int	vector float	vector float	vcmpgefp. x,a,b

Figure 4-175. All Not Greater Than or Equal of Four Floating-Point Elements (32-Bit)

vec_all_ngt

vec_all_ngt

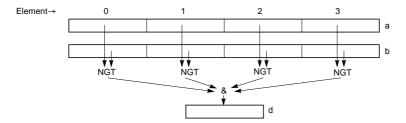
All Elements Not Greater Than

```
\label{eq:decomposition} \begin{split} \mathbf{d} &= vec\_all\_ngt(\mathbf{a}, \mathbf{b}) \\ &\quad \text{if each NGT}(\mathbf{a}_i, \ \mathbf{b}_i) = 1, \text{ where i ranges from 0 to 3} \\ &\quad \text{then } \mathbf{d} \leftarrow 1 \\ &\quad \text{else } \mathbf{d} \leftarrow 0 \end{split}
```

The predicate vec_all_ngt returns 1 if every element of a is not greater than (NGT) the corresponding element of b. Otherwise, it returns 0. Not greater than can either mean less than or equal to or that one of the elements is NaN.

If VSCR[NJ] = 1, every denormalized floating-point operand element is truncated to 0 before the comparison.

The valid argument types and the corresponding result type for $\mathbf{d} = \text{vec_all_ngt}(\mathbf{a}, \mathbf{b})$ is shown in Figure 4-176.



d	а	b	Maps to
int	vector float	vector float	vcmpgtfp. x,a,b

Figure 4-176. All Not Greater Than of Four Floating-Point Elements (32-Bit)

vec_all_nle

vec_all_nle

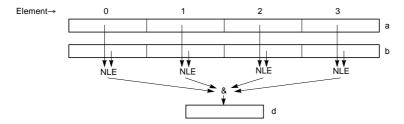
All Elements Not Less Than or Equal

```
\label{eq:decomposition} \begin{split} \mathbf{d} &= vec\_all\_nle(\mathbf{a}, \mathbf{b}) \\ &\quad \text{if each NLE}(\mathbf{a}_{\mathtt{i}}, \ \mathbf{b}_{\mathtt{i}}) \ = \ 1, \ \text{where i ranges from 0 to 3} \\ &\quad \text{then } \mathbf{d} \ \longleftarrow \ 1 \\ &\quad \text{else } \mathbf{d} \ \longleftarrow \ 0 \end{split}
```

The predicate vec_all_nle returns 1 if every element of a is not less than or equal to (NLE) the corresponding element of b. Otherwise, it returns 0. Not less than or equal to can either mean greater than or that one of the elements is NaN.

If VSCR[NJ] = 1, every denormalized floating-point operand element is truncated to 0 before the comparison.

The valid argument types and the corresponding result type for $\mathbf{d} = \text{vec_all_nle}(\mathbf{a}, \mathbf{b})$ are shown in Figure 4-177.



d	а	b	Maps to
int	vector float	vector float	vcmpgefp. x, b, a

Figure 4-177. All Not Less Than or Equal of Four Floating-Point Elements (32-Bit)

vec_all_nlt

vec_all_nlt

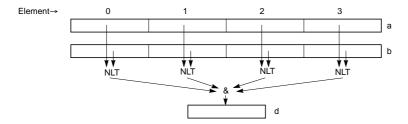
All Elements Not Less Than

```
\begin{split} \mathbf{d} &= vec\_all\_nlt(\mathbf{a}, \mathbf{b}) \\ &\quad \text{if each NLT}(\mathbf{a}_i, \ \mathbf{b}_i) \text{, where i ranges from 0 to 3} \\ &\quad \text{then } \mathbf{d} \leftarrow 1 \\ &\quad \text{else } \mathbf{d} \leftarrow 0 \end{split}
```

The predicate vec_all_nlt returns 1 if every element of a is not less than (NLT) the corresponding element of b. Otherwise, it returns 0. Not less than can either mean greater than or equal to or that one of the elements is NaN.

If VSCR[NJ] = 1, every denormalized floating-point operand element is truncated to 0 before the comparison.

The valid argument types and the corresponding result type for $\mathbf{d} = \text{vec_all_nlt}(\mathbf{a}, \mathbf{b})$ are shown in Figure 4-178.



d	а	b	Maps to
int	vector float	vector float	vcmpgtfp. x,b,a

Figure 4-178. All Not Less Than of Four Floating-Point Elements (32-Bit)

vec all numeric

vec_all_numeric

All Elements Numeric

```
\mathbf{d} = \text{vec\_all\_numeric}(\mathbf{a})

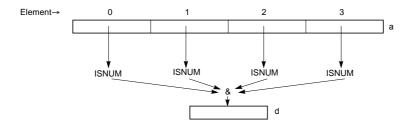
if each ISNUM(\mathbf{a}_{i}) = 1, where i ranges from 0 to 3 then \mathbf{d} \leftarrow 1

else \mathbf{d} \leftarrow 0
```

The predicate vec_all_numeric returns 1 if every element of a is numeric. Otherwise, it returns 0.

The operation is independent of VSCR[NJ].

The valid argument types and the corresponding result type for $\mathbf{d} = \text{vec_all_numeric}()$ are shown in Figure 4-179.



d	а	Maps to
int	vector float	vcmpeqfp. x,a,a

Figure 4-179. All Numeric of Four Floating-Point Elements (32-Bit)

vec_any_eq

vec_any_eq

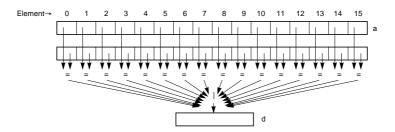
Any Element Equal

```
\begin{split} \mathbf{d} &= vec\_any\_eq(\mathbf{a}, \mathbf{b}) \\ &\quad n \leftarrow number \ of \ elements \\ &\quad \text{if any } \mathbf{a_i} =_{int} \mathbf{b_i} \text{, where i ranges from 0 to n-1} \\ &\quad \text{then } \mathbf{d} \leftarrow 1 \\ &\quad \text{else } \mathbf{d} \leftarrow 0 \end{split}
```

The predicate vec_any_eq returns 1 if any element of a is equal to the corresponding element of b. Otherwise, it returns 0.

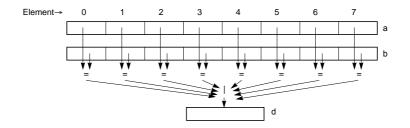
For vector float argument types, if VSCR[NJ] = 1, every denormalized floating-point operand element is truncated to 0 before the comparison.

The valid combinations of argument types and the corresponding result type for **d** = vec_any_eq(**a**,**b**) are shown in Figure 4-180, Figure 4-181, Figure 4-182, and Figure 4-183.



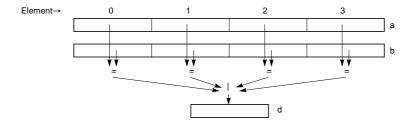
d	а	b	Maps to
	vector unsigned char	vector unsigned char	
	vector unsigned char	vector bool char	
	vector signed char	vector signed char	vcmpequb. x,a,b
int	vector signed char	vector bool char	
	vector bool char	vector unsigned char	
	vector bool char	vector signed char	
	vector bool char	vector bool char	

Figure 4-180. Any Equal of Sixteen Integer Elements (8-bits)



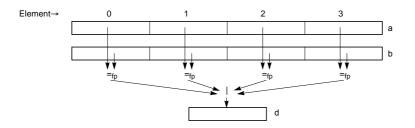
d	а	b	Maps to
	vector unsigned short	vector unsigned short	
	vector unsigned short	vector bool short	
	vector signed short	vector signed short	
int	vector signed short	vector bool short	vcmpequh. x,a,b
	vector bool short	vector unsigned short	veriipequii. x,a,b
	vector bool short	vector signed short	
	vector bool short	vector bool short	
	vector pixel	vector pixel	

Figure 4-181. Any Equal of Eight Integer Elements (16-Bit)



d	а	b	Maps to
	vector unsigned int	vector unsigned int	
	vector unsigned int	vector bool int	
:+	vector signed int	vector signed int	vcmpequw. x,a,b
int	vector signed int	vector bool int	
	vector bool int	vector unsigned int	
	vector bool int	vector signed int	
	vector bool int	vector bool int	

Figure 4-182. Any Equal of Four Integer Elements (32-Bit)



d	а	b	Maps to
int	vector float	vector float	vcmpeqfp. x,a,b

Figure 4-183. Any Equal of Four Floating-Point Elements (32-Bit)

vec_any_ge

vec_any_ge

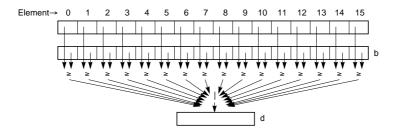
Any Element Greater Than or Equal

```
\begin{split} \mathbf{d} &= vec\_any\_ge(\mathbf{a}, \mathbf{b}) \\ &\quad n \leftarrow number \ \text{of elements} \\ &\quad \text{if any } \mathbf{a_i} \ \geq \ \mathbf{b_i} \text{, where i ranges from 0 to n-1} \\ &\quad \text{then } \mathbf{d} \leftarrow 1 \\ &\quad \text{else } \mathbf{d} \leftarrow 0 \end{split}
```

The predicate vec_any_ge returns 1 if any element of a is greater than or equal to the corresponding element of b. Otherwise, it returns 0.

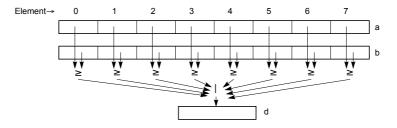
For vector float argument types, if VSCR[NJ] = 1, every denormalized floating-point operand element is truncated to 0 before the comparison.

The valid combinations of argument types and the corresponding result type for **d** = vec_any_ge(a,b) are shown in Figure 4-184, Figure 4-185, Figure 4-186, and Figure 4-187.



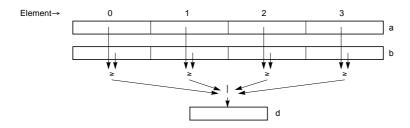
d	а	b	Maps to
	vector unsigned char	vector unsigned char	
	vector unsigned char	vector bool char	vcmpgtub. x,b,a
int	vector bool char	vector unsigned char	
""	vector signed char	vector signed char	
	vector signed char	vector bool char	vcmpgtsb. x,b,a
	vector bool char	vector signed char	

Figure 4-184. Any Greater Than or Equal of Sixteen Integer Elements (8-bits)



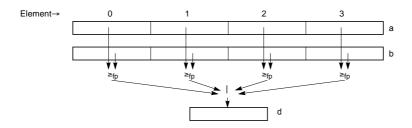
d	а	b	Maps to
	vector unsigned short	vector unsigned short	
	vector unsigned short	vector bool short	vcmpgtuh. x,b,a
int	vector bool short	vector unsigned short	
l III	vector signed short	vector signed short	
	vector signed short	vector bool short	vcmpgtsh. x,b,a
	vector bool short	vector signed short	

Figure 4-185. Any Greater Than or Equal of Eight Integer Elements (16-Bit)



d	а	b	Maps to
	vector unsigned int	vector unsigned int	
	vector unsigned int	vector bool int	vcmpgtuw. x,b,a
int	vector bool int	vector unsigned int	
l III	vector signed int	vector signed int	
	vector signed int	vector bool int	vcmpgtsw. x,b,a
	vector bool int	vector signed int	

Figure 4-186. Any Greater Than or Equal of Four Integer Elements (32-Bit)



d	а	b	Maps to
int	vector float	vector float	vcmpgefp. x,a,b

Figure 4-187. Any Greater Than or Equal of Four Floating-Point Elements (32-Bit)

vec_any_gt

vec_any_gt

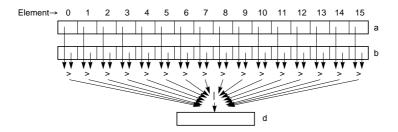
Any Element Greater Than

```
\begin{split} \mathbf{d} &= \text{vec\_any\_gt}(\mathbf{a}, \mathbf{b}) \\ &\quad \text{n} \leftarrow \text{number of elements} \\ &\quad \text{if any } \mathbf{a_i} > \mathbf{b_i} \text{, where i ranges from 0 to n-1} \\ &\quad \text{then } \mathbf{d} \leftarrow \mathbf{1} \\ &\quad \text{else } \mathbf{d} \leftarrow \mathbf{0} \end{split}
```

The predicate vec_any_gt returns 1 if any element of a is greater than the corresponding element of b. Otherwise, it returns 0.

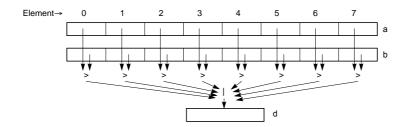
For vector float argument types, if VSCR[NJ] = 1, every denormalized floating-point operand element is truncated to 0 before the comparison.

The valid combinations of argument types and the corresponding result type for **d** = vec_any_gt(a,b) are shown in Figure 4-188, Figure 4-189, Figure 4-190, and Figure 4-191.



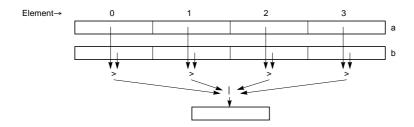
d	а	b	Maps to
int	vector unsigned char	vector unsigned char	
	vector unsigned char	vector bool char	vcmpgtub. x,a,b
	vector bool char	vector unsigned char	
	vector signed char	vector signed char	
	vector signed char	vector bool char	vcmpgtsb. x,a,b
	vector bool char	vector signed char	

Figure 4-188. Any Greater Than of Sixteen Integer Elements (8-bits)



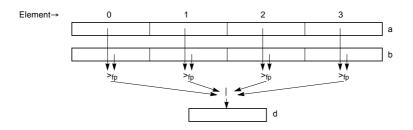
d	а	b	Maps to
int	vector unsigned short	vector unsigned short	
	vector unsigned short	vector bool short	vcmpgtuh. x,a,b
	vector bool short	vector unsigned short	
	vector signed short	vector signed short	
	vector signed short	vector bool short	vcmpgtsh. x,a,b
	vector bool short	vector signed short	

Figure 4-189. Any Greater Than of Eight Integer Elements (16-Bit)



d	а	b	Maps to
int	vector unsigned int	vector unsigned int	vcmpgtuw. x,a,b
	vector unsigned int	vector bool int	
	vector bool int	vector unsigned int	
	vector signed int	vector signed int	
	vector signed int	vector bool int	vcmpgtsw. x,a,b
	vector bool int	vector signed int	

Figure 4-190. Any Greater Than of Four Integer Elements (32-Bit)



ſ	d	а	b	Maps to
I	int	vector float	vector float	vcmpgtfp. x,a,b

Figure 4-191. Any Greater Than of Four Floating-Point Elements (32-Bit)

vec_any_le

vec_any_le

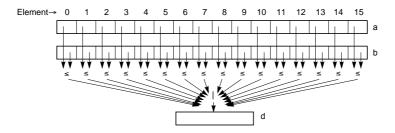
Any Element Less Than or Equal

```
\begin{split} \mathbf{d} &= vec\_any\_le(\mathbf{a}, \mathbf{b}) \\ &\quad n \leftarrow number \ of \ elements \\ &\quad \text{if any } \mathbf{a_i} \leq \mathbf{b_i} \text{, where i ranges from 0 to n-1} \\ &\quad \text{then } \mathbf{d} \leftarrow 1 \\ &\quad \text{else } \mathbf{d} \leftarrow 0 \end{split}
```

The predicate vec_any_le returns 1 if any element of a is less than or equal to the corresponding element of b. Otherwise, it returns 0.

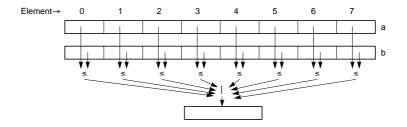
For vector float argument types, if VSCR[NJ] = 1, every denormalized floating-point operand element is truncated to 0 before the comparison.

The valid combinations of argument types and the corresponding result type for **d** = vec_any_le(a,b) are shown in Figure 4-192, Figure 4-193, Figure 4-194, and Figure 4-195.



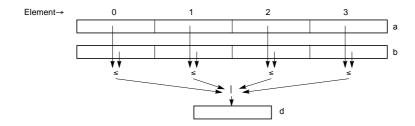
d	а	b	Maps to
int	vector unsigned char	vector unsigned char	
	vector unsigned char	vector bool char	vcmpgtub. x,a,b
	vector bool char	vector unsigned char	
	vector signed char	vector signed char	
	vector signed char	vector bool char	vcmpgtsb. x,a,b
	vector bool char	vector signed char	

Figure 4-192. Any Less Than or Equal of Sixteen Integer Elements (8-bits)



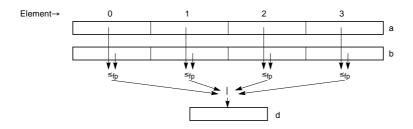
d	а	b	Maps to
int	vector unsigned short	vector unsigned short	
	vector unsigned short	vector bool short	vcmpgtuh. x,a,b
	vector bool short	vector unsigned short	
	vector signed short	vector signed short	
	vector signed short	vector bool short	vcmpgtsh. x,a,b
	vector bool short	vector signed short	

Figure 4-193. Any Less Than or Equal of Eight Integer Elements (16-Bit)



d	а	b	Maps to
int	vector unsigned int	vector unsigned int	
	vector unsigned int	vector bool int	vcmpgtuw. x,a,b
	vector bool int	vector unsigned int	
	vector signed int	vector signed int	
	vector signed int	vector bool int	vcmpgtsw. x,a,b
	vector bool int	vector signed int	

Figure 4-194. Any Less Than or Equal of Four Integer Elements (32-Bit)



d	а	b	Maps to
int	vector float	vector float	vcmpgefp. x,b,a

Figure 4-195. Any Less Than or Equal of Four Floating-Point Elements (32-Bit)

vec_any_It

vec_any_It

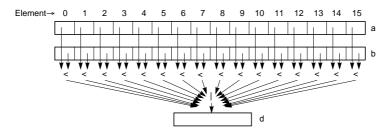
Any Element Less Than

```
\begin{split} \mathbf{d} &= vec\_any\_lt(\mathbf{a}, \mathbf{b}) \\ &\quad n \leftarrow number \ of \ elements \\ &\quad \text{if any } \mathbf{a_i} < \mathbf{b_i}, \ where \ i \ ranges \ from \ 0 \ to \ n-1 \\ &\quad then \ \mathbf{d} \ \leftarrow \ 1 \\ &\quad else \ \mathbf{d} \ \leftarrow \ 0 \end{split}
```

The predicate vec_any_1t returns 1 if any element of a is less than the corresponding element of b. Otherwise, it returns 0.

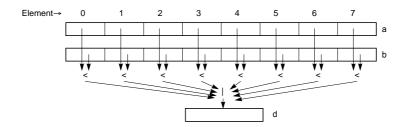
For vector float argument types, if VSCR[NJ] = 1, every denormalized floating-point operand element is truncated to 0 before the comparison.

The valid combinations of argument types and the corresponding result type for **d** = vec_any_lt(**a**,**b**) are shown in Figure 4-196, Figure 4-197, Figure 4-198, and Figure 4-199.



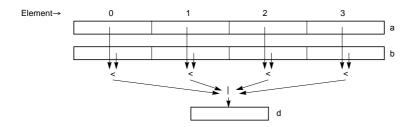
d	a	b	Maps to
	vector unsigned char	vector unsigned char	
int	vector unsigned char	vector bool char	vcmpgtub. x,b,a
	vector bool char	vector unsigned char	
	vector signed char	vector signed char	
	vector signed char	vector bool char	vcmpgtsb. x,b,a
	vector bool char	vector signed char	

Figure 4-196. Any Less Than of Sixteen Integer Elements (8-bits)



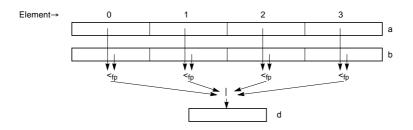
d	а	b	Maps to
	vector unsigned short	vector unsigned short	
	vector unsigned short	vector bool short	vcmpgtuh. x,b,a
int	vector bool short	vector unsigned short	
l III	vector signed short	vector signed short	
	vector signed short	vector bool short	vcmpgtsh. x,b,a
	vector bool short	vector signed short	

Figure 4-197. Any Less Than of Eight Integer Elements (16-Bit)



d	а	b	Maps to
	vector unsigned int	vector unsigned int	
	vector unsigned int	vector bool int	vcmpgtuw. x,b,a
int	vector bool int	vector unsigned int	
l III	vector signed int	vector signed int	
	vector signed int	vector bool int	vcmpgtsw. x,b,a
	vector bool int	vector signed int	-

Figure 4-198. Any Less Than of Four Integer Elements (32-Bit)



d	а	b	Maps to
int	vector float	vector float	vcmpgtfp. x,b,a

Figure 4-199. Any Less Than of Four Floating-Point Elements (32-Bit)

vec_any_nan

vec_any_nan

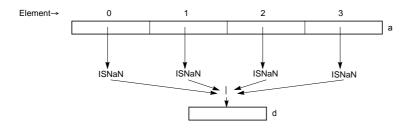
Any Element Not a Number

```
\mathbf{d} = \text{vec\_any\_nan}(\mathbf{a})
if any ISNaN(\mathbf{a}_i) = 1, where i ranges from 0 to 3 then \mathbf{d} \leftarrow 1 else \mathbf{d} \leftarrow 0
```

The predicate vec_any_nan returns 1 if any element of a is Not a Number (NaN). Otherwise, it returns 0.

The operation is independent of VSCR[NJ].

The valid argument type and corresponding result type for $\mathbf{d} = \text{vec_any_nan}(\mathbf{a})$ are shown in Figure 4-200.



d	а	Maps to
int	vector float	vcmpeqfp. x,a,a

Figure 4-200. Any NaN of Four Floating-Point Elements (32-Bit)

vec_any_ne

vec_any_ne

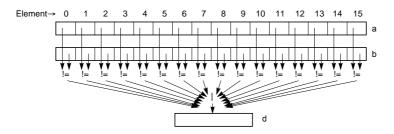
Any Element Not Equal

```
\begin{split} \mathbf{d} &= \text{vec\_any\_ne}(\mathbf{a}, \mathbf{b}) \\ &\quad \text{n} \leftarrow \text{number of elements} \\ &\quad \text{if any } \mathbf{a_i} \ != \mathbf{b_i}, \text{ where i ranges from 0 to n-1} \\ &\quad \text{then } \mathbf{d} \leftarrow \mathbf{1} \\ &\quad \text{else } \mathbf{d} \leftarrow \mathbf{0} \end{split}
```

The predicate vec_any_ne returns 1 if any element of a is not equal to (!=) the corresponding element of b. Otherwise, it returns 0.

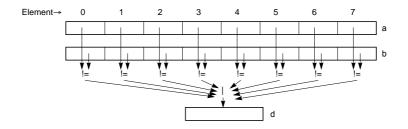
For vector float argument types, if VSCR[NJ] = 1, every denormalized floating-point operand element is truncated to 0 before the comparison.

The valid combinations of argument types and the corresponding result types for **d** = vec_any_ne(a,b) are shown in Figure 4-201, Figure 4-202, Figure 4-203, and Figure 4-204.



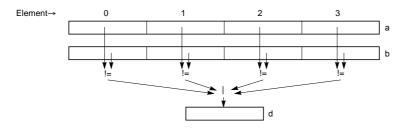
d	а	b	Maps to
	vector unsigned char	vector unsigned char	
	vector unsigned char	vector bool char	
	vector signed char	vector signed char	
int	vector signed char	vector bool char	vcmpequb. x,a,b
	vector bool char	vector unsigned char	
	vector bool char	vector signed char	
	vector bool char	vector bool char	

Figure 4-201. Any Not Equal of Sixteen Integer Elements (8-bits)



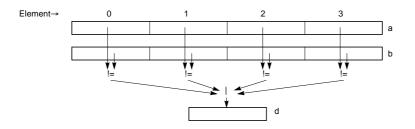
d	а	b	Maps to
	vector unsigned short	vector unsigned short	
	vector unsigned short	vector bool short	
int	vector signed short	vector signed short	vcmpequh. x,a,b
	vector signed short	vector bool short	
	vector bool short	vector unsigned short	
	vector bool short	vector signed short	
	vector bool short	vector bool short	
	vector pixel	vector pixel	

Figure 4-202. Any Not Equal of Eight Integer Elements (16-Bit)



d	а	b	Maps to
	vector unsigned int	vector unsigned int	
	vector unsigned int	vector bool int	vcmpequw. x,a,b
int	vector signed int	vector signed int	
	vector signed int	vector bool int	
	vector bool int	vector unsigned int	
	vector bool int	vector signed int	
	vector bool int	vector bool int	

Figure 4-203. Any Not Equal of Four Integer Elements (32-Bit)



d	а	b	Maps to
int	vector float	vector float	vcmpeqfp. x,a,b

Figure 4-204. Any Not Equal of Four Floating-Point Elements (32-Bit)

vec_any_nge

vec_any_nge

Any Element Not Greater Than or Equal

```
\mathbf{d} = \text{vec\_any\_nge}(\mathbf{a}, \mathbf{b})

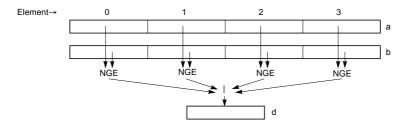
if any NGE(\mathbf{a_i}, \mathbf{b_i}) = 1, where i ranges from 0 to 3 then \mathbf{d} \leftarrow \mathbf{1}

else \mathbf{d} \leftarrow \mathbf{0}
```

The predicate vec_any_nge returns 1 if any element of a is not greater than or equal to (NGE) the corresponding element of b. Otherwise, it returns 0. Not greater than or equal can either mean less than or that one of the elements is NaN.

If VSCR[NJ] = 1, every denormalized floating-point operand element is truncated to 0 before the comparison.

The valid combination of argument types and the corresponding result type for $\mathbf{d} = \text{vec}$ any $\text{nge}(\mathbf{a}, \mathbf{b})$ are shown in Figure 4-205.



d	а	b	Maps to
int	vector float	vector float	vcmpgefp. x,a,b

Figure 4-205. Any Not Greater Than or Equal of Four Floating-Point Elements (32-Bit)

vec_any_ngt

vec_any_ngt

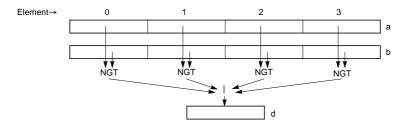
Any Element Not Greater Than

```
\label{eq:dec_any_ngt} \begin{split} \mathbf{d} &= vec\_any\_ngt(\mathbf{a}, \mathbf{b}) \\ &\quad \text{if any NGT}(\mathbf{a_i}, \ \mathbf{b_i}) \ = \ 1, \ \text{where i ranges from 0 to 3} \\ &\quad \text{then } \mathbf{d} \ \leftarrow \ 1 \\ &\quad \text{else } \mathbf{d} \ \leftarrow \ 0 \end{split}
```

The predicate vec_any_ngt returns 1 if any element of a is not greater than (NGT) the corresponding element of b. Otherwise, it returns 0. Not greater than can either mean less than or equal to or that one of the elements is NaN.

If VSCR[NJ] = 1, every denormalized floating-point operand element is truncated to 0 before the comparison.

The valid combination of argument types and the corresponding result type for **d** = vec any ngt(**a**,**b**) are shown in Figure 4-206.



d	а	b	Maps to
int	vector float	vector float	vcmpgtfp. x,a,b

Figure 4-206. Any Not Greater Than of Four Floating-Point Elements (32-Bit)

vec_any_nle

vec_any_nle

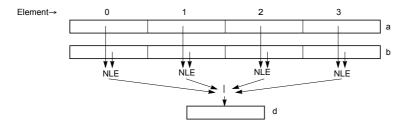
Any Element Not Less Than or Equal

```
\label{eq:decomp} \begin{split} \mathbf{d} &= vec\_any\_nle(\mathbf{a}, \mathbf{b}) \\ &\quad \text{if any NLE}(\mathbf{a}_{i}, \ \mathbf{b}_{i}) \ = \ 1, \ \text{where i ranges from 0 to 3} \\ &\quad \text{then } \mathbf{d} \ \leftarrow \ 1 \\ &\quad \text{else } \mathbf{d} \ \leftarrow \ 0 \end{split}
```

The predicate vec_any_nle returns 1 if any element of a is not less than or equal to (NLE) the corresponding element of b. Otherwise, it returns 0. Not less than or equal to can either mean greater than or that one of the elements is NaN.

If VSCR[NJ] = 1, every denormalized floating-point operand element is truncated to 0 before the comparison.

The valid combination of argument types and the corresponding result type for $\mathbf{d} = \text{vec}$ any $\text{nle}(\mathbf{a}, \mathbf{b})$ are shown in Figure 4-207.



d	а	b	Maps to
int	vector float	vector float	vcmpgefp. x,b,a

Figure 4-207. Any Not Less Than or Equal of Four Floating-Point Elements (32-Bit)

vec_any_nlt

vec_any_nlt

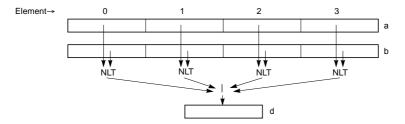
Any Element Not Less Than

```
\label{eq:dec_any_nlt} \begin{split} \mathbf{d} &= vec\_any\_nlt(\mathbf{a}, \mathbf{b}) \\ &\quad \text{if any NLT}(\mathbf{a_i}, \ \mathbf{b_i}) \ = \ 1, \ \text{where i ranges from 0 to 3} \\ &\quad \text{then } \mathbf{d} \ \leftarrow \ 1 \\ &\quad \text{else } \mathbf{d} \ \leftarrow \ 0 \end{split}
```

The predicate vec_any_nlt returns 1 if any element of a is not less than (NLT) the corresponding element of b. Otherwise, it returns 0. Not less than can either mean greater than or equal to or that one of the elements is NaN.

If VSCR[NJ] = 1, every denormalized floating-point operand element is truncated to 0 before the comparison.

The valid combination of argument types and the corresponding result type for **d** = vec any nlt(a,b) are shown in Figure 4-208.



d	а	b	Maps to
int	vector float	vector float	vcmpgtfp. x,b,a

Figure 4-208. Any Not Less Than of Four Floating-Point Elements (32-Bit)

vec_any_numeric

vec_any_numeric

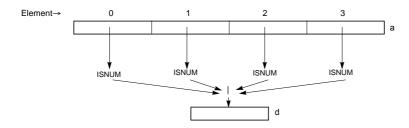
Any Element Numeric

```
d = vec_any_numeric(a)
    if any ISNUM(a<sub>i</sub>) = 1, where i ranges from 0 to 3
    then d ← 1
    else d ← 0
```

The predicate vec_any_numeric returns 1 if any element of a is numeric. Otherwise, it returns 0.

The operation is independent of VSCR[NJ].

The valid argument type and the corresponding result type for **d** = vec_any_numeric(**a**) are shown in Figure 4-209.



d	а	Maps to
int	vector float	vcmpeqfp. x,a,a

Figure 4-209. Any Numeric of Four Floating-Point Elements (32-Bit)

vec_any_out

vec_any_out

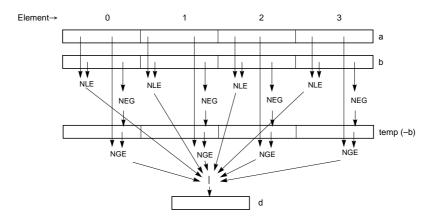
Any Element Out of Bounds

```
\label{eq:dec_any_out} \begin{split} \mathbf{d} &= vec\_any\_out(\mathbf{a}, \mathbf{b}) \\ & \text{ if any NLE}(\mathbf{a}_{i}, \ \mathbf{b}_{i}) \ = \ 1 \ \text{ or any NGE}(\mathbf{a}_{i}, \ -\mathbf{b}_{i}) \ = \ 1, \ \text{where i ranges from 0 to 3} \\ & \text{ then } \mathbf{d} \ \leftarrow \ 1 \\ & \text{ else } \mathbf{d} \ \leftarrow \ 0 \end{split}
```

The predicate vec_any_out returns 1 if any element of a is greater than the corresponding element of b (high bound) or is less than the negative (NEG) of the corresponding element of b (low bound). Otherwise, it returns 0.

If VSCR[NJ] = 1, every denormalized floating-point operand element is truncated to 0 before the comparison.

The valid combination of argument types and the corresponding result type for **d** = vec_any_out(**a**,**b**) are shown in Figure 4-210.



d	а	b	Maps to
int	vector float	vector float	vcmpbfp. x,a,b

Figure 4-210. Any Out of Bounds of Four Floating-Point Elements (32-Bit)

AltiVec Predicates

Appendix A AltiVec Instruction Set/Operation/Predicate CrossReference

This appendix cross-references the instruction set for the AltiVec[™] technology, the AltiVec vector operations, and the AltiVec predicates. Table A-1 lists the instructions and the alternate vector operation form cross-referenced to the vector operations and predicates.

Table A-1. Instructions to Operations/Predicates Cross-Reference

AltiVec Instruction	Specific Operation	Generic Operation/Predicate
dss	vec_dss vec_dss	
dssall	vec_dssall vec_dssall	
dst	vec_dst	vec_dst
dstst	vec_dstst	vec_dstst
dststt	vec_dststt	vec_dststt
dstt	vec_dstt	vec_dstt
lvebx	vec_lvebx	vec_lde
lvehx	vec_lvehx	vec_lde
Ivewx	vec_lvewx	vec_lde
lvsl	vec_lvsl	vec_lvsl
lvsr	vec_lvsr	vec_lvsr
lvx	vec_lvx	vec_ld
lvxl	vec_lvxl	vec_lvxl
mfvscr	vec_mfvscr	vec_mfvscr
mtvscr	vec_mtvscr	vec_mtvscr
stvebx	vec_stvebx	vec_ste
stvehx	vec_stvehx	vec_ste
stvewx	vec_stvewx	vec_ste

Table A-1. Instructions to Operations/Predicates Cross-Reference (Continued)

AltiVec Instruction	Specific Operation	Generic Operation/Predicate
stvx	vec_stvx	vec_st
stvxl	vec_stvxl	vec_stl
vaddcuw	vec_vaddcuw	vec_addc
vaddfp	vec_vaddfp	vec_add
vaddsbs	vec_vaddsbs	vec_adds
vaddshs	vec_vaddshs	vec_adds
vaddsws	vec_vaddsws	vec_adds
vaddubm	vec_vaddubm	vec_add
vaddubs	vec_vaddubs	vec_adds
vadduhm	vec_vadduhm	vec_add
vadduhs	vec_vadduhs	vec_adds
vadduwm	vec_vadduwm	vec_add
vadduws	vec_vadduws	vec_adds
vand	vec_vand	vec_and
vandc	vec_vandc	vec_andc
vavgsb	vec_vavgsb	vec_avg
vavgsh	vec_vavgsh	vec_avg
vavgsw	vec_vavgsw	vec_avg
vavgub	vec_vavgub	vec_avg
vavguh	vec_vavguh	vec_avg
vavguw	vec_vavguw	vec_avg
vcfsx	vec_vcfsx	vec_ctf
vcfux	vec_vcfux	vec_ctf
vcmpbfpx	vec_vcmpbfpx	vec_cmpb
vcmpbfp.	_	vec_all_in, vec_any_out
vcmpeqfx	vec_vcmpeqfx	vec_cmpeq
vcmpeqfp.	_	vec_all_eq, vec_all_nan, vec_all_ne, vec_all_numeric, vec_any_eq, vec_any_nan, vec_any_ne, vec_any_numeric
vcmpequbx	vec_vcmpequbx	vec_cmpeq
vcmpequb.	_	vec_all_eq, vec_all_ne, vec_any_eq, vec_any_ne
vcmpequhx	vec_vcmpequhx	vec_cmpeq

Table A-1. Instructions to Operations/Predicates Cross-Reference (Continued)

AltiVec Instruction	Specific Operation	Generic Operation/Predicate
vcmpequh.	_	vec_all_eq, vec_all_ne, vec_any_eq, vec_any_ne
vcmpequwx	vec_vcmpequwx	vec_cmpeq
vcmpequw.	_	vec_all_eq, vec_all_ne, vec_any_eq, vec_any_ne
vcmpgefpx	vec_vcmpgefpx	vec_cmpge, vec_cmple
vcmpgefp.	-	vec_all_ge, vec_all_le, vec_all_nge, vec_all_nle, vec_any_ge, vec_any_le, vec_any_nge, vec_any_nle
vcmpgtfpx	vec_vcmpgtfpx	vec_cmpgt, vec_cmplt
vcmpgtfp.	-	vec_all_gt, vec_all_lt, vec_all_ngt, vec_all_nlt, vec_any_gt, vec_any_lt, vec_any_ngt, vec_any_nlt
vcmpgtsbx	vec_vcmpgtsbx	vec_cmpgt, vec_cmplt
vcmpgtsb.	_	vec_all_ge, vec_all_gt, vec_all_le, vec_all_lt, vec_any_ge, vec_any_gt, vec_any_le, vec_any_lt
vcmpgtshx	vec_vcmpgtshx	vec_cmpgt, vec_cmplt
vcmpgtsh.	-	vec_all_ge, vec_all_gt, vec_all_le, vec_all_lt, vec_any_ge, vec_any_gt, vec_any_le, vec_any_lt
vcmpgtswx	vec_vcmpgtswx	vec_cmpgt, vec_cmplt
vcmpgtsw.	_	vec_all_ge, vec_all_gt, vec_all_le, vec_all_lt, vec_any_ge, vec_any_gt, vec_any_le, vec_any_lt
vcmpgtubx	vec_vcmpgtubx	vec_cmpgt, vec_cmplt
vcmpgtub.	_	vec_all_ge, vec_all_gt, vec_all_le, vec_all_lt, vec_any_ge, vec_any_gt, vec_any_le, vec_any_lt
vcmpgtuhx	vec_vcmpgtuhx	vec_cmpgt, vec_cmplt
vcmpgtuh.	_	vec_all_ge, vec_all_gt, vec_all_le, vec_all_lt, vec_any_ge, vec_any_gt, vec_any_le, vec_any_lt
vcmpgtuwx	vec_vcmpgtuwx	vec_cmpgt, vec_cmplt
vcmpgtuw.	-	vec_all_ge, vec_all_gt, vec_all_le, vec_all_lt, vec_any_ge, vec_any_gt, vec_any_le, vec_any_lt
vctsxs	vec_vctsxs	vec_cts
vctuxs	vec_vctuxs	vec_ctu
vexptefp	vec_vexptefp	vec_expte

Table A-1. Instructions to Operations/Predicates Cross-Reference (Continued)

AltiVec Instruction	Specific Operation	Generic Operation/Predicate
vlogefp	vec_vlogefp	vec_loge
vmaddfp	vec_vmaddfp vec_madd	
vmaxfp	vec_vmaxfp	vec_max
vmaxsb	vec_vmaxsb	vec_max
vmaxsh	vec_vmaxsh	vec_max
vmaxsw	vec_vmaxsw	vec_max
vmaxub	vec_vmaxub	vec_max
vmaxuh	vec_vmaxuh	vec_max
vmaxuw	vec_vmaxuw	vec_max
vmhaddshs	vec_vmhaddshs	vec_madds
vmhraddshs	vec_vmhraddshs	vec_mradds
vminfp	vec_vminfp	vec_min
vminsb	vec_vminsb	vec_min
vminsh	vec_vminsh	vec_min
vminsw	vec_vminsw	vec_min
vminub	vec_vminub	vec_min
vminuh	vec_vminuh	vec_min
vminuw	vec_vminuw	vec_min
vmladduhm	vec_vmladduhm	vec_mladd
vmrghb	vec_vmrghb	vec_mergeh
vmrghh	vec_vmrghh	vec_mergeh
vmrghw	vec_vmrghw	vec_mergeh
vmrglb	vec_vmrglb	vec_mergel
vmrglh	vec_vmrglh	vec_mergel
vmrglw	vec_vmrglw	vec_mergel
vmsummbm	vec_vmsummbm	vec_msum
vmsumshm	vec_vmsumshm	vec_msum
vmsumshs	vec_vmsumshs	vec_msums
vmsumubm	vec_vmsumubm	vec_msum
vmsumuhm	vec_vmsumuhm	vec_msum
vmsumuhs	nsumuhs vec_vmsumuhs vec_msums	
vmulesb vec_vmulesb vec_mule		vec_mule

Table A-1. Instructions to Operations/Predicates Cross-Reference (Continued)

AltiVec Instruction	Specific Operation	Generic Operation/Predicate
vmulesh	vec_vmulesh	vec_mule
vmuleub	vec_vmuleub	vec_mule
vmuleuh	vec_vmuleuh	vec_mule
vmulosb	vec_vmulosb	vec_mulo
vmulosh	vec_vmulosh	vec_mulo
vmuloub	vec_vmuloub	vec_mulo
vmulouh	vec_vmulouh	vec_mulo
vnmsubfp	vec_vnmsubfp	vec_nmsub
vnor	vec_vnor	vec_nor
vor	vec_vor	vec_or
vperm	vec_vperm	vec_perm
vpkpx	vec_vpkpx	vec_packpx
vpkshss	vpkshss	vec_packs
vpkshus	vec_vpkshus	vec_packsu
vpkswss	vec_vpkswss	vec_packs
vpkswus	vec_vpkswus	vec_packsu
vpkuhum	vec_vpkuhum	vec_pack
vpkuhus	vec_vpkuhus	vec_packs, vec_packsu
vpkuwum	vec_vpkuwum	vec_pack
vpkuwus	vec_vpkuwus	vec_packs, vec_packsu
vrefp	vec_vrefp	vec_re
vrfim	vec_vrfim	vec_floor
vrfin	vec_vrfin	vec_round
vrfip	vec_vrfip	vec_ceil
vrfiz	vec_vrfiz	vec_trunc
vrlb	vec_vrlb	vec_rl
vrlh	vec_vrlh	vec_rl
vrlw	vec_vrlw	vec_rl
vrsqrtefp	vec_vrsqrtefp	vec_rsqrte
vsel	vec_vsel	vec_sel
vsl	vec_vsl	vec_sll
vslb	vec_vslb	vec_sl

Table A-1. Instructions to Operations/Predicates Cross-Reference (Continued)

AltiVec Instruction	Specific Operation	Generic Operation/Predicate
vsldoi	vec_vsldoi	vec_sld
vslh	vec_vslh	vec_sl
vslo	vec_vslo	vec_slo
vslw	vec_vslw	vec_sl
vspltb	vec_vspltb	vec_splat
vsplth	vec_vsplth	vec_splat
vspltisb	vec_vspltisb	vec_splat_s8, vec_splat_u8
vspltish	vec_vspltish	vec_splat_s16, vec_splat_u16
vspltisw	vec_vspltisw	vec_splat_s32, vec_splat_u32
vspltw	vec_vspltw	vec_splat
vsr	vec_vsr	vec_srl
vsrab	vec_vsrab	vec_sra
vsrah	vec_vsrah	vec_sra
vsraw	vec_vsraw	vec_sra
vsrb	vec_vsrb	vec_sr
vsrh	vec_vsrh	vec_sr
vsro	vec_vsro	vec_sro
vsrw	vec_vsrw	vec_sr
vsubcuw	vec_vsubcuw	vec_subc
vsubfp	vec_vsubfp	vec_sub
vsubsbs	vec_vsubsbs	vec_subs
vsubshs	vec_vsubshs	vec_subs
vsubsws	vec_vsubsws	vec_subs
vsububm	vec_vsububm	vec_sub
vsububs	vec_vsububs	vec_subs
vsubuhm	vec_vsubuhm	vec_sub
vsubuhs	vec_vsubuhs	vec_subs
vsubuwm	vec_vsubuwm	vec_sub
vsubuws	vec_vsubuws	vec_subs
vsumsws	vec_vsumsws	vec_sums
vsum2sws	vec_vsum2sws	vec_sum2s
vsum4sbs	vec_vsum4sbs	vec_sum4s

Table A-1. Instructions to Operations/Predicates Cross-Reference (Continued)

AltiVec Instruction	Specific Operation	Generic Operation/Predicate
vsum4shs	vec_vsum4shs	vec_sum4s
vsum4ubs	vec_vsum4ubs vec_sum4s	
vupkhpx	vec_vupkhpx	vec_unpackh
vupkhsb	vec_vupkhsb	vec_unpackh
vupkhsh	vec_vupkhsh	vec_unpackh
vupklpx	vec_vupklpx	vec_unpackl
vupklsb	vec_vupklsb	vec_unpackl
vupklsh	vec_vupklsh	vec_unpackl
vxor	vec_vxor vec_xor	

Table A-2 lists the vector operations cross-referenced to the AltiVec instructions.

Table A-2. Operations to Instructions Cross-Reference

Specific Operation	AltiVec Instruction(s)
vec_abs	vspltisb, vsububm, vmaxsb
	vspltisb, vsubuhm, vmaxsh
	vspltisb, vsubuwm, vmaxsw
	vspltisw, vslw, vandc
vec_abss	vspltisb, vsubsbs, vmaxsb
	vspltisb, vsubshs, vmaxsh
	vspltisb, vsubsws, vmaxsw
vec_add	vaddfp
	vaddubm
	vadduhm
	vadduwm
vec_addc	vaddcuw
vec_adds	vaddsbs
	vaddshs
	vaddsws
	vaddubs
	vadduhs
	vadduws
vec_and	vand

Table A-2. Operations to Instructions Cross-Reference (Continued)

Specific Operation	AltiVec Instruction(s)
vec_andc	vandc
vec_avg	vavgsb
	vavgsh
	vavgsw
	vavgub
	vavguh
	vavguw
vec_ceil	vrfip
vec_cmpb	vcmpbfpx
vec_cmpeq	vcmpeqfx
	vcmpequbx
	vcmpequhx
	vcmpequwx
vec_cmpge	vcmpgefpx
vec_cmpgt	vcmpgtfpx
	vcmpgtsbx
	vcmpgtshx
	vcmpgtswx
	vcmpgtubx
	vcmpgtuhx
	vcmpgtuwx
vec_cmple	vcmpgefpx
vec_cmplt	vcmpgtfpx
	vcmpgtsbx
	vcmpgtshx
	vcmpgtswx
	vcmpgtubx
	vcmpgtuhx
	vcmpgtuwx
vec_ctf	vcfsx
	vcfux
vec_cts	vctsxs

Table A-2. Operations to Instructions Cross-Reference (Continued)

Specific Operation	AltiVec Instruction(s)
vec_ctu	vctuxs
vec_dss	dss
vec_dssall	dssall
vec_dst	dst
vec_dstst	dstst
vec_dststt	dststt
vec_dstt	dstt
vec_expte	vexptefp
vec_floor	vrfim
vec_ld	lvx
vec_lde	lvebx
	lvehx
	lvewx
vec_ldl	lvxl
vec_loge	vlogefp
vec_lvsl	Ivsl
vec_lvsr	lvsr
vec_madd	vmaddfp
vec_madds	vmhaddshs
vec_max	vmaxfp
	vmaxsb
	vmaxsh
	vmaxsw
	vmaxub
	vmaxuh
	vmaxuw
vec_mergeh	vmrghw
	vmrghb
	vmrghh
vec_mergel	vmrglw
	vmrglb
	vmrglh

Table A-2. Operations to Instructions Cross-Reference (Continued)

Specific Operation	AltiVec Instruction(s)
vec_mfvscr	mfvscr
vec_min	vminfp
	vminsb
	vminsh
	vminsw
	vminub
	vminuh
	vminuw
vec_mladd	vmladduhm
vec_mradds	vmhraddshs
vec_msum	vmsummbm
	vmsumshm
	vmsumubm
	vmsumuhm
vec_msums	vmsumshs
vec_msums	vmsumuhs
vec_mtvscr	mtvscr
vec_mule	vmulesb
	vmulesh
	vmuleub
	vmuleuh
vec_mulo	vmulosb
	vmulosh
	vmuloub
	vmulouh
vec_nmsub	vnmsubfp
vec_nor	vnor
vec_or	vor
vec_pack	vpkuhum
	vpkuwum
vec_packpx	vpkpx

Table A-2. Operations to Instructions Cross-Reference (Continued)

Specific Operation	AltiVec Instruction(s)
vec_packs	vpkshss
	vpkswss
	vpkuhus
	vpkuwus
vec_packsu	vpkuhus
	vpkuwus
	vpkshus
	vpkswus
vec_perm	vperm
vec_re	vrefp
vec_rl	vrlb
	vrlh
	vrlw
vec_round	vrfin
vec_rsqrte	vrsqrtefp
vec_sel	vsel
vec_sl	vslb
	vslh
	vslw
vec_sld	vsldoi
vec_sll	vsl
vec_slo	vslo
vec_splat	vspltb
	vsplth
	vspltw
vec_splat_s16	vspltish
vec_splat_s32	vspltisw
vec_splat_s8	vspltisb
vec_splat_u16	vspltish
vec_splat_u32	vspltisw
vec_splat_u8	vspltisb

Table A-2. Operations to Instructions Cross-Reference (Continued)

Specific Operation	AltiVec Instruction(s)
vec_sr	vsrb
	vsrh
	vsrw
vec_sra	vsrab
	vsrah
	vsraw
vec_srl	vsr
vec_sro	vsro
vec_st	stvx
vec_ste	stvebx
	stvehx
	stvewx
vec_stl	stvxl
vec_sub	vsubfp
	vsububm
	vsubuhm
	vsubuwm
vec_subc	vsubcuw
vec_subs	vsubsbs
	vsubshs
	vsubsws
	vsububs
	vsubuhs
	vsubuws
vec_sum2s	vsum2sws
vec_sum4s	vsum4sbs
	vsum4shs
	vsum4ubs
vec_sums	vsumsws
vec_trunc	vrfiz

Table A-2. Operations to Instructions Cross-Reference (Continued)

Specific Operation	AltiVec Instruction(s)
vec_unpackh	vupkhpx
	vupkhsb
	vupkhsh
vec_unpackl	vupklpx
	vupklsb
	vupklsh
vec_xor	vxor

Table A-3 lists the predicates cross-referenced to the AltiVec instructions.

Table A-3. Predicate to Instruction Cross-Reference

Predicate	AltiVec Instruction
vec_all_eq	vcmpeqfp.
	vcmpequb.
	vcmpequh.
	vcmpequw.
vec_all_ge	vcmpgtsb.
	vcmpgtsh.
	vcmpgtsw.
	vcmpgtub.
	vcmpgtuh.
	vcmpgtuw.
	vcmpgefp.
vec_all_gt	vcmpgtsb.
	vcmpgtsh.
	vcmpgtsw.
	vcmpgtub.
	vcmpgtuh.
	vcmpgtuw.
	vcmpgtfp.
vec_all_in	vcmpbfp.
vec_all_le	vcmpgtsb.
	vcmpgtsh.
	vcmpgtsw.
	vcmpgtub.
	vcmpgtuh.
	vcmpgtuw.
	vcmpgefp.

Table A-3. Predicate to Instruction Cross-Reference (Continued)

Predicate	AltiVec Instruction
vec_all_lt	vcmpgtsb.
	vcmpgtsh.
	vcmpgtsw.
	vcmpgtub.
	vcmpgtuh.
	vcmpgtuw.
	vcmpgtfp.
vec_all_nan	vcmpeqfp.
vec_all_ne	vcmpeqfp.
	vcmpequb.
	vcmpequh.
	vcmpequw.
vec_all_nge	vcmpgefp.
vec_all_ngt	vcmpgtfp.
vec_all_nle	vcmpgefp.
vec_all_nlt	vcmpgtfp.
vec_all_numeric	vcmpeqfp.
vec_any_eq	vcmpeqfp.
	vcmpequb.
	vcmpequh.
	vcmpequw.
vec_any_ge	vcmpgtsb.
	vcmpgtsh.
	vcmpgtsw.
	vcmpgtub.
	vcmpgtuh.
	vcmpgtuw.
	vcmpgefp.

Table A-3. Predicate to Instruction Cross-Reference (Continued)

Predicate	AltiVec Instruction
vec_any_gt	vcmpgtsb.
	vcmpgtsh.
	vcmpgtsw.
	vcmpgtub.
	vcmpgtuh.
	vcmpgtuw.
	vcmpgtfp.
vec_any_le	vcmpgtsb.
	vcmpgtsh.
	vcmpgtsw.
	vcmpgtub.
	vcmpgtuh.
	vcmpgtuw.
	vcmpgefp.
vec_any_lt	vcmpgtsb.
	vcmpgtsh.
	vcmpgtsw.
	vcmpgtub.
	vcmpgtuh.
	vcmpgtuw.
	vcmpgtfp.
vec_any_nan	vcmpeqfp.
vec_any_ne	vcmpeqfp.
	vcmpequb.
	vcmpequh.
	vcmpequw.
vec_any_nge	vcmpgefp.
vec_any_ngt	vcmpgtfp.
vec_any_nle	vcmpgefp.
vec_any_nlt	vcmpgtfp.
vec_any_numeric	vcmpeqfp.
vec_any_out	vcmpbfp.

Glossary of Terms and Abbreviations

The glossary contains an alphabetical list of terms, phrases, and abbreviations used in this book. Some of the terms and definitions included in the glossary are reprinted from *IEEE Std. 754-1985*, *IEEE Standard for Binary Floating-Point Arithmetic*, copyright ©1985 by the Institute of Electrical and Electronics Engineers, Inc. with the permission of the IEEE.

Note that some terms are defined in the context of how they are used in this book.

- A Architecture. A detailed specification of requirements for a processor or computer system. It does not specify details of how the processor or computer system must be implemented; instead it provides a template for a family of compatible *implementations*.
- **B Biased exponent.** An *exponent* whose range of values is shifted by a constant (bias). Typically a bias is provided to allow a range of positive values to express a range that includes both positive and negative values.
 - **Big-endian**. A byte-ordering method in memory where the address n of a word corresponds to the *most-significant byte*. In an addressed memory word, the bytes are ordered (left to right) 0, 1, 2, 3, with 0 being the most-significant byte. *See* Little-endian.
- Cache. High-speed memory component containing recently-accessed data and/or instructions (subset of main memory).
 - **Cast**. A cast expression consists of a left parenthesis, a type name, a right parenthesis, and an operand expression. The cast causes the operand value to be converted to the type name within the parentheses.
- **D Denormalized number**. A nonzero floating-point number whose *exponent* has a reserved value, usually the format's minimum, and whose explicit or implicit leading significand bit is zero.

- Effective address (EA). The 32- or 64-bit address specified for a load, store, or an instruction fetch. This address is then submitted to the MMU for translation to either a *physical memory* address or an I/O address.
 - **Exponent**. In the binary representation of a floating-point number, the exponent is the component that normally signifies the integer power to which the value two is raised in determining the value of the represented number. *See also* Biased exponent.
- Floating-point register (FPR). Any of the 32 registers in the floating-point register file. These registers provide the source operands and destination results for floating-point instructions. Load instructions move data from memory to FPRs and store instructions move data from FPRs to memory. The FPRs are 64 bits wide and store floating-point values in double-precision format.
 - **Fraction**. In the binary representation of a floating-point number, the field of the *significand* that lies to the right of its implied binary point.
- General-purpose register (GPR). Any of the 32 registers in the general-purpose register file. These registers provide the source operands and destination results for all integer data manipulation instructions. Integer load instructions move data from memory to GPRs and store instructions move data from GPRs to memory.
- I IEEE 754. A standard written by the Institute of Electrical and Electronics Engineers that defines operations and representations of binary floating-point arithmetic.
 - **Inexact**. Loss of accuracy in an arithmetic operation when the rounded result differs from the infinitely precise value with unbounded range.
- L Least-significant bit (lsb). The bit of least value in an address, register, data element, or instruction encoding.
 - **Little-endian**. A byte-ordering method in memory where the address *n* of a word corresponds to the *least-significant byte*. In an addressed memory word, the bytes are ordered (left to right) 3, 2, 1, 0, with 3 being the *most-significant byte*. *See* Big-endian.
- Mnemonic. The abbreviated name of an instruction used for coding.

- **Modulo**. A value *v* which lies outside the range of numbers representable by an n-bit wide destination type is replaced by the low-order n bits of the two's complement representation of *v*.
- **Most-significant bit (msb)**. The highest-order bit in an address, registers, data element, or instruction encoding.
- NaN. An abbreviation for 'Not a Number'; a symbolic entity encoded in floating-point format. There are two types of NaNs—signaling NaNs (SNaNs) and quiet NaNs (QNaNs).
 - **Normalization**. A process by which a floating-point value is manipulated such that it can be represented in the format for the appropriate precision (single- or double-precision). For a floating-point value to be representable in the single- or double-precision format, the leading implied bit must be a 1.
- Overflow. An error condition that occurs during arithmetic operations when the result cannot be stored accurately in the destination register(s). For example, if two 32-bit numbers are multiplied, the result may not be representable in 32 bits.
- **Q Quad word.** A group of 16 contiguous locations starting at an address divisible by 16.
 - **Quiet NaN**. A type of *NaN* that can propagate through most arithmetic operations without signaling exceptions. A quiet NaN is used to represent the results of certain invalid operations, such as invalid arithmetic operations on infinities or on NaNs, when invalid. *See* Signaling NaN.
- **R** Record bit. Bit 31 (or the Rc bit) in the instruction encoding. When it is set, updates the condition register (CR) to reflect the result of the operation. Its presence is denoted by a "." following the mnemonic.
 - **Reserved field.** In a register, a reserved field is one that is not assigned a function. A reserved field may be a single bit. The handling of reserved bits is *implementation-dependent*. Software is permitted to write any value to such a bit. A subsequent reading of the bit returns 0 if the value last written to the bit was 0 and returns an undefined value (0 or 1) otherwise.

- **RISC** (**reduced instruction set computing**). An *architecture* characterized by fixed-length instructions with nonoverlapping functionality and by a separate set of load and store instructions that perform memory accesses.
- **S**Saturate. A value *v* which lies outside the range of numbers representable by a destination type is replaced by the representable number closest to *v*.
 - **Signaling NaN**. A type of *NaN* that generates an invalid operation program exception when it is specified as arithmetic operands. *See* Quiet NaN.
 - **Significand**. The component of a binary floating-point number that consists of an explicit or implicit leading bit to the left of its implied binary point and a fraction field to the right.
 - **Splat.** A splat instruction will take one element and replicate (splat) that value into a vector register.
 - **Sticky bit**. A bit that when *set* must be cleared explicitly.
 - **Supervisor mode**. The privileged operation state of a processor. In supervisor mode, software, typically the operating system, can access all control registers and can access the supervisor memory space, among other privileged operations.
- **Tiny.** A floating-point value that is too small to be represented for a particular precision format, including *denormalized* numbers; they do not include ±0.
- Underflow. An error condition that occurs during arithmetic operations when the result cannot be represented accurately in the destination register. For example, underflow can happen if two floating-point fractions are multiplied and the result requires a smaller *exponent* and/or mantissa than the single-precision format can provide. In other words, the result is too small to be represented accurately.
 - **User mode**. The unprivileged operating state of a processor used typically by application software. In user mode, software can only access certain control registers and can access only user memory space. No privileged operations can be performed. Also referred to as problem state.

- Vector Literal. A vector literal is a constant expression with a value that is taken as a vector type. See Section 2.5.1, "Vector Literals" for details.
 - **Vector Register (VR)**. Any of the 32 registers in the vector register file. Each vector register is 128 bits wide. These registers can provide the source operands and destination results for AltiVec instructions.
- **W** Word. A 32-bit data element.

Symbols	D
#pragma altivec_codegen 2-10	data stream 4-36, 4-37, 4-38, 4-40, 4-42, 4-44
#pragma altivec_model 2-10	DataStreamPrefetchControl 4-36, 4-37, 4-38, 4-40, 4-
#pragma altivec_vrsave 2-10	42. 4-44
_pixel 2-2, 2-3	debugging information 3-11
va_arg 3-9	DWARF 3-12
vector 2-2, 2-3	
	E
A	EABI 3-1, 3-2, 3-3, 3-9
ABI 1-1, 1-2, 3-1	Effective Address 4-48, 4-50, 4-51, 4-54, 4-55, 4-112,
ABS 4-4, 4-8, 4-10	4-114, 4-116
AIX ABI 3-1, 3-2, 3-10	. 11., . 110
stack frame 3-5	F
aligning data from an unaligned address 4-54, 4-55	
alignment	Floor 4-5, 4-47
aggregates and unions containing vector types 2-3	FP2 ^x Est 4-5, 4-46 FPLog ₂ Est 4-5, 4-53
non-vector types 2-3	FPRecipEst 4-5, 4-85
vector types 2-3	fprintf 3-12
AltiVec registers 3-1	fscanf 3-12
Apple Macintosh ABI 3-1, 3-2, 3-10 stack frame 3-5	
Stack frame 5-5	G
n	-
В	generic AltiVec operation 2-8
bool 2-2, 2-3	
BorrowOut 4-4, 4-121	Н
BoundAlign 4-4, 4-48, 4-50, 4-51, 4-112, 4-114,	high-level language interface 1-1, 2-1
4-116	high-order byte numbering 4-3
byte ordering 4-3	
•	1
С	ISNaN 4-5, 4-150, 4-174
cache touches	ISNUM 4-5, 4-158, 4-182
all 4-37	
loads 4-38	L
stores 4-40 tag a 4-36	longjmp 3-11
transient loads 4-44	
transient stores 4-42	M
calloc 3-10	
CarryOut 4-4, 4-15	malloc 3-10
casts 2-5	MAX 4-5, 4-58 MEM 4 5, 4.48, 4.50, 4.51, 4.112, 4.114, 4.116
Ceil 4-4, 4-23	MEM 4-5, 4-48, 4-50, 4-51, 4-112, 4-114, 4-116 MIN 4-5, 4-66
condition register CR6 2-9	mod 4-50
cross-reference	100 1 20
AltiVec Instructions to Operations/Predicates A-1	N
AltiVec Operations to Instructions A-7	
AltiVec Predicates to Instructions A-14	NaN 4-5, 4-24, 4-58, 4-66, 4-85, 4-150, 4-154, 4-155,

4-156, 4-157, 4-174, 4-178, 4-179, 4-180, 4-181 NEG 4-5, 4-183 NGE 4-5, 4-154, 4-178, 4-183 NGT 4-5, 4-155, 4-179 NJ bit 4-2, 4-8, 4-12, 4-23, 4-24, 4-25, 4-27, 4-28, 4-30, 4-31, 4-33, 4-34, 4-35, 4-46, 4-47, 4-53, 4-56, 4-58, 4-66, 4-77, 4-85, 4-88, 4-89, 4-118, 4-127, 4-134, 4-137, 4-140, 4-143, 4-144, 4-147, 4-150, 4-151, 4-154, 4-155, 4-156, 4-157, 4-158, 4-159, 4-162, 4-165, 4-168, 4-171, 4-174, 4-175, 4-178, 4-179, 4-180, 4-181, 4-182, 4-183 NLE 4-5, 4-156, 4-180, 4-183 NLT 4-5, 4-157, 4-181 non-Java mode. See NJ bit notation and conventions 4-4	saturation. See SAT bit save and restore functions 3-7 scanf 3-12 setjmp 3-11 ShiftLeft 4-5, 4-91, 4-94 ShiftRight 4-5, 4-105, 4-109 ShiftRight 4-5, 4-107, 3-100, 4-101, 4-102, 4-103, 4-104, 4-128, 4-130 SIToFP 4-5, 4-33 sizeof 2-4 specific AltiVec operation 2-8 sprintf 3-12 sscanf 3-12 stack frame 1-2, 3-2, 3-5 SVR4 ABI 3-1, 3-2, 3-3, 3-9
0	
operation description format 4-7	T
operator new 3-10	type casting 2-5
	types 2-5
P	
parameter passing 3-9, 3-10	U
pixel 2-2, 2-3, 4-81, 4-128, 4-130	UIToUImod 4-6, 4-80
pointer arithmetic 2-4	Undefined 4-6, 4-50, 4-94, 4-109
pointer dereferencing 2-4	user-level cache operations
precedence rules 4-6	vec_dss 4-36
predicate 2-8, 4-133 printf 3-12	vec_dssall 4-37 vec_dst 4-38
pseudocode 4-4	vec_dstst 4-40
posture in the second of the s	vec_dststt 4-42
Q	vec_dstt 4-44
QNaN 4-5, 4-58, 4-66, 4-85	
Q1\a1\4-5, 4-56, 4-60, 4-65	V
R	va_arg 3-10
	Varargs 3-9
realloc 3-10	vec_abs 4-8
RecipSQRTEst 4-5, 4-89	vec_abss 4-10
register usage conventions 3-1 RndToFPINear 4-5, 4-88	vec_add 2-8, 2-9, 4-12
RndToFPITrunc 4-5, 4-127	vec_addc 4-15
RndToFPNearest 4-5, 4-56, 4-77	vec_adds 4-16 vec_addubm 2-8
ROTL 4-5, 4-86	vec_ald_eq 2-8, 4-134
Round to Nearest 4-88	vec_all_ge 4-137
Round toward +Infinity 4-23	vec_all_gt 2-9, 4-140
Round toward Zero 4-127	vec_all_in 4-143
Round towards –Infinity 4-47	vec_all_le 4-144
•	vec_all_lt 2-9, 4-147
S	vec_all_nan 2-9, 4-150
SAT bit 4-1, 4-2, 4-10, 4-16, 4-34, 4-35, 4-57, 4-70,	vec_all_ne 4-151
4-73, 4-82, 4-83, 4-122, 4-124, 4-125, 4-126	vec_all_nge 4-154 vec_all_ngt 4-155
Saturate 4-5, 4-10, 4-16, 4-34, 4-35, 4-57, 4-70, 4-73,	vec_all_nle 4-156
4-82, 4-83, 4-122, 4-124, 4-125, 4-126	700_un_me + 150

vec_all_nlt 4-157	vec_mradds 4-70
vec_all_numeric 4-158	vec_msum 4-71
vec_alloc 3-10	vec_msums 4-73
vec_and 4-18	vec_mtvscr 4-74
vec_andc 4-19	vec_mule 4-75
vec_any_eq 4-159	vec_mulo 4-76
vec_any_ge 4-162	vec_nmsub 4-77
vec_any_gt 4-165	vec_nor 4-78
vec_any_le 4-168	vec_or 4-79, 4-129, 4-131
vec_any_lt 4-171	vec_pack 4-80
vec_any_nan 4-174	vec_pack 4-80
vec_any_ne 4-175	vec_packs 4-82
	vec_packs 4-82 vec_packsu 4-83
vec_any_nge 4-178	
vec_any_ngt 4-179	vec_perm 2-3, 4-84
vec_any_nle 4-180	vec_re 4-85
vec_any_nlt 4-181	vec_realloc 3-10
vec_any_numeric 4-182	vec_rl 4-81, 4-86
vec_any_out 4-183	vec_round 4-88
vec_avg 4-21	vec_rsqrte 4-89
vec_calloc 3-10	vec_sel 4-90
vec_ceil 4-23	vec_sl 4-91, 4-129, 4-131
vec_cmpb 4-24	vec_sld 4-93
vec_cmpeq 4-25	vec_sll 4-94
vec_cmpge 4-27	vec_slo 4-96
vec_cmpgt 4-28	vec_splat 4-97
vec_cmple 4-30	vec_splat_s16 4-100
vec_cmplt 4-31	vec_splat_s32 4-101
vec_ctf 4-33	vec_splat_s8 4-99
vec_cts 4-34	vec_splat_u16 4-103
vec_ctu 4-35	vec_splat_u32 4-104
vec_data 2-2	vec_splat_u8 4-102
vec_dss 4-36	vec_sr 4-105, 4-129, 4-131
vec_dssall 4-37	vec_sra 4-107
vec_dst 4-38	vec_srl 4-109
vec_dstst 4-40	vec_sro 4-111
vec_dststt 4-42	vec_st 2-4, 4-112
vec_dstst 4-42 vec_dstt 4-44	vec_st 2-4, 4-112 vec_ste 4-114
vec_expte 4-46	vec_step 2-8
vec_floor 4-47	vec_stl 2-4, 4-116
vec_free 3-10	vec_sub 4-8, 4-118
vec_ld 2-4, 4-48	vec_subc 4-121
vec_lde 4-50	vec_subs 4-10, 4-122
vec_ldl 2-4, 4-51	vec_sum2s 4-125
vec_loge 4-53	vec_sum4s 4-124
vec_lvsl 2-3, 4-54	vec_sums 4-126
vec_lvsr 2-3, 4-55	vec_trunc 4-127
vec_madd 4-56	vec_unpackh 4-128, 4-129, 4-131
vec_madds 4-57	vec_unpackl 4-130
vec_malloc 3-10	vec_vaddubh 2-9
vec_max 4-8, 4-10, 4-58	vec_vaddubm 2-9
vec_mergeh 4-61	vec_vaddubs 2-9
vec_mergel 4-63	vec_vadduhm 2-9
vec_mfvscr 4-2, 4-65	vec_xor 4-132
vec_min 4-8, 4-10, 4-66	vector 2-2, 2-3
vec_mladd 4-69	vector bool char 2-1, 2-5
-	= -,

vector bool int 2-2, 2-5	vec_calloc 3-10
vector bool long 2-2	vec_free 3-10
vector bool long int 2-2	vec_malloc 3-10
vector bool short 2-1, 2-5	vec_mfvscr 4-65
vector bool short int 2-1	vec_mtvscr 4-74
vector cast 2-7	vec_realloc 3-10
vector data types 3-1	vec_step 2-8
vector float 2-2, 2-5, 2-7	vector cast 2-7
vector literal 2-7	vector literals 2-7
vector operations, arithmetic	vector operations, mixed arithmetic
vec_abs 4-8	vec_madd 4-56
vec_abss 4-10	vec_madds 4-57
vec_add 4-12	vec_mladd 4-69
vec_addc 4-15	vec_mradds 4-70
vec_adds 4-16	vec_msum 4-71
vec_avg 4-21	vec_msums 4-73
vec_max 4-58	vec_nmsub 4-77
vec_min 4-66	vec_sum2s 4-125
vec_mule 4-75	vec_sum4s 4-124
vec_mulo 4-76	vec_sums 4-126
vec_sub 4-118	vector operations, pack and unpack
vec_subc 4-121	vec_pack 4-80
vec_subs 4-122	vec_packpx 4-81
vector operations, compare	vec_packs 4-82
vec_cmpb 4-24	vec_packsu 4-83
vec_cmpeq 4-25	vec_unpackh 4-128
vec_cmpge 4-27	vec_unpackl 4-130
vec_cmpgt 4-28	vector operations, permute
vec_cmple 4-30	vec_perm 4-84
vec_cmplt 4-31	vector operations, rounding and conversion
vector operations, function estimate	vec_ceil 4-23
vec_expte 4-46	vec_ctf 4-33
vec_loge 4-53	vec_cts 4-34
vec_re 4-85	vec_ctu 4-35
vec_rsqrte 4-89	vec_floor 4-47
vector operations, load/store	vec_round 4-88
vec_ld 4-48	vec_trunc 4-127
vec_lde 4-50	vector operations, shift
vec_ldl 4-51	vec_sld 4-93
vec_st 4-112	vec_sll 4-94
vec_ste 4-114	vec_slo 4-96
vec_stl 4-116	vec_srl 4-109
vector operations, logical	vec_sro 4-111
vec_and 4-18	vector operations, shift and rotate
vec_andc 4-19	vec_rl 4-86
vec_nor 4-78	vec_sl 4-91
vec_or 4-79	vec_sr 4-105
vec_sel 4-90	vec_sra 4-107
vec_xor 4-132	vector operations, splat
vector operations, merge	vec_splat 4-97
vec_mergeh 4-61	vec_splat_32 4-101
vec_mergel 4-63	vec_splat_s16 4-100
vector operations, miscellaneous	vec_splat_s8 4-99
vec_alloc 3-10	vec_splat_u16 4-103
-	-1 -

vec_splat_u32 4-104
vec_splat_u8 4-102
vector operations, supporting alignment
vec_lvsl 4-54
vec_lvsr 4-55
vector pixel 2-2, 2-5
vector predicates
vec_all_eq 4-134
vec_all_ge 4-137
vec_all_gt 4-140
vec_all_in 4-143
vec_all_le 4-144
vec_all_lt 4-147
vec_all_nan 4-150
vec_all_ne 4-151
vec_all_nge 4-154
vec_all_ngt 4-155
vec_all_nle 4-156
vec_all_nlt 4-157
vec_all_numeric 4-158
vec_any_eq 4-159
vec_any_ge 4-162
vec_any_gt 4-165
vec_any_le 4-168
vec_any_lt 4-171
vec_any_nan 4-174
vec_any_ne 4-175 vec_any_nge 4-178
vec_any_ngt 4-179
vec_any_nle 4-180
vec_any_nlt 4-181
vec_any_numeric 4-182
vec_any_out 4-183
vector register 1-2
vector register saving and restoring functions 3-7
vector signed char 2-1, 2-5, 2-7
vector signed int 2-2, 2-5, 2-7
vector signed long 2-2
vector signed long int 2-2
vector signed short 2-1, 2-5, 2-7
vector signed short int 2-1
vector unsigned char 2-1, 2-5, 2-7
vector unsigned int 2-1, 2-5, 2-7
vector unsigned long 2-1
vector unsigned long int 2-1
vector unsigned short 2-1, 2-5, 2-7
vector unsigned short int 2-1
vfprintf 3-12
vprintf 3-12
VRSAVE 3-2, 3-4, 3-6, 3-11
VSCR 4-1, 4-65, 4-74
vsprintf 3-12

W

website xv, xviii, 1-1

X

xcoff stabstrings 3-12

High-Level Language Interface 2

Application Binary Interface 3

AltiVec Operations and Predicates 4

AltiVec Instruction Set/Operations/Predicates Cross-Reference

Glossary of Terms and Abbreviations GLO

Index IND

- 1 Overview
- 2 High-Level Language Interface
- 3 Application Binary Interface
- 4 AltiVec Operations and Predicates
 - AltiVec Instruction Set/Operations/Predicates Cross-Reference
- **GLO** Glossary of Terms and Abbreviations
- IND Index

Attention!

This book is a companion to the *PowerPC Microprocessor Family: The Programming Environments*, referred to as *The Programming Environments Manual*. Note that the companion *Programming Environments Manual* exists in two versions. See the Preface for a description of the following two versions:

- PowerPC Microprocessor Family: The Programming Environments, Rev 1 Order #: MPCFPE/AD
- PowerPC Microprocessor Family: The Programming Environments for 32-Bit Microprocessors, Rev 1 Order #: MPCFPE32B/AD

Call the Motorola LDC at 1-800-441-2447 or contact your local sales office to obtain copies.